

# Dr. MAHALINGAM COLLEGE OF ENGINEERING AND TECHNOLOGY

Affiliated to Anna University, Chennai; Approved by AICTE; Accredited by NAAC with Grade 'A++' Accredited by NBA - Tier1 (Mech, Auto, Civil, EEE, ECE, E&I and CSE)
Udumalai Road, Pollachi - 642 003 Tel: 04259-236030/40/50 Fax: 04259-236070 www.mcet.in

## **Curriculum and Syllabi**

## **B.E CIVIL ENGINEERING**

Semester I to VIII

**Regulations 2023** 

(2024 Batch onwards)

**Programme: Civil Engineering** 

**Curriculum and Syllabi: Semester I to VIII** 

Recommended by Board of Studies on 10.05.2025

Approved by Academic Council on 04.07.2025

Action	Responsibility	Signature of Authorized Signatory
Designed and Developed by	BoS Civil Engineering	
Compiled by	Office of the Controller of Examinations	
Approved by	Principal	

## Dr. Mahalingam College of Engineering and Technology Department of Civil Engineering

## Vision

To develop Competent Civil Engineers to meet the infrastructure challenges of India and the world.

## Mission

- To become one of the reputed departments offering Civil Engineering Program in the country.
- To produce excellent engineers to cope up with the changes through dynamic, innovative, and flexible curriculum.
- To provide a conducive environment for teaching & learning and to develop leaders with effective communication skills.
- To conduct quality research driven by industry & societal needs and provide affordable engineering solutions in an ethical way.

Programme: B.E. – Civil Engineering

**Programme Educational Objectives (PEOs)** 

## **B.E Civil Engineering graduates will:**

- PEO.1 Graduates who effectively demonstrate engineering knowledge, problem solving skill, design capabilities and entrepreneurial skills by providing practical solutions.
- PEO.2 Graduates who effectively demonstrate professionalism in multi-disciplinary engineering environment, leadership quality, teamwork and engage in life-long learning.
- PEO.3 Graduates who demonstrate an ethical commitment to the community and the profession through involvement with professional societies.
- PEO.4 Graduates who make contributions to knowledge and establish best engineering practice through research and development.

## **Programme outcomes (Pos)**

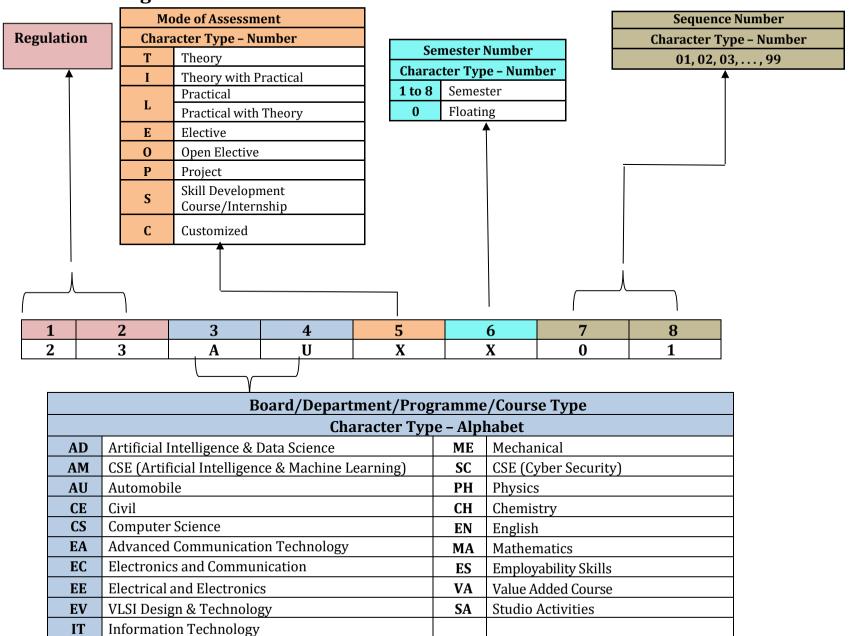
- **PO.1** Engineering Knowledge: Apply the knowledge of mathematics, science, engineering fundamentals, and an engineering specialization to the solution of complex engineering problems.
- **PO.2 Problem Analysis**: Identify, formulate, review research literature, and analyze complex engineering problems reaching substantiated conclusions using first principles of mathematics, natural sciences, and engineering sciences.
- **PO.3** Design/development of solutions: Design solutions for complex engineering problems and design system components or processes that meet the specified needs with appropriate consideration for the public health and safety, and the cultural, societal, and environmental considerations.
- **PO.4** Conduct investigations of complex problems: Use research-based knowledge and research methods including design of experiments, analysis and interpretation of data, and synthesis of the information to provide valid conclusions.
- **PO.5 Modern tool usage:** Create, select, and apply appropriate techniques, resources, and modern engineering and IT tools including prediction and modelling to complex engineering activities with an understanding of the limitations.

- **PO.6** The engineer and society: Apply reasoning informed by the contextual knowledge to assess societal, health, safety, legal, and cultural issues and the consequent responsibilities relevant to the professional engineering practice.
- **PO.7** Environment and sustainability: Understand the impact of the professional engineering solutions in societal and environmental contexts, and demonstrate the knowledge of, and need for sustainable development.
- **PO.8** Ethics: Apply ethical principles and commit to professional ethics and responsibilities and norms of the engineering practice.
- **PO.9** Individual and team work: Function effectively as an individual, and as a member or leader in diverse teams, and in multidisciplinary settings.
- **PO.10 Communication:** Communicate effectively on complex engineering activities with the engineering community and with society at large, such as, being able to comprehend and write effective reports and design documentation, make effective presentations, and give and receive clear instructions.
- **PO.11 Project management and finance:** Demonstrate knowledge and understanding of the engineering and management principles and apply these to one's own work, as a member and leader in a team, to manage projects and in multidisciplinary environments.
- **PO.12 Life-long learning**: Recognize the need for, and have the preparation and ability to engage in independent and life-long learning in the broadest context of technological change.

## PROGRAMME SPECIFIC OUTCOMES (PSOs)

- **PSO.1 Problem Analysis:** Able to arrive solutions to real time problems related to various domains of civil engineering through problem solving skills.
- **PSO2.** Design and Management: Able to design systems, components and processes considering safety, quality and cost consideration and able to prepare project documents, engineering drawings and construction schedules.

## Dr. Mahalingam College of Technology, Pollachi 2023 Regulations - Course Code Generation Procedure for UG Courses







## Dr. MAHALINGAM COLLEGE OF ENGINEERING AND TECHNOLOGY



Udumalai Road, Pollachi, Coimbatore District - 642003

Established in 1998 • Approved by AICTE • Affiliated to Anna University

Cycle 3 (2023-2030) The Highest Grade

(A DIVISION OF NIA EDUCATIONAL INSTITUTIONS)

## Programme: B.E. - CIVIL ENGINEERING 2023 Regulations

## Curriculum for semester I to VIII (For 2024 Batch onwards)

Course Type	Course Code	Course Title	Duration	Credits	Marks
VAC	23VAL101	Induction Program	3 Weeks	-	100

## SEMESTER I

Course	CourseCode	Course Title	Н	ours/V	Veek	Credits	Marka	Common to
Type		Course Title	L	Т	Р	Credits	Wai KS	Programmes
AEC	23ENI101	Communication Skills I	2	0	2	3	100	All
Minor	23MAI101	Linear Algebra and Calculus	3	0	2	4	100	-
Minor	23PHT101	Physics for Civil Engineering	3	0	0	3	100	-
Major	23CET102	Building Materials and Practices	3	0	0	3	100	-
Minor	23PHL101	Physics for Civil Engineering Laboratory	0	0	3	1.5	100	-
Minor	23CEL101	Engineering Drawing for Civil Engineering	1	0	3	2.5	100	-
VAC	23VAL102	Wellness for Students	0	0	2	1	100	All
VAC	23VAT101	தமிழர்மரபு / Heritage of Tamils	1	0	0	1	100	All
AEC	23SAL101	Studio Activities	0	0	2	-	-	All
		Total	13	0	14	19	800	

## **SEMESTER II**

Course	Course Code	Course Title	Н	ours/V	Veek	Cradita	Marka	Common to
Type		Course Title	L	T	Р	Credits	Marks	Programmes
AEC	23ENI201/ 23FLT201/ 23FLT202	Communication Skills II/ Foreign Language - Japanese/ Foreign Language - German	2	0	2	3	100	All
Minor	23MAI201	Ordinary Differential Equations and Complex Variables	3	0	2	4	100	-
Minor	23CHI201	Chemistry for Civil Engineering	3	0	2	4	100	-
Minor	23CET201	Engineering Mechanics	3	0	0	3	100	-
Multi- disciplinary	23ADT001	C Programming	3	0	0	3	100	CE, EA, EC,EV
Multi- disciplinary	23ADL001	C Programming Laboratory	0	0	3	1.5	100	CE, EA, EC,EV
SEC	23MEL202	Engineering Practices Laboratory	0	0	3	1.5	100	AU, CE, ME
SEC	23ESL201	Professional Skills 1: Aptitude	0	0	2	1	100	All
VAC	23VAT201	தமிழரும்தொழில்நுட்பமும் / Tamils and Technology	1	0	0	1	100	All
Multi- disciplinary	23CHT202	Environmental Sciences	1	0	0	-	100	All
AEC	23SAL201	Studio Activities	0	0	2		-	All
		Total	16	0	16	22	1000	

## **SEMESTER III**

Course	Course Code	Course Title	H	lours	Week	Credits	Marks	Common to
Type		Course Title	L	Т	Р	Credits	IVIAI KS	Programmes
Minor	23MAT301	Transforms and Partial Differential Equations	3	1	0	4	100	-
Minor	23CET301	Strength of Materials	3	0	0	3	100	-
Major	23CET302	Surveying	3	0	0	3	100	-
Major	23CET304	Concrete Technology	3	0	0	3	100	-
Major	23CEL301	Surveying Practice Laboratory	0	0	3	1.5	100	-
Major	23CEL302	Materials Testing laboratory	0	0	3	1.5	100	-
Major	23CEL303	Computer Aided Building Drawing Laboratory	0	0	3	1.5	100	-
SEC	23ESL301	Professional Skills 2: Problem Solving Skills & Logical Thinking 2	0	0	2	1	100	All
VAC	23VAT301	Universal Human Values 2: Understanding Harmony	2	1	0	3	100	All
AEC	23SAL301	Studio Activities	0	0	2	-	-	All
		Total	14	2	13	21.5	900	

## **SEMESTER IV**

Course	Course Code	Course Title	Но	urs/W	/eek	Credits	Marks	Common to
Type		Course Title	L	Т	Р	Credits	IVIAI NS	Programmes
Major	23CET401	Structural Analysis I	3	0	0	3	100	-
Major	23CET402	Highway Engineering	3	0	0	3	100	-
Major	23CET403	Water Supply Engineering	3	0	0	3	100	-
Major	23CET404	Remote Sensing and GIS	3	0	0	3	100	-
Major	23CET405	Fluid Mechanics & Hydraulics Engineering	3	1	0	4	100	-
Major	23CEL401	Concrete and Highway Engineering Laboratory	0	0	3	1.5	100	-
Major	23CEL402	Fluid Mechanics & Hydraulics Engineering Laboratory	0	0	3	1.5	100	-
SEC	23ESL401	Professional Skills 3: Professional Development and Etiquette	0	0	2	1	100	All
AEC	23SAL401	Studio Activities	0	0	2	-	-	All
AEC	23CEC011	Survey Camp	1 \	Veek		1	100	-
	•	Total	15	1	10	21	900	

	Course Code	Course Title	Duration	Credits	Marks	
SEC	23XXXXXX	Internship - 1/Community Internship/Skill Development	2 Weeks	1	100	

## **SEMESTER V**

Course	Course Code	Course Title	Но	urs/W	/eek	Credits	Marks	Common to
Type		Course Title	L	Т	Р	Credits	Walks	Programmes
Major	23CET501	Structural Analysis II	3	0	0	3	100	-
Major	23CET502	Geotechnical Engineering I	3	0	0	3	100	-
Major	23CET503	Design of Reinforced Concrete Elements	3	0	0	3	100	-
Major	23CET504	Waste Water Engineering	3	0	0	3	100	
Major	23CEXXXX	Professional Elective - I	3	0	0	3	100	-
Major	23CEXXXX	Professional Elective - II	3	0	0	3	100	-
SEC	23ESL501	Professional Skills 4: Communication Skills and Interview Essentials	0	0	2	1	100	All
Major	23CEL501	Computer Aided Design and Drafting Laboratory - I	0	0	3	1.5	100	-
Major	23CEL502	Environmental Engineering Laboratory	0	0	3	1.5	100	-
AEC	23SAL501	Studio Activities	0	0	2	-	-	All
		Total	18	0	10	22	900	

## **SEMESTER VI**

Course	Course	Course Title	Hou	rs/We	ek	Credits	Marks	Common to
Type	Code	Course Title	L	Т	Р	Credits	IVIAINS	Programmes
Major	23CET601	Design of Steel Structures	3	0	0	3	100	-
Major	23CET602	Geotechnical Engineering II	3	0	0	3	100	-
Major	23CEEXXX	Professional Elective - III	3	0	0	3	100	-
Major	23CEEXXX	Professional Elective - IV	3	0	0	3	100	-
Major	23XXXXXX	Open Elective - I	3	0	0	3	100	-
Major	23CEL601	Computer Aided Design and Drafting Laboratory - II	0	0	3	1.5	100	-
Major	23CEL602	Geotechnical Engineering Laboratory	0	0	3	1.5	100	-
SEC	23ESL601	Professional Skills 5: Ace & Elevate: Aptitude and Soft Skills	0	0	2	1	100	All
Major	23CEP601	Innovative and Creative Project	0	0	6	3	100	-
AEC	23SAL601	Studio Activities	0	0	2	-	-	All
		Total	15	0	16	22	900	

Course Type	Course Code	Course Title	Duration	Credits	Marks
SEC	23XXXXXX	Internship - II/Research Internship/Skill Development	2 Weeks - 4 Weeks	1	100

## **SEMESTER VII**

Type of	Course	Course Title	Но	urs/V	/eek	Credits	Marks	Common to
Course	Code	Course Title	L	Т	Р	Credits	Walks	Programmes
Major	23CET701	Construction Project Management	3	0	0	3	100	-
Major	23CET702	Prefabricated Structures	3	0	0	3	100	-
Major	23CEEXXX	Professional Elective - V	3	0	0	3	100	-
Major	23CEEXXX	Professional Elective - VI	3	0	0	3	100	-
Minor	23XXXXXX	Open Elective - II	3	0	0	3	100	-
Major	23CEI701	Quantity Surveying and Estimation	2	0	2	3	100	-
Major	23CEL702	Project Management Laboratory	0	0	3	1.5	100	-
Major	23CEP701	Project Phase - I	0	0	8	4	100	-
		Total	17	0	13	23.5	800	

## **SEMESTER VIII**

Type of	Course	Course Title	Но	urs/V	Veek	Credits	Marks	Common to
Course	Code	Course Title	L	Т	Р	Cieuits	Walks	Programmes
Major	23CEP801	Project Phase - II	0	0	12	6	200	-
SEC	23XXXXXX	Internship - 3/Skill Development	8	3 Wee	ks	4	100	-
		Total	0	0	12	10	300	

**Total Credits: 163** 

## **VERTICAL I - STRUCTURAL ENGINEERING ELECTIVES**

Type of			Но	urs/W	eek	Credits	Marks			
Course	Code	Course little	L	Т	Р	Credits	IVIAI KS			
Major	23CEE001	Advanced Concrete Structures	3	0	0	3	100			
Major	23CEE002	Maintenance and Rehabilitation of Structures	3 (		3 0 0	3 0	3 0	0	3	100
Major	23CEE004	Prestressed Concrete Structures	3	0	0	3	100			
Major	23CEE005	Seismic Design of Structures	3	0	0	3	100			
Major	23CEE006	Experimental Techniques	3	0	0	3	100			
Major	23CEE041	Introduction to AI and ML in Civil Engineering	3	0	0	3	100			
Major	23CEE042	Digital Construction and Technologies	3	0	0	3	100			

## **VERTICAL II - ENVIRONMENTAL ENGINEERING ELECTIVES**

Type of	Course	Course Title	Но	urs/W	eek	Credits	Marks
Course	Code	Course Title	L	Т	Р	Credits	IVIAI NS
Major	23CEE007	Air Pollution Management	3	0	0	3	100
Major	23CEE008	Industrial Waste Management	3	0	0	3	100
Major	23CEE009	Municipal Solid Waste Management	3	0	0	3	100
Major	23CEE010	Environmental Impact and Risk Assessment	3	0	0	3	100
Major	23CEE011	Climatic Change and Adaption	3	0	0	3	100
Major	23CEE012	Disaster Mitigation and Management	3	0	0	3	100
Major	23CEE013	Sustainable Engineering and Technology	3	0	0	3	100

## **VERTICAL III - GEOTECHNICAL ENGINEERING ELECTIVES**

Type of	Course	Course Title	Но	urs/W	eek	Credits	Marks
Course	Code	Course Title	L	Т	Р	Credits	IVIAI NS
Major	23CEE014	Ground Improvement Techniques	3	0	0	3	100
Major	23CEE015	Subsurface Investigation and Instrumentation	3	0	0	3	100
Major	23CEE016	Engineering behavior of Soil	3	0	0	3	100
Major	23CEE017	Shallow Foundation	3	0	0	3	100
Major	23CEE018	Deep Foundation	3	0	0	3	100
Major	23CEE019	Soil Dynamics and Machine Foundation		0	0	3	100
Major	23CEE020	Reinforced Soil Structure	3	0	0	3	100

## **VERTICAL IV - WATER RESOURCE ENGINEERING ELECTIVES**

Type of	Course	Course Title	Но	urs/W	eek	Credits	Marks
Course	Code	Course Title	L	Т	Р	Credits	IVIAI NS
Major	23CEE021	Hydrology	3	0	0	3	100
Major	23CEE022	Groundwater Engineering	3	0	0	3	100
Major	23CEE023	Irrigation Management	3	0	0	3	100
Major	23CEE024	Irrigation Water Quality	3	0	0	3	100
Major	23CEE025	Watershed Conservation and Management	3	0	0	3	100
Major	23CEE026	Remote Sensing and GIS applications in Water Resources	3	0	0	3	100

## **VERTICAL V - CONSTRUCTION ENGINEERING AND MANAGEMENT ELECTIVES**

Type of	CAUTS LITTE		Но	urs/W	eek	Credits	Marks
Course	Code	Course Title	L	Т	Р	Credits	Wai KS
Major	23CEE027	Advanced Construction Techniques	3	0	0	3	100
Major	23CEE028	Building Services	3	0	0	3	100
Major	23CEE029	Quality Control and Assurance	3	0	0	3	100
Major	23CEE030	Safety in Construction	3	0	0	3	100
Major	23CEE031	Construction Personnel Management	3	0	0	3	100
Major	23CEE032	Alternative Building Materials	3	0	0	3	100
Major	23CEE033	Economics and financial Management in Construction	3	0	0	3	100

## **VERTICAL VI - TRANSPORTATION AND URBAN PLANNING ELECTIVES**

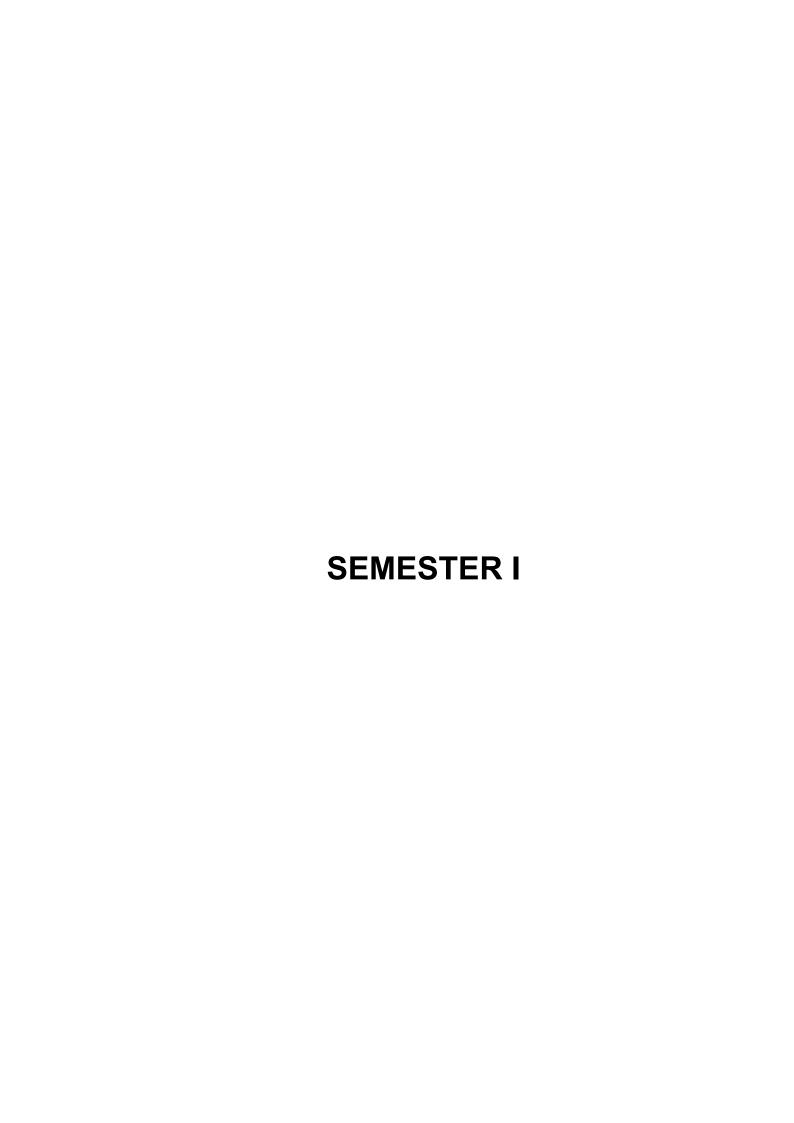
Type of	Course	Course Title	Но	urs/W	eek	Credits	Marks
Course	Code	Course Title	L	Т	Р	Credits	IVIAI NS
Major	23CEE034	Railways, Airport and Harbour Engineering	3	0	0	3	100
Major	23CEE035	Architecture and Town Planning	3	0	0	3	100
Major	23CEE036	Pavement Engineering	3	0	0	3	100
Major	23CEE037	Traffic Engineering and Management	3	0	0	3	100
Major	23CEE038	Housing Planning and Management	3	0	0	3	100
Major	23CEE039	Intelligent Transport Systems	3	0	0	3	100
Major	23CEE040	Urban Planning and Development	3	0	0	3	100

## **OPEN ELECTIVES**

Course	Course Title	Но	urs/W	eek	Credits	Marks
Code	Course Title	L	Т	Р	Credits	IVIAI KS
23CEO001	Environmental Impact Assessment	3	0	0	3	100
23CEO002	Geographical Information System	3	0	0	3	100
23CEO003	Safety Engineering	3	0	0	3	100

## **DIVERSIFIED ELECTIVES**

Course	Course Title	Но	urs/W	eek	Credits	Marks	
Code	Course Title	L	Т	Р	Credits	wai K5	
23MEE007	Mechanical Engineering Design and Automation	2	0	2	3	100	
23MEE008	PLM for Engineers	2	0	2	3	100	
23ITE047	Intellectual Property Rights	3	0	0	3	100	
23AUE050	Entrepreneurship Development	3	0	0	3	100	
23SCE050	Cyber Security	3	0	0	3	100	
23AUE051	Design Thinking and Innovation	3	0	0	3	100	



Course Code:23VAL	.101	Course Title: INDUCTION PROGRAM (Common to all B.E/B.Tech Programmes)			
Course Category: V	AC	Course Level: Introductory			
Duration: 3 weeks	Mandatory Non- Credit Course	Max Marks:100			

## **Course Objectives**

The course is intended to:

- 1. Explain various sources available to meet the needs of self, such as personal items and learning resources
- 2. Explain various career opportunities, opportunity for growth of self and avenues available in the campus
- 3. Explain the opportunity available for professional development
- 4. Build universal human values and bonding amongst all the inmates of the campus and the society.

## **List of Activities:**

- History of Institution and Management: Overview on NIA Educational Institutions — Growth of MCET – Examination Process –OBE Practices –Code of Conduct – Centre of Excellence.
- 2. Lectures, interaction sessions and Motivational Talks by Eminent people, Alumni, Employer and Industry Experts.
- 3. Familiarization of Department / Branch: HoD's & Senior Interaction- Department Association.
- 4. Universal Human Value Modules: Aspirations and concerns, Self-Management, Relations Social and Natural Environment.
- 5. Orientation on Professional Skills Courses.
- 6. Proficiency Modules: Mathematics, English, Physics and Chemistry.
- 7. Introduction to various Chapters, Cells, Clubs and its events.
- 8. Creative Arts: Painting, Music and Dance.
- 9. Physical Activity: Games, Sports and Yoga.
- 10. Group Visits: Visit to local area and Campus Tour.

Course Outcomes	Cognitive
At the end of this course, students will be able to:	Level
CO1 : Explain various sources available to meet the needs of self, such as personal items and learning resources through visit to local areas and campus	Understand
CO2: Explain various career opportunities and avenues available in the campus through orientation sessions	Understand
CO3: Explain the opportunity available for professional development through professional skills, curricular, co-curricular and extracurricular activities	Understand
CO4: Build universal human values and bonding amongst all the inmates of the campus and society for having a better life	Apply

## **Course Articulation Matrix**

СО	PO1	PO2	PO3	PO4	PO5	PO6	P07	PO8	PO9	PO1	PO1	PO1	PSO1	PSO2
CO1	1	-	-	-	-	-	-	2	1	2	-	-	-	ı
CO2	1	-	-	-	-	-	-	2	1	2	-	-	-	-
CO3	1	-	-	-	-	-	-	2	1	2	-	-	-	-
CO4	2	-	-	-	-	-	-	2	1	2	-	-	-	•

High: 3, Medium: 2, Low: 1

## Text Book(s):

T1. Reading material, Workbook prepared by PS team of the college

## Reference Book(s):

- R1. Sean Covey, "Seven habits of highly effective teenagers", Simon & Schuster Uk, 2004.
- R2. Vethathiri Maharishi Institute for Spiritual and Intuitional Education, aliyar, "value educat harmonious life (Manavalakalai Yoga)", Vethathri Publications, Erode, 2010.
- R3. Dr. R.Nagarathna, Dr.H.R. Nagendra, "Integrated approach of yoga therapy for positive Swami Vivekananada Yoga Prakashana Bangalore, 2008 Ed.

## Web References:

- 1. https://youtube.com/playlist?list=PLYwzG2fd7hzc4HerTNkc3pS\_IvcCfKznV.
- 2. https://www.youtube.com/watch?v=P4vjfEVk&list=PLWDeKF97v9SO0frdgmpaghDMjkom1.
- 3. https://fdp-si.aicte-india.org/download/AboutSIP/About%20SIP.pdf.

Course Code: 23ENI101 Course Title: COMMUNICATION SKILLS I (Common to all B.E/B.Tech Programmes)						
Course Category: AEC		Course Level: Introductory				
L:T:P(Hours/Week)	Credits: 3	Total Contact Hours:60	Max Marks:100			
2:0:2	Ciedits. 3	Total Contact Hours.00	IVIAN IVIAI NS. 100			

## **Course Objectives**

The course is intended to impart formal and informal language effectively and accurately in various real-life contexts on par with B1 level of CEFR Scale.

Module I 20 Hours

**Grammar:** Synonyms & Antonyms -Tense forms - Modals - Passives - Reported Speech - Comparatives and Descriptive adjectives.

**Listening:** Listening for gist and specific information - Listening to past events, experiences and job preferences - Listening to descriptions of monuments - Listening for excuses - Listening to description: transportation systems and public places.

**Speaking:** Introducing oneself - Exchanging personal information — Effective Conversations: Role Play Situations (Describing personality traits - Describing landmarks, monuments and festivals - Making polite requests and excuses - Discussing facts - Asking for and giving information — Expressing wishes - Talking about lifestyle changes - Talking about transportation and its problems - Describing positive and negative features of things and places - Making comparisons)

**Reading:** Skimming and Scanning - Reading Comprehension - Reading and comprehending online posts and emails — Case Studies

**Writing:** Letter writing (Permission letters - Online cover letter for job applications) - Instructions - Recommendations - Write a blog (General) - Report Writing (Industrial Visit Report and Event Reports) - formal and informal emails.

Module II 20 Hours

**Grammar:** Sequence adverbs - Phrasal verbs - Relative clauses – Imperatives - Infinitives - Conditionals.

**Listening:** Listening to review of food items - Listening to results of surveys- Listening to motivational talks & podcasts

**Speaking:** Expressing likes and dislikes - Describing a favourite snack - Giving advices and suggestions - Speculating about past and future Events — Group Discussion

**Reading:** Reading different expository texts - Reading to factual texts - Print and online media- Reading Comprehension

**Writing:** Process Descriptions – Email Writing (Requesting for information) - Reviewing Movie – Social media feeds/posts (Any Social Media)

## **List of Experiments:**

20 Hours

- 1. Mini Presentation and Picture Prompt Discussion
- Debate Tournament
- 3. Listening, Mind Mapping & Summarization
- 4. Listening to Stories and Providing the Innovative Climax
- 5. Reading Comprehension
- 6. Writing Interpretation of Visuals.

Course Outcomes	Cognitive
At the end of this course, students will be able to:	Level
CO 1: Utilize the basic English grammar and vocabulary to acquire professional communication skills.	Apply
CO 2 : Develop listening and speaking skills through classroom activities based on listening comprehension, recapitulation, interpretation and debate on the same	
CO 3 : Read and write social media posts and comments	Apply
CO 4 : Perform as a member of a team and engage in individual presentation	Apply

## **Course Articulation Matrix**

CO	PO1	PO2	PO3	PO4	PO5	PO6	PO7	PO8	PO9	PO10	PO11	PO12	PSO1	PSO2
CO1	-	-	-	-	-	-	-	-	-	3	-	-	-	-
CO2	-	-	-	-	-	-	-	-	-	3	-	-	-	-
CO3	-	-	-	-	-	-	-	-	-	3	-	-	-	-
CO4	-	-	-	-	-	-	-	-	2	3	-	-	-	-

High-3; Medium-2; Low-1

#### Textbooks:

- T1. Jack C. Richards, Jonathan Hull, and Susan Proctor, "Interchange Student's book 2", 5<sup>th</sup> Edition, Cambridge University Press, South Asia Edition, 2022.
- T2. Jack C. Richards, Jonathan Hull, and Susan Proctor, "Interchange Student's Book 1", 5<sup>th</sup> Edition, Cambridge University Press, South Asia Edition, 2022.

## Reference Book(s):

R1. David Bohlke, Jack C. Richards, "Four Corners", 2<sup>nd</sup> Edition, Cambridge University Press,2018.

R2. Adrian Doff, Craig Thaine, Herbert Puchta, Jeff Stranks, Peter Lewis-Jones, Graham Burton, Empower B1 – Student's Book, Cambridge University Press, 2020.
R3. Raymond Murphy, "Intermediate English Grammar" 30<sup>th</sup> Edition, Cambridge University Press, 2022.

## Web References:

- 1. https://speakandimprove.com/
- 2. <a href="https://writeandimprove.com/">https://writeandimprove.com/</a>
- 3. https://www.cambridgeenglish.org/exams-and-tests/linguaskill/.

Course Code: 23MA	N1101	Cou	rse Title: LINEAR ALGEBRA AND CALCULUS				
Course Category: M	inor		Course Level: Introductory				
L:T:P(Hours/Week) 3:0:2	Credits: 4		Total Contact Hours:75	Max Marks:100			

## **Course Objectives:**

The course is intended to impart knowledge to formulate and solve matrix based operations, sequences, series and gain proficiency in calculus computations through mathematical software tools.

Module I 23 Hours

## **Matrices**

Eigen values and Eigen vectors-symmetric, skew symmetric and orthogonal matrices-Diagonalization of matrix through orthogonal transformation- Cayley-Hamilton theorem (without proof) - Reduction of quadratic forms to canonical form-rank, index, signature and nature of quadratic forms.

## **Sequences and Series**

Sequences-definitions and examples- Series-Tests for convergence-comparison test, integral test, Alembert's ratio test- Alternating series –Leibnitz's test.

## **Differential Calculus I**

Curvature-Cartesian and Polar coordinates- radius of curvature-center of curvature-

Module II 22Hours

#### **Differential Calculus II**

Circle of curvature.-Evolute and Involute of standard curves.

## **Multivariable Differentiation**

Partial derivatives - Total derivatives - Differentiation of implicit functions - Taylor's series and Maclaurin's series - Jacobian - Maxima, Minima and saddle points - Method of Lagrange's multipliers.

## **Multiple Integral**

Multiple Integration: Double integrals - Change of order of integration in double integrals - Change of variables (Cartesian to polar) - Triple integrals - Applications: Finding areas and volumes.

List of Experiments: 30 Hours

- 1. Introduction to MATLAB.
- 2. Rank of matrix and solution of system of linear algebraic equations.
- 3. Characteristic equation of a matrix and Verification of Cayley Hamilton theorem.
- 4. Finding Eigen values and Eigen vectors of a matrix.
- 5. Curve fitting and Interpolation.
- 6. Determining maxima and minima of a function of two variables.

Course Outcomes							
At the end of this course, students will be able to:	Level						
<b>CO1:</b> Use orthogonal transformation to transform quadratic for to canonical form.	Apply						
CO2: Apply different testing methods to check the nature of infinite series.	Apply						
CO3: Calculate the Evolute and envelope of curves.	Apply						
CO4: Apply partial derivatives to find extreme values of multivariate functions.	Apply						
CO5: Determine the area between plane curves and volume of solids using multiple integrals.	Apply						
CO6: Demonstrate the understanding of linear algebra and calculus concepts through modern tool.	Apply						

## **Course Articulation Matrix**

СО	PO1	PO2	PO3	PO4	PO5	PO6	PO7	PO8	PO9	PO10	PO11	PO12	PSO1	PSO2
CO1	3	2	-	-	-	-	-	-	-	-	1	-	-	-
CO2	3	2	-	-	-	-	-	-	-	-	-	-	-	-
CO3	3	2	-	-	-	-	-	-	-	-	-	-	-	-
CO4	3	2	-	-	-	-	-	-	-	-	-	-	-	-
CO5	3	2	-	-	-	-	-	-	-	-	-	-	-	-
CO6	-	-	-	-	3	-	-	-	-	-	-	-	-	-

High-3; Medium-2;Low-1

## Text Book(s):

T1. Erwin Kreyszig, Advanced Engineering Mathematics, 10<sup>th</sup> edition, John Wiley & sons, 2010. T2.T.Veerarajan., Engineering Mathematics for first year, 3<sup>rd</sup> edition, Tata McGraw-Hill, 2019. New Delhi, 2008.

## Reference Book(s):

- R1.G.B.Thomas and R.L Finney, Calculus and Analytic Geometry, 9<sup>th</sup> edition, Pearson, Reprint, 2002.
- R2.B.S.Grewal, Higher Engineering Mathematics, Khanna Publishers, 36th Edition, 2010.
- R3. P. Sivaramakrishna Das , C. Vijayakumari , "Engineering Mathematics "2017, PearsonIndia.

## Web References:

- 1.https://nptel.ac.in/courses/111107112
- 2.https://nptel.ac.in/courses/111104031

Course Code: 23PH	Γ101	Course Title: PHYSICS FOR CIVIL ENGINEERING			
Course Category: M	inor	Course Level: Introductory			
L:T:P(Hours/Week) 3: 0: 0	Credits: 3	Total Contact Hours: 45	Max Marks: 100		

## **Course Objectives:**

The course is intended to impart knowledge of the basic properties of Matter, Acoustics, Nano concepts and NDT.

Module I 22 Hours

**Elasticity:** Introduction – Concept of Load, Stress and Strain – Hooke's law – Stress-Strain Diagram – Elastic and Plastic Materials – Factors affecting Elastic Properties – Three Moduli of Elasticity – Relation between Young's, Rigidity and Bulk moduli (Qualitative – No derivation) – Bending Moment of a Beam – Determination of Young's modulus using a Cantilever – I-Shaped Girders – Twisting Couple of a wire – Determination of Rigidity Modulus of a thin wire using Torsional Pendulum.

**Viscosity:** Coefficient of Viscosity – Experimental determination of coefficient of viscosity: Poiseuille's method and Stoke's method.

**Thermal Physics:** Introduction – Modes of Heat Transfer – Thermal Conductivity – Newton's law of cooling – Specific Heat Capacity determination – Advantages and disadvantages of Newton's law of cooling method – Verification of Newton's law of cooling – Lee's disc method for the determination of thermal conductivity of a bad conductor – Conduction of Heat through a compound media: Bodies in both series and Parallel.

**Nanotechnology:** Introduction — Importance of Nanotechnology — Nanomaterials — Nanoparticles — Synthesis of Nanoparticles: High-energy ball milling (top-down approach) — Solgel process (bottom-up approach) — Application of Nanomaterials.

Module II 23 Hours

**Nanomaterials:** Carbon Nanomaterials – Fullerenes: Properties, synthesis and Applications – Carbon Nanotubes – Types – Synthesis of Carbon Nanotubes: Arc-Evaporation method – Properties of Carbon Nanotubes – Application of Carbon Nanotubes.

**Architectural Acoustics:** Introduction – Classification of Sound – Characteristics of musical sound (Intensity, Frequency and Quality) – Weber – Fechner law – Sound Intensity level – Decibel – Human Audiogram – Phon – Sound reflection – Reverberation Time – Sound Absorption – Sabine's formula for reverberation time (Growth and Decay of Sound Energy in a hall) – Absorption coefficient and its determination – Factors affecting acoustics of a building and their remedies – Acoustic design of a hall.

Non-Destructive Testing (NDT): Introduction – Advantages of NDT over conventional testing techniques – Methods of NDT. Liquid Penetrant Testing (LPT): Steps of LPT – Materials used in LPT – Advantages and Limitations of LPT. Ultrasonic Inspection: Pulse Echo method and through transmission method. Data presentation: A-Scan, B-Scan and C-Scan displays. Sensors: Sensors for Structural Health Monitoring – Accelerometer – Vibrating wire sensors – Strain Gauges – Inclinometer – Acoustic emission sensor – Temperature sensors.

Course Outcomes	Cognitive
At the end of this course, students will be able to:	Level
CO1: Apply the basic concepts of elasticity, heat and nanotechnology to solve the different physical parameters.	Apply
CO2: Perform as a member of team in analysing the concepts of elasticity, heat and nanotechnology involved in real-life applications related to civil engineering and make a presentation.	Apply
CO3: Interpret the concepts of nanomaterials, acoustics and non-destructive techniques and apply it for different engineering applications.	Apply
CO4: Perform as a member of team in articulating the modern technologies behind nanotechnology, architectural acoustics and testing of materials.	Apply

## **Course Articulation Matrix**

СО	PO1	PO2	PO3	PO4	PO5	PO6	PO7	PO8	PO9	PO10	PO11	PO12	PSO1	PSO2
CO1	3	-	-	-	-	-	-	-	-	-	-	-	-	-
CO2	3	-	-	-	-	-	-	-	1	3	-	-	-	-
CO3	3	-	-	-	-	-	-	-	-	-	-	-	-	-
CO4	3	-	-	-	-	-	-	-	1	3	-	-	-	-

High-3; Medium-2; Low-1

## Text Book(s):

- T1. M.N.Avadhanulu, P.G.Kshirsagar, "A Textbook of Engineering Physics", S.Chand & Co. New Delhi, Revised 8<sup>th</sup> Edition, 2014.
- T2. A. Marikani, "Engineering Physics", PHI Learning Private Limited, New Delhi, 2<sup>nd</sup> Edition, 2014.

## Reference Book(s):

- R1. J. Walker, D.Halliday, R.Resnick,"Principles of Physics", Wiley Student Edition, New Delhi, 10<sup>th</sup> Edition, 2015.
- R2. D.S.Mathur, "Properties of Matter", S. Chand & Co., New Delhi, 4<sup>th</sup> Edition, 2012.
- R3. Balasubramaniam "Callister's Material Science and Engineering", John Wiley and Sons Inc., 2<sup>nd</sup> Edition, 2015.

## Web References:

- 1. https://www.fprimec.com/sensors-for-structural-health-monitoring/
- 2. http://www.physicsclassroom.com/
- 3. http://nptel.ac.in/course.php?disciplineld=115

Course Code: 23CET102	2 Course Title	: BUILDING MATERIALS AND PRACTICES				
Course Category: Major	•	Course Level: Introductory				
L :T :P (Hours/Week) 3 : 0 :0	Credits: 3	Total Contact Hours: 45	Max Marks:100			

## **Course Objectives:**

The course is intended to impart knowledge on various building materials and their applications used in construction and to identify the scope for sustainable development.

Module I 23 Hours

#### **BASIC CONSTRUCTION MATERIALS**

Stones: Criteria for selection – Tests on Stones. Bricks: Classification – Manufacturing of Clay Bricks – Tests – Special Bricks. Cement Concrete Blocks – Compressed and Stabilized Earth Blocks. Lime: Types – Properties and Uses. Cement: Classification – Manufacturing Process – Properties and Uses. Aggregates: Classification – Properties. Mortar and Concrete: Classification – Preparation – Selection criteria

## **METALS, TIMBER AND OTHER MATERIALS**

Steel: Types – Manufacturing process – Tests – Structural steel – Rebar – Alloy steels. Aluminium – Properties and Uses. Timber: Types – Characteristics – Seasoning – Defects. Glass: Characteristics – Selection criteria. PVC – UPVC – Properties and uses – Ceramics – Composite materials – Refractories – Geo-synthetics

#### **SUSTAINABLE MATERIALS**

Alternate Materials – Fly Ash – Industrial waste materials – Construction Debris – properties and applications – Construction products using waste materials

Module II 22 Hours

## **SUB STRUCTURE CONSTRUCTION PRACTICES**

Components of Buildings – Sequence of activities – Details and Specifications – Site Clearance – Marking – Earthwork – Excavation – Dewatering – Back filling – Anti-termite treatment – Damp proofing – Sand filling – Shallow and Deep Foundations – Plinth beam **SUPER STRUCTURE CONSTRUCTION PRACTICES** 

Types of Masonry – Types of Formwork – Scaffolding – Shoring – Underpinning - Roofs and roof covering – Types of flooring – Construction Joints – Staircase: Types and Constructions – Lintel – Column – Plastering – Plastering methods – Pointing – Types – Painting: Preparation and Process – Defects. Fire Protection – Thermal Insulation – Water Proofing.

Cours	Cognitive Level					
At the	end of this course, students will be able to:	Levei				
CO.1	Justify the sustainability impacts of alternative materials compared to conventional materials in construction	Apply				
CO.2	Apply					
l	for sub structure and super structure construction CO.3 Prepare a report based on the knowledge of various construction materials and sustainable practices					

## **Course Articulation Matrix**

СО	PO1	PO2	PO3	PO4	PO5	PO6	PO7	PO8	PO9	PO10	PO11	PO12	PSO1	PSO2
CO1	3	1	-	-	-	-	-	-	-	-	-	-	3	-
CO2	3	-	-	-	-	-	-	-	-	-	-	-	3	-
CO3	3	-	-	-	-	-	2	-	3	2	-	-	3	-

High-3; Medium-2;Low-1

## **Text Books:**

- T1. Bindra and Arora, "Building Materials and Construction", Dhanpat Rai & Sons, New Delhi, 2020
- T2. Punmia B.C., Ashok Kumar Jain, Arun Kumar Jain, "Building Construction", Laxmi Publications Pvt. Ltd., 11<sup>th</sup> edition, 2016
- T3. Varghese. P.C, "Building Materials", PHI Learning Pvt. Ltd, New Delhi, 2<sup>nd</sup> Revised edition, 2015

## **Reference Books:**

- R.1 S.C. Rangwala, "Engineering Materials" Charotar Publishing House, Anand, India, 43<sup>rd</sup> edition, 2019
- R.2 P.C. Varghese, "Building Construction", PHI Learning Private Limited, New Delhi, 2<sup>nd</sup> edition, 2017

## Web References:

- 1. www.understandconstruction.com
- 2. www.engineeringcivil.com

Course Code: 23PHL101		HYSICS FOR CIVIL ENGINEE ABORATORY	ERING			
Course Category: Minor		Course Level: Introductory				
L:T:P (Hours/Week) 0:0:3	Credits:1.5	Total Contact Hours: 45	Max Marks: 100			

## **Course Objectives**

The course is intended to expose the students to various experimental skills which are very essential for an Engineering student.

## **List of Experiments (Any ten):**

- 1. Determination of Young's Modulus of the material Cantilever bending method.
- 2. Determination of Young's Modulus of the material Uniform bending method.
- 3. Determination of Young's Modulus of the material Non-Uniform bending method.
- 4. Determination of Rigidity modulus of the metallic wire Torsion Pendulum method.
- 5. Determination of Viscosity of low viscous liquid Poiseuille's method.
- 6. Determination of Viscosity of high viscous liquid –Stoke's method.
- 7. Lee's Disc method Determination of thermal conductivity of the bad conductor.
- 8. Determination of specific heat capacity of given liquid Newton's law of cooling method.
- 9. Ultrasonic interferometer Determination of velocity of ultrasonics and compressibility of given liquid.
- 10. Measurement of sound intensity using sound level meter.
- 11. Measurement of strain using strain gauge.
- 12. Determination of Wavelength of laser using plane transmission grating and hence estimate particle size of lycopodium powder.

Course Outcomes	Cognitive
At the end of this course, students will be able to:	Level
CO1: Elucidate the basic principles involved in the given experiments	Understand
CO2: Conduct, analyze and interpret the data and results from physics experiment	Evaluate

## **Course Articulation Matrix**

CO Vs PO	PO 1	PO 2	PO 3	PO 4	PO 5	PO 6	PO 7	PO 8	PO 9	PO 10	PO 11	PO 12	PSO 1	PSO 2
CO1	-	-	-	-	-	-	-	-	-	-	-	-	-	-
CO2	3	3	-	3	-	-	-	-	-	-	-	-	-	-

## Reference Book(s):

- R1. Physics Laboratory Manual Prepared by Faculty of Physics, Dr. Mahalingam College of Engineering and Technology
- R2. Engineering Physics Laboratory Manual, Dr. R. Jayaraman, V. Umadevi, S. Maruthamuthu, B. Saravanakumar, Pearson India Education Services Pvt. Ltd, 2022.
- R3. B.Sc., Practical Physics, C.L. Arora, S. Chand and Co, 2012.

## Web References:

- 1. <a href="https://vlab.amrita.edu/index.php?sub=1&brch=280">https://vlab.amrita.edu/index.php?sub=1&brch=280</a>
- 2. https://vlab.amrita.edu/index.php?sub=1&brch=189
- 3. <a href="https://vlab.amrita.edu/index.php?sub=1&brch=194">https://vlab.amrita.edu/index.php?sub=1&brch=194</a>

Course Code: 23CEL101		ENGINEERING DRAWING FOR CIVIL ENGINEERING					
Course Category: Minor		Course Level: Introductory					
L:T:P(Hours/Week) 1: 0 : 3	Credits: 2.5	Total Contact Hours:60	Max Marks: 100				

## **Course Objectives:**

The course is intended to understand and develop the skill of drawing projection of points and lines, orthographic projection, isometric views of simple objects and buildings, perspective view of simple building. Also, to know the basic commands and applications of AutoCAD.

Module I 8 Hours

Importance of drawing in engineering applications - BIS conventions and specifications - Size, layout and folding of drawing sheets - Lettering and dimensioning - First angle projection - projection of points and lines - Determination of true lengths and true inclinations - Representation of Three-Dimensional objects - General principles of orthographic projection - Need for importance of multiple views and their placement - layout of views - Orthographic projection - Conversion of pictorial view to orthographic views - Projection of simple solids - Prism, pyramid, cylinder and cone - Isometric projection of simple solids- Prism, pyramid, cylinder & cone - Projection of simple residential building.

Module II 7 Hours

Perspective projection of simple solids like prism, pyramid, cylinder and cone by Visual Ray Method - Perspective projection of building by vanishing point method- AutoCAD-Applications, Advantages, System requirement, Elements of drawing window, Units, Limits, Drawing Tools - Draw, modify, annotation, layers and properties - Function keys - 3D tools - Orthographic projection of simple solids.

45 Hours

## **List of Experiments:**

- 1. Lettering & Dimensioning
- 2. Projection of points and lines
- 3. Orthographic projection of pictures
- 4. Orthographic projection of simple solids
- **5.** Isometric projection of simple solids
- 6. Isometric projection of building
- 7. Perspective projection of simple solids
- **8.** Perspective projection of building.

Course Outcomes	Cognitive
At the end of this course, students will be able to:	Level
<b>CO1:</b> Draw orthographic, isometric and perspective projections of solids and buildings.	Apply
CO2: Draw projections of solids using software	Apply

## **Course Articulation Matrix**

СО	PO1	PO2	PO3	PO4	PO5	PO6	P07	PO8	PO9	PO10	PO11	PO12	PSO1	PSO2
CO1	3	-	-	-	-	-	-	-	3	2	1	1	-	ı
CO2	3	-	-	-	3	-	-	-	3	2	-	-	-	-

High-3; Medium-2;Low-1

## Text Book(s):

- T1. K. V. Natrajan, A Text Book of Engineering Graphics, 48<sup>th</sup> Edition, Dhanalakshmi Publishers, Chennai, 2018.
- T2. Rangawala, "A text book of Civil Engineering Drawing", Charotar publishers, 3<sup>rd</sup> edition, 2017.

## Reference Book(s):

- R1. K.L. Narayana and P. Kannaiah, "Engineering Drawing", Scitech Publications (India) Pvt. Ltd., 3<sup>rd</sup> Edition, 2021.
- R2. Anurag A. Kandya, "Elements of Civil Engineering" Charotar publishers, 3<sup>rd</sup> edition, 2017 (Reprint).
- R3. B.P. Verma, "Civil Engineering Drawing & House Planning", Khanna publishers, 12<sup>th</sup> edition, 2006.

## **Publications of Bureau of Indian Standards:**

- 1. IS 10711 2001: Technical Product Documentation Sizes and layout of drawing sheets.
- 2. IS 9609 (Part- 0 & 1) 2001: Technical Product Documentation Lettering.
- 3. IS 10714 (Part 20) 2001: Technical Drawings- General Principles of Presentation-Basic Conventions for Lines.
- 4. IS 11669 1986: General Principles of Dimensioning on Technical Drawings.
- 5. IS 15021 (Part- 1 to 4) 2001: Technical Drawings Projection Methods.
- 6. SP 46 2003: Engineering Drawing Practice for Schools & Colleges.

Course Code: 23VAI	_102	Course Title: WELLNESS FOR STUDENTS (Common to all B.E/B.Tech Programmes)					
Course Category: V	AC	Course Level: Introductory					
L:T:P(Hours/Week) 0: 0 :2	Credits:1	Total Contact Hours:30	Max Marks:100				

## **Course Objectives:**

The course is intended to impart knowledge on setting SMART goals for academic, career and life, applying time management techniques, articulating the importance of wellness for success in life and understanding the dimensions of wellbeing and relevant practices.

Module I 15 Hours

**GOAL SETTING** Understanding Vision and mission statements - Writing personal mission statements - 'Focus' as a way of life of most successful people. Clarifying personal values, interests and orientations - Awareness of opportunities ahead - Personal SWOT analysis - Principles driving goal setting: Principle of response and stimuli, Circle of influence and circle of concern, What you see depends on the role you assume. Potential obstacles to setting and reaching your goals - Five steps to goals setting: SMART goals, Inclusive goals, Positive stretch, Pain vs gain, Gun-point commitment.

**TIME MANAGEMENT - TOOLS AND TECHNIQUES** Importance of planning and working to time. Pareto 80-20 principle of prioritization – Time quadrants as a way to prioritize weekly tasks – The glass jar principle - Handling time wasters – Assertiveness, the art of saying 'NO' – Managing procrastination.

**CONCEPT OF WELLNESS** – impact of absence of wellness - Wellness as important component to achieve success. Wellbeing as per WHO - Dimensions of Wellbeing: Physical, Mental, Social, Spiritual – indicators and assessment methods

Module II 15 Hours

**Simplified Physical Exercises**. Fitness as a subset of Wellness – health related physical fitness - skill related physical fitness. Joint movements, Warm up exercises, simple asanas, WCSC simplified exercises.

## PRACTICES FOR MENTAL WELLNESS

**Meditation:** Mind and its functions - mind wave frequency – Simple basic meditation – WCSC Meditation and introspection tables. Greatness of friendship and social welfare – individual, Family and world peace – blessings and benefits.

**Food & sleep for wellness:** balanced diet - good food habits for better health (anatomic therapy) – hazards of junk food - food and the gunas.

## **PUTTING INTO PRACTICE**

Practicals: Using the weekly journal – Executing and achieving short term goals – Periodic reviews.

Course Outcomes	Cognitive
At the end of this course, students will be able to:	Level
CO 1: Set well-articulated goals for academics, career, and personal	Apply
aspirations.	
CO 2: Apply time management techniques to complete planned tasks on	Apply
time.	
CO 3: Explain the concept of wellness and its importance to be successful in	Apply
career and life.	
CO 4: Explain the dimensions of wellness and practices that can promote	Apply
wellness.	
CO 5: Demonstrate the practices that can promote wellness.	Valuing

## **Course Articulation Matrix**

СО	PO1	PO2	PO3	PO4	PO5	PO6	P07	PO8	PO9	PO10	PO11	PO12
CO1	-	-	-	-	-	-	-	-	1	1	-	1
CO2	-	-	-	-	-	-	-	-	1	-	1	1
CO3	-	-	-	-	-	-	-	-	1	-	-	1
CO4	-	-	-	-	-	-	-	-	1	-	-	1
CO5	-	-	-	-	-	1	1	-	1	-	-	1

High-3; Medium-2;Low-1

## Text Book(s):

T1. Reading material, workbook and journal prepared by PS team of the college.

## Reference Book(s):

- R1. Stephen R Covey, "First things first", Simon & Schuster UK, Aug 1997
- R2. Sean Covey, "Seven habits of highly effective teenagers", Simon & Schuster UK, 2004.
- R3. Vethathiri Maharishi Institute for Spiritual and Intuitional Education, Aliyar, "Value education for harmonious life (Manavalakalai Yoga)", Vethathiri Publications, Erode, I Ed. (2010).
- R4. Dr. R. Nagarathna, Dr. H.R. Nagendra, "Integrated approach of yoga therapy for Positive health", Swami Vivekananda Yoga Prakashana, Bangalore, 2008 Ed.
- R5. Tony Buzan, Harper Collins, "The Power of Physical Intelligence English"

Course Code: 23VAT101		itle: HERITAGE OF TAMILS n to all B.E/B.Tech Programmes)					
Course Category: VAC		Course Level: Introductory					
L:T:P (Hours/Week) 1: 0:0	Credit: 1	Total Contact Hours: 15	Max Marks:100				

## Pre-requisites

> NIL

## Course Objectives

மாணவர்கள் இப்பாடத்தை கற்றலின் மூலம்

- CO.1 மொழி மற்றும் இலக்கியம், பாறை ஓவியங்கள் முதல் நவீன ஓவியங்கள் வரை சிற்பக் கலை, நாட்டுப்புறக் கலைகள் மற்றும் வீர விளையாட்டுகள், திணைக் கோட்பாடுகள் மூலம் தமிழர் மரபை அறிந்து கொள்ள இயலும்.
- CO.2இந்திய தேசிய இயக்கம் மற்றும் இந்திய பண்பாட்டிற்குத் தமிழர்களின் பங்களிப்பை அறிந்து கொள்ள இயலும்.

## தமிழர் மரபு

## அலகு 1 – மொழி மற்றும் இலக்கியம்

3

இந்திய மொழிக் குடும்பங்கள் – திராவிட மொழிகள் – தமிழ் ஒரு செம்மொழி – தமிழ் செவ்விலக்கியங்கள் – சங்க இலக்கியத்தின் சமயச் சார்பற்ற தன்மை – சங்க இலக்கியத்தில் பகிர்தல் அறம் – திருக்குறளில் மேலாண்மைக் கருத்துக்கள் – தமிழ்க் காப்பியங்கள், தமிழகத்தில் சமண பௌத்த சமயங்களின் தாக்கம் – பக்தி இலக்கியம், ஆழ்வார்கள் மற்றும் நாயன்மார்கள் – சிற்றிலக்கியங்கள் – தமிழில் நவீன இலக்கியத்தின் வளர்ச்சி – தமிழ் இலக்கிய வளர்ச்சியில் பாரதியார் மற்றும் பாரதிதாசன் ஆகியோரின் பங்களிப்பு.

## அலகு 2 – மரபு – பாறை ஓவியங்கள் முதல் நவீன ஓவியங்கள் வரை – சிற்பக் கலை 3

நடுகல் முதல் நவீன சிற்பங்கள் வரை – ஐம்பொன் சிலைகள் – பழங்குடியினர் மற்றும் அவர்கள் தயாரிக்கும் கைவினைப் பொருட்கள், பொம்மைகள் – தேர் செய்யும் கலை – சுடுமண் சிற்பங்கள் – நாட்டுப்புறத் தெய்வங்கள் – குமரிமுனையில் திருவள்ளுவர் சிலை – இசைக் கருவிகள் – மிருதங்கம், பறை, வீணை, யாழ், நாதஸ்வரம் – தமிழர்களின் சமூக பொருளாதார வாழ்வில் கோவில்களின் பங்கு.

#### அலகு 3 – நாட்டுப்புறக் கலைகள் மற்றும் வீர விளையாட்டுகள்

3

தெருக்கூத்து, கரகாட்டம், வில்லுப்பாட்டு, கணியான் கூத்து, ஒயிலாட்டம், தோல்பாவைக் கூத்து, சிலம்பாட்டம், வளரி, புலியாட்டம், தமிழர்களின் விளையாட்டுகள்.

3

தமிழகத்தின் தாவரங்களும், விலங்குகளும் – தொல்காப்பியம் மற்றும் சங்க இலக்கியத்தில் அகம் மற்றும் புறக் கோட்பாடுகள் – தமிழாகள் போற்றிய அறக் கோட்பாடு – சங்க காலத்தில் தமிழகத்தில் எழுத்தறிவும், கல்வியும் – சங்ககால நகரங்களும் துறைமுகங்களும் – சங்க காலத்தில் ஏற்றுமதி மற்றும் இறக்குமதி – கடல் கடந்த நாடுகளில் சோழாகளின் வெற்றி.

## அலகு 5 – இந்திய தேசிய இயக்கம் மற்றும் இந்திய பண்பாட்டிற்குத் தமிழர்களின் பங்களிப்பு 3

இந்திய விடுதலைப் போரில் தமிழா்களின் பங்கு – இந்தியாவின் பிறபகுதிகளில் தமிழ்ப் பண்பாட்டின் தாக்கம் – சுய மரியாதை இயக்கம் – இந்திய மருத்துவத்தில் சித்த மருத்துவத்தின் பங்கு – கல்வெட்டுகள், கையெ முத்துப் படிகள்– தமிழ்ப் புத்தகங்களின் அச்சு வரலாறு.

**TOTAL: 15 PERIODS** 

Course	Outcomes	
மாணவர்	கள் இப்பாடத்தை கற்றபின்	Cognitive Level
CO.1	பொழி மற்றும் இலக்கியம், பாறை ஓவியங்கள் முதல் நவீன ஓவியங்கள் வரை – சிற்பக் கலை , நாட்டுப்புறக் கலைகள் மற்றும் வீர விளையாட்டுகள் , திணைக் கோட்பாடுகள் மூலம் தமிழர் மரபை அறிந்து கொள்வார்கள்.	அறிதல் (Understand)
CO.2	இந்திய தேசிய இயக்கம் மற்றும் இந்திய பண்பாட்டிற்குத் தமிழா்களின் பங்களிப்பை அறிந்து கொள்வாா்கள்.	அறிதல் (Understand)

## **Course Articulation Matrix**

CO	PO1	PO2	PO3	PO4	PO5	PO6	PO7	PO8	PO9	PO10	PO11	PO12	PSO1	PSO2
CO1	1	-	-	-	-	-	-	-	-	-	-	1		-
CO2	-	-	1	-	-	-	1	1	-	-	•	1	-	-

High-3; Medium-2; Low-1

#### **TEXT - CUM REFERENCE BOOKS**

- 1 தமிழக வரலாறு மக்களும் பண்பாடும் கே.கே.பிள்ளை (வெளியீடு. தமிழ்நாடு பாடநூல் மற்றும் கல்வியியல் பணிகள் கழகம்)
- 2. கணினித் தமிழ் முனைவர் இல. சுந்தரம் (விகடன் பிரசுரம்)
- 3. கீழடி வைகை நதிக்கரையில் சங்க கால நகர நாகரிகம் (தொல்லியல் துறை வெளியீடு)
- 4. பொருநை ஆற்றங்கரை நாகரிகம் (தொல்லியல் துறை வெளியீடு
- Social Life of Tamils (Dr.K.K.Pillay) A joint publication of TNTB & ESC and RMRL
   (in print)
- 6. Social Life of the Tamils The Classical Period (Dr.S.Singaravelu) (Published by: International Institute of Tamil Studies.
- 7. Historical Heritage of the Tamils (Dr.S.V.Subatamanian, Dr.K.D. Thirunavukkarasu) (Published by: International Institute of Tamil Studies).
- 8. The Contributions of the Tamils to Indian Culture (Dr.M.Valarmathi) (Published by: International Institute of Tamil Studies.)
- 9. Keeladi 'Sangam City C ivilization on the banks of river Vaigai' (Jointly Published by:
  - Department of Archaeology & Tamil Nadu Text Book and Educational Services Corporation, Tamil Nadu)
- 10. Studies in the History of India with Special Reference to Tamil Nadu (Dr.K.K.Pillay) (Published by: The Author)
- 11. Porunai Civilization (Jointly Published by: Department of Archaeology & Tamil Nadu Text Book and Educational Services Corporation, Tamil Nadu)
- 12. Journey of Civilization Indus to Vaigai (R.Balakrishnan) (Published by: RMRL) Reference Book.

Course Code: 23VAT101		itle: HERITAGE OF TAMILS  n to all B.E/B.Tech Programmes)					
Course Category: VAC		Course Level: Introductory					
L:T:P (Hours/Week) 1: 0:0	Credit: 1	Total Contact Hours: 15	Max Marks:100				

## **Pre-requisites**

> NIL

## **Course Objectives**

The course is intended to:

- 1. Understand the Heritage of Tamils in terms of Language and Literature, Rock Art Paintings to Modern Art Sculpture, Folk and Martial Arts, Thinai Concept.
- 2. Understand the Contribution of Tamils to Indian National Movement and Indian Culture.

#### **HERITAGE OF TAMILS**

## **UNIT I LANGUAGE AND LITERATURE**

3

Language Families in India - Dravidian Languages - Tamil as a Classical Language - Classical Literature in Tamil - Secular Nature of Sangam Literature - Distributive Justice in Sangam Literature - Management Principles in Thirukural - Tamil Epics and Impact of Buddhism & Jainism in Tamil Land - Bakthi Literature Azhwars and Nayanmars - Forms of minor Poetry - Development of Modern literature in Tamil - Contribution of Bharathiyar and Bharathidhasan.

## UNIT II HERITAGE - ROCK ART PAINTINGS TO MODERN ART – SCULPTURE 3

Hero stone to modern sculpture - Bronze icons - Tribes and their handicrafts - Art of temple car making - - Massive Terracotta sculptures, Village deities, Thiruvalluvar Statue at Kanyakumari, Making of musical instruments - Mridhangam, Parai, Veenai, Yazh and Nadhaswaram - Role of Temples in Social and Economic Life of Tamils.

#### **UNIT III FOLK AND MARTIAL ARTS**

3

Therukoothu, Karagattam, Villu Pattu, Kaniyan Koothu, Oyillattam, Leather puppetry, Silambattam, Valari, Tiger dance - Sports and Games of Tamils.

#### **UNIT IV THINAI CONCEPT OF TAMILS**

3

Flora and Fauna of Tamils & Aham and Puram Concept from Tholkappiyam and Sangam Literature - Aram Concept of Tamils - Education and Literacy during Sangam Age - Ancient Cities and Ports of Sangam Age - Export and Import during Sangam Age - Overseas Conquest of Cholas.

# UNIT V CONTRIBUTION OF TAMILS TO INDIAN NATIONAL MOVEMENT AND INDIAN CULTURE

Contribution of Tamils to Indian Freedom Struggle - The Cultural Influence of Tamils over the other parts of India – Self-Respect Movement - Role of Siddha Medicine in Indigenous Systems of Medicine – Inscriptions & Manuscripts – Print History of Tamil Books.

## **TOTAL: 15 PERIODS**

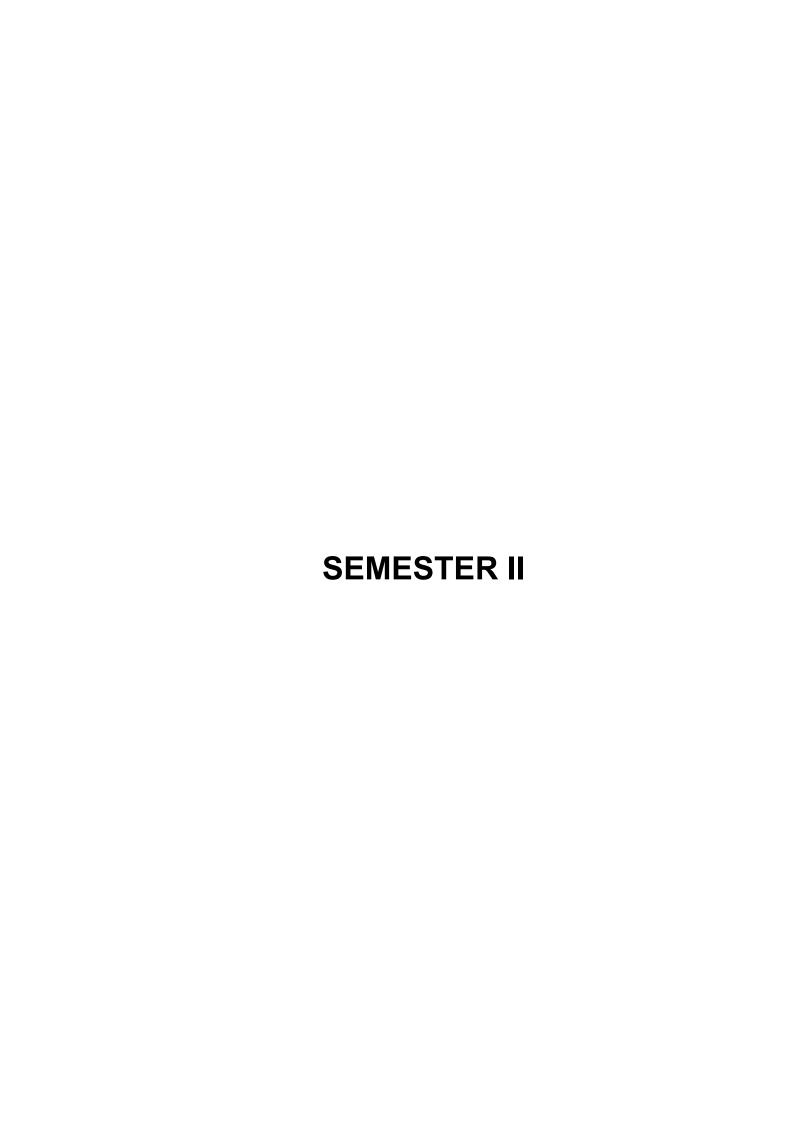
Cour	se Outcomes	Cognitive Level		
At the	end of this course, students will be able to:	Cognitive Level		
CO.1	Understand the Heritage of Tamils in terms of Language and Literature, Rock Art Paintings to Modern Art – Sculpture, Folk and Martial Arts, Thinai Concept.	Understand		
CO.2	Understand the Contribution of Tamils to Indian National Movement and Indian Culture.	Understand		

## **Course Articulation Matrix**

СО	PO1	PO2	PO3	PO4	PO5	PO6	P07	PO8	PO9	PO10	PO11	PO12	PSO1	PSO2
CO1	-	-	-	-	-	-	-	-	-	-	-	1	J.	-
CO2	-	-	-	-	-	-	-	-	-	-	-	1	-	-

#### **TEXT - CUM REFERENCE BOOKS**

- 1 தமிழக வரலாறு மக்களும் பண்பாடும் கே.கே.பிள்ளை வெளியீடு. தமிழ்நாடு பாடநூல் மற்றும் கல்வியியல் பணிகள் கழகம்)
- 2. கணினித் தமிழ் முனைவர் இல. சுந்தரம் (விகடன் பிரசுரம்)
- 3. கீழடி வைகை நதிக்கரையில் சங்க கால நகர நாகரிகம் (தொல்லியல் துறை வெளியீடு)
- 4. பொருநை ஆற்றங்கரை நாகரிகம் (தொல்லியல் துறை வெளியீடு
- Social Life of Tamils (Dr.K.K.Pillay) A joint publication of TNTB & ESC and RMRL
   (in print)
- 6. Social Life of the Tamils The Classical Period (Dr.S.Singaravelu) (Published by: International Institute of Tamil Studies.
- 7. Historical Heritage of the Tamils (Dr.S.V.Subatamanian, Dr.K.D. Thirunavukkarasu) (Published by: International Institute of Tamil Studies).
- 8. The Contributions of the Tamils to Indian Culture (Dr.M.Valarmathi) (Published by: International Institute of Tamil Studies.)
- 9. Keeladi 'Sangam City C ivilization on the banks of river Vaigai' (Jointly Published by:
  - Department of Archaeology & Tamil Nadu Text Book and Educational Services Corporation, Tamil Nadu)
- 10. Studies in the History of India with Special Reference to Tamil Nadu (Dr.K.K.Pillay) (Published by: The Author)
- 11. Porunai Civilization (Jointly Published by: Department of Archaeology & Tamil Nadu Text Book and Educational Services Corporation, Tamil Nadu)
- 12. Journey of Civilization Indus to Vaigai (R.Balakrishnan) (Published by: RMRL) Reference Book.



Course Code: 23ENI	204	ourse Title: COMMUNICATION SKILLS II ommon to all B.E/B.Tech Programmes)					
Course Category: A	EC	Course Level: Introductor	Course Level: Introductory				
L:T:P(Hours/Week) 2:0:2	Credits: 3	L:T:P(Hours/Week) 2:0:2	Credits: 3				

The course is intended to impart effective and accurate language in business correspondence on par with B2 level of CEFR Scale.

Module I 20 Hours

**Grammar:** Linking Words - Collocations –Sentence Completion - Articles –Adverbs– Indefinite Pronoun

**Listening:** Listening to short conversations - Listening for gist and summarizing - Listening for detail - Responding to straightforward questions.

**Speaking:** Making statements of facts - Agreeing and disagreeing to opinions - Respond to queries - Group Discussion.

**Reading:** Read and select (phrasal verbs & relative clause)- Cloze Test-Gapped sentences - Multiple- choice gap-fill.

**Writing:** Paragraph Writing: Descriptive, narrative, persuasive and argumentative - Emails: Giving information - Making enquiries - Responding to enquiries - Power Point Presentation.

Module II 20 Hours

**Grammar:** Expressions of cause and result – Concord - Error Spotting (Parts of Speech & Indian English) – Prepositions.

**Listening:** Listening for identifying main points - Responding to a range of questions about different topics - Listening to identify relevant information.

**Speaking:** Empathetic Enunciation – Situation handling – Visual Interpretation - - Short presentations.

**Reading:** Intensive Reading: Comprehending business articles, reports and proposals and company websites-- Open gap-fill - Extended reading.

**Writing:** – Report Writing - Memo – Complaint letter - Business Letters (Seeking permission & Providing Information).

- 1. Listening to Monologue and Extended Listening Activity I.
- 2. Listening to Monologue and Extended Listening Activity II.
- 3. Expressing Opinions and Situational based speaking.
- 4. Mini Presentation and Visual Interpretation.
- 5. Reading Comprehension.
- 6. Writing letter, email and report.

Course Outcomes	Cognitive						
At the end of this course, students will be able to:							
CO1: Identify the common errors in written and spoken correspondence.							
CO2: Develop listening, reading and speaking skills through task based activities in listening, reading comprehension, recapitulation, interpretation and discussion.							
CO3: Read business correspondences like memo, Email, letter, proposals and write reports and website entries and product launches.							
CO4:Perform as an individual and member of a team and engage	Apply						
effectively in group discussion and individual presentation.							

CO	PO1	PO2	PO3	PO4	PO5	PO6	PO7	PO8	PO9	PO10	PO11	PO12	PSO1	PSO2
CO1	-	-	-	-	-	-	-	-	-	3	-	-	-	-
CO2	-	-	-	-	-	-	-	-	-	3	-	-	-	-
CO3	-	-	-	-	-	-	-	-	-	3	-	-	-	-
CO4	-	-	-	-	-	-	-	-	2	3	-	-	-	-

High-3; Medium-2; Low-1

## Textbooks:

- T1. Guy Brook- Hart, "Business Benchmark Upper Intermediate", 2<sup>nd</sup> Edition, South Asian, Cambridge University Press, 2020.
- T2. Norman Whitby, "Business Benchmark pre-intermediate to Intermediate", 2<sup>nd</sup> Edition, South Asian, Cambridge University Press, 2014.

## Reference Book(s):

- R1. Hewings Martin Advanced Grammar in use Upper-intermediate Proficiency, CUP,3<sup>rd</sup> Edition,2013.
- R2. Clark David Essential BULATS (Business Language Testing Service), CUP, 2006.
- R3. Adrian Doff, Craig Thaine, Herbert Puchta, Jeff Stranks, Peter Lewis-Jones, Rachel Godfrey, Gareth Davies, Empower B1+ Student's Book, Cambridge University Press, 2015.

- 1. https://speakandimprove.com/
- 2. https://writeandimprove.com/
- 3. https://www.cambridgeenglish.org/exams-and-tests/linguaskill/

Course Code:23FLT201	Course Title: FOREIGN LANGUAGE - JAPANESE (Common to all B.E/B.Tech Programmes)									
Course Category: AES		Course Level: Introducto	ry							
L:T:P (Hours/Week) 3: 0: 0	Credits:3	Total Contact Hours:45	Max. Marks:100							

The course objectives intended to:

- 1. Express a basic exposure on Japanese language and culture
- 2. Express thoughts and communicate in the beginner level of Japanese with native Japanese speaker
- 3. Identify the kanji etymology as well as use it in basic vocabulary required for the JLPT/NAT 5 examination level
- 4. Read and write 100 kanji of the official JLPT N5
- 5. Choose the appropriate verb forms for learning and practicing the Japanese language

## UNIT I Introduction to Japan and greetings

9 Hours

Japan: Land and culture - Introduction to Japanese language — Greetings — Seasons - Days of the week - Months of the year – Dates of the month - Self introduction – Numbers (Upto 99,999) – Expressing time – Conversation audio and video.

Listening: Listening to Greetings - Listening for Specific Information: Numbers, Time. Speaking: Self-Introduction

## UNIT II Building vocabulary

9 Hours

Family relationships - Colours - Parts of body - Profession - Directions - Time expressions (today, tomorrow, yesterday, day before, day after) - Japanese housing and living style - Food and transport (vocabulary) - Stationery, fruits and vegetables

Listening: Listening for Specific Information: Directions, Family Members, Parts of body Speaking: Introducing one's family.

#### UNIT III Writing systems

9 Hours

Hiragana Chart 1 - vowels and consonants and related vocabulary – Hiragana Charts 2&3, double consonants, vowel elongation and related vocabulary – Introduction to Kanji – Basic Vocabulary – Basic Conversational Phrases.

Listening: Listening to Japanese Alphabet Pronunciation, Simple Conversation. Speaking: Pair Activity (Day to day situational conversation)

## UNIT IV Kanji and preposition

9 Hours

Katakana script and related vocabulary — Basic kanjis: naka, ue, shita, kawa, yama, numbers (1- 10, 100, 1000, 10,000 and yen), person, man, woman, child, tree, book, hidari, migi, kuchi, 4 directions - Usage of particles wa, no, mo and ka and exercises - Usage of kore, sore, are, kono, sono, ano, arimasu and imasu - Particles — ni (location) and ga, donata and dare - Particles ni (time), kara, made, ne, koko, soko, asoko and doko - Directions: kochira, sochira, achira and dochira, associated vocabulary (mae, ushiro, ue, shita, tonari, soba, etc.)

Listening: Listening to conversation with related particles

UNIT V Verb forms 9 Hours

Introduction to Verbs - Verbs -Past tense, negative - i-ending and na-ending adjectives introduction - ~masen ka, mashou - Usage of particles de, e, o, to, ga(but) and exercises - Adjectives (present/past — affirmative and negative) — Counters - ~te form

Listening: Listening to different counters, simple conversations with verbs and adjectives. Speaking: Pair Activity (Explaining one's daily routine by using appropriate particles and verbs).

Course Outcomes	Cognitive
At the end of this course, students will be able to:	Level
CO1: Recognize and write Japanese alphabet.	Understand
CO2: Comprehend the conversation and give correct meaning.	Understand
CO3: Apply appropriate vocabulary needed for simple conversation in Japanese	Apply
language.	
CO4: Apply appropriate grammar to write and speak in Japanese Language.	Apply
CO5: Speak using words of the Japanese language.	Apply

## **Course Articulation Matrix**

CO	PO1	PO2	PO3	PO4	PO5	PO6	PO7	PO8	PO9	PO10	PO11	PO12	PSO1	PSO2
CO1	-	-	-	-	-	-	-	-	-	-	-	-	-	-
CO2	-	-	-	-	-	-	-	-	-	-	-	-	-	-
CO3	-	-	-	-	-	-	-	-	-	3	ı	1	-	-
CO4	-	-	-	-	-	-	-	-	-	3	-	1	-	-
CO5	-	-	-	-	-	-	-	-	2	3	1	1		-

High-3; Medium-2; Low-1

#### **Text Book:**

T1.Genki 1 Textbook: An Integrated Course in Elementary Japanese by Eri Banno, Yoko Ikeda, Yutaka Ohno, Yoko Sakane, Chikako Shinagawa, Kyoko Tokashiki published by The Japan Times

T2.Genki 1 Workbook: An Integrated Course in Elementary Japanese by Eri Banno published by The Japan Times

## Reference:

- 1. *Japanese for Everyone: Elementary Main Textbook1-1*, Goyal Publishers and Distributors Pvt. Ltd., Delhi, 2007
- 2. *Japanese for Everyone: Elementary Main Textbook1-2*, Goyal Publishers and Distributors Pvt. Ltd., Delhi, 2007
- 3. www.japaneselifestyle.com
- 4. www.learn-japanese.info/
- 5. www.learn.hiragana-katakana.com/typing-hiragana-characters/
- 6. www.kanjisite.com/

Course Code:23FLT202	Course Title: FOREIGN LANGUAGE - GERMAN								
Course Coue.231 L1202	(Common to all B.E/B.Tech Programmes)								
Course Category: AEC		Course Level: Introductory							
L:T:P (Hours/Week) 3: 0: 0	Credits:3	Total Contact Hours:45	Max. Marks:100						

The course is intended to:

- 1. Listen and understand numbers, names and dialogues of a native speaker on par with A1 level.
- 2. Speak and introduce self in simple sentences to convey their opinion and ideas on par with A1 level.
- 3. Read simple passages and given text on par with A1 level.
- 4. Write letter and simple sentences on par with A1 level.

#### UNIT I BASIC INTRODUCTION TO GERMAN SCRIPTS

9 Hours

Theme and Text (Introduction to German - German script, Deutsche Namen, Daily Greetings and Expressions) — Grammar ('wh' questions, das Alphabet)— Speak Action (Buchstabieren, sich und andere vorstellen nach Namen und Herkunft fragen, internationale Wörter auf Deutsch verstehen, jemanden begrüßen)— pronunciation (Buchstabieren J,V,W,Y, - Long vowels A,E,I,O,U - Pronunciation of Ä,Ü,Ö) — To learn (internationale Wörter in Texten finden, Wörter sortieren)

Theme and Text (Gespräche im caf'e, Getränkekarte, Telefon-buch, Namen, Rechnungen) — Grammar (Frägesatze mit wie, woher, wo, was Verben in präsens Singular und Plural, das Verb Sein, Personalpronomen und Verben)— Speak Action (eine Gespräch beginnen sich und andere vorstellen zählen, etwas bestellen und bezhalen Telefonnummern und verstehen)— pronunciation (Wortakzent in Verben und in Zahlen) —

To learn (Grammatiktabelle ergänzen, mit einem Redemittelkasten arbeiten)

## UNIT II NUMBERS AND NOMINATIVE CASE

9 Hours

Theme and Text (Numbers – 1 to 12 (Eins bis Zwolf) – 20, 30, 40, 90 (zwanzig-Neunzig) – All Numbers (1-10000) – German Currency (Euro) – Basic Mathematics (plus, Minus, Malen, Geteilt durch)) – Grammar (Introduction of verbs –Have Verb – To Come, To Speak, To Read, To Drive, To Fly, To write, To Eat, To sleep, To take etc.,)

Theme and Text (Communication in course) — Grammar (Singular and Plural, Artikel: der,das,die/ ein,eine, verneinung: kein, keine, Komposita: das Kursbuch) — Speak Action (Gegenständen fragen/ Gegenstände benennen im kurs:) — pronunciation (word accent Marking, Umlaute ö ä ü hören und sprechen) — To learn (Lernkarten schreiben, Memotipps, eine Regel selbst finden) Theme and Text (City, Town, Language: Nachbar, Sprachen, Sehenswürdigkeiten in Europa) — Grammar (Past tense for Sein, W-Frage, Aussagesatz und Satzfrage) — Speak Action (about city and siteseeing) — pronunciation (Satzakzent in Frageund Aussagesätzen) — To learn (eine Regel ergänzen, eine Grammatiktabelle erarbeiten, Notizen machen).

Theme and Text (Menschen und Hauser, Furniture catalogue, E-Mail, House information) – Grammar (possesivartikel im Nominativ, Artikel im Akkusativ, Adjektive im satz, Graduierung mit zu)— Speak Action (Whonung bescreiben about perons and things)— pronunciation (consonant - ch) — To learn (wortschatz systematisch)

Theme and Text (Termine - Appointment and punctuality in Germany) — Grammar (questions with wann?, Preposition (am, um, von... bis), verneinung mit nicht, trennbare verben, präteritum von haben) — Speak Action (Daily plan making, time commitment, excuse for late coming) — pronunciation (consonants- p,b,t,d / k,g) — To learn (Rollenkarten arbeiten)

Theme and Text (orientation in working area, go for work, floor plan city plan, office and computer) — Grammar (preposition: in,neben, unter, auf, vor, hinter, an, zwischen, bei und mit + Datic)— Speak Action (work place, work, giving appointments)— pronunciation (consonants: f,w und v) — To learn (Making notice in calender)

#### UNIT IV DATIV CASE AND PREPOSITIONS

9 Hours

Theme and Text (Holiday and Party, holiday plan, party plan in Germany) – Grammar (regular and iregular verbs) – Speak Action (holiday speak, accident, Ich-Text schreiben) – pronunciation (lange und kurze vokale markieren) – To learn (Text Order)

Theme and Text (organising an Excursion to Berlin through city orientation, Bus plan, City plan, post card, Excursion programme) — Grammar (preposition: in, durch, über + Akkusativ: zu, an... vorbei + Dativ, Modalverb wollen) – Speak Action (Tourism, culture, postcard preparation, travel description) — pronunciation (r and I)— To learn (plaket making)Theme and Text (Beruf und all Tag, Visiten karten, wörterbuch) — Grammar — Speak Action (profession, statistic speaking) — pronunciation (n,ng and nk)— To learn (wörterbuch, text information in tabel)

#### UNIT V ADJECTIVES AND PRONUNCIATION

9 Hours

Theme and Text (Haushaltstipp, kochrezept, maße und gewichte, Mahlzeiten und Gerichte) – Grammar (jeden Tag, manchmal, nie, Question - welche, Comparison – viel, gut, gern) — Speak Action (about eat, drink question and answers) — pronunciation (e,en,el,er) – To learn (Text auswerten und zusammenfassen)

Theme and Text (Clothing, colour, weather) — Grammar (Adjecktive im Akkusativ, unbestimmer Artikel) — Speak Action (weather, dress and colour understanding) — pronunciation (e-o- ö and ie-u- ü) – To learn (wetter and Farben interkulturelle)

Theme and Text (in super market, purchase, House Maintainence, Emotion, Sports, Body parts) – Grammar (Modal Verb) – Speak Action (Body parts) – To learn (Rollenkarten arbeiten)

Course Outcomes	Cognitive
At the end of this course, students will be able to:	Level
CO1: Recognize and write German alphabet, numbers.	Understand
CO2: Comprehend the conversation and give correct meaning.	Understand
CO3: Apply appropriate grammar and vocabulary to write and speak.	Apply
CO4: Apply appropriate cases and texts to listen, write and speak.	Apply
CO5: Speak and read using words of the German language	Apply

СО	PO1	PO2	PO3	PO4	PO5	PO6	P07	PO8	PO9	PO10	PO11	PO12	PSO1	PSO2
CO1	-	-	-	-	-	-	-	-	-	-	-	-	-	-
CO2	-	-	-	-	-	-	-	-	-	-	-	-	-	-
CO3	-	-	-	-	-	-	-	-	-	3	-	1	-	-
CO4	-	-	-	-	-	-	-	-	-	3	-	1	-	-
CO5	-	-	-	-	-	-	-	-	2	3	-	1		-

High-3; Medium-2;Low-1

## **TEXT BOOK(s)**

- T1. Netzwerk, "Deutsch als Fremdsprache" by Stefanie Dengler, Paul Rusch, Helen Schmitz published by Goyal Publishers & Distributors Pvt Ltd;
- T2. Funk, Kuhn, Demme, "Studio D A1 Deutsch als Fremdsprache" published by Goyal Publishers & Distributors Pvt Ltd;

## REFERENCES(s)

R1. Hueber, "Fit for Goethe- Zertifikat A1 (Start Deutsch 1)" by GOYAL PUBLISHERS AND DISTRIBUTORS; 2016

Course Code: 23MA	1201	Course Ti	tie: ORDINARY DIFFERENTIAL EQUATION AND COMPLEX VARIABLES					
Course Category: M	inor		Course Level: Introductory					
L:T:P(Hours/Week) 3:0 :2	Cred	lits: 4	Total Contact Hours:75	Max Marks:100				

The objective of this course is to familiarize the graduate engineers with techniques in vector calculus, complex variables and ordinary differential equations.

Module I 23 Hours

#### **Vector Calculus**

Gradient – Divergence – Curl – Line integrals – Surface integrals – Volume integrals – Theorems of Green, Gauss and Stokes (without proof) and their applications.

## **Complex Variables (Differentiation)**

Cauchy-Riemann equations – Analytic functions – Properties – Harmonic functions – Finding harmonic conjugate – Conformal mapping (w=z+a, w= az, w=1/z) – Mobius transformation and their properties.

## **Complex Variables I (Integration)**

Cauchy Integral formula— Cauchy Integral theorem — Taylor's series— Singularities of analytic functions — Laurent's series.

Module II 22 Hours

## **Complex Variables II (Integration)**

Residues – Cauchy Residue theorem – Contour integrals – Evaluation of real definite integrals around unit circle and semi-circle (Excluding poles on the real axis).

## **Ordinary Differential Equations of Higher Orders**

Second and higher order linear differential equations with constant coefficients – Second order linear differential equations with variable coefficients – Method of variation of parameters – Solution of first order simultaneous linear ordinary differential equations.

## **Laplace Transform**

Laplace Transform – Properties of Laplace Transform – Laplace transform of periodic functions -Inverse Laplace transforms - Convolution theorem – Solution of ordinary differential equations by Laplace Transform.

## **List of Experiments(Using Python):**

30 Hours

- 1. Find gradient of a given scalar function, divergence and curl of a vector function.
- 2. Verify Green's theorem in a plane.
- 3. Graphically plot time and frequency domain of standard functions and compute Laplace transform of In-built functions.
- 4. Compute second order ordinary differential equation.
- 5. Compute Inverse Laplace transform of In-built functions.

Course Outcomes	Cognitive
At the end of this course, students will be able to:	Level
CO1: Apply the concepts of Vector Differentiation and Integration to solve	Apply
problems in Science and Engineering.	
CO2: Using the concept of complex variables to construct analytical functions.	Apply
CO3: Use the concept of complex integration to evaluate definite	Apply
integrals.	
CO4: Determine the solution of second and higher order ordinary differential	Apply
equations.	
CO5: Apply Laplace transform techniques to solve ordinary	Apply
differential equations.	
CO6: Develop programs using differential equations concepts through modern	Apply
tool.	

СО	PO1	PO2	PO3	PO4	PO5	PO6	PO7	PO8	PO9	PO10	PO11	PO12	PSO1	PSO2
CO1	3	2	-	-	-	-	-	-	-	-	-	-	-	-
CO2	3	2	-	-	-	-	-	-	-	-	-	-	-	-
CO3	3	2	-	-	-	-	-	-	-	-	-	-	-	-
CO4	3	2	-	-	-	-	-	-	-	-	-	-	-	-
CO5	3	2	-	-	-	-	-	-	-	-	-	-	-	-
CO6	-	-	-	-	3	-	-	-	-	-	-	-	-	-

High-3; Medium-2;Low-1

## Text Book(s):

- T1. Erwinkreyzig, Advanced Engineering Mathematics, 9th edition, John Wiley& Sons, 2006.
- T2. Veerarajan T., Engineering Mathematics for first year, 3<sup>rd</sup> edition, Tata McGraw-Hill, New Delhi, 2019.

## Reference Book(s):

R1. G.B.Thomas and R.L Finney, Calculus and Analytic Geometry,  $9^{\text{th}}$  edition, Pearson, Reprint,

2002.

- R2. B.S.Grewal, Higher Engineering Mathematics, Khanna Publishers, 36th Edition, 2010.
- R3. P. Sivaramakrishna Das , C. Vijayakumari , Engineering Mathematics, Pearson India, 2017.

- 1. https://nptel.ac.in/courses/111107112
- 2. https://nptel.ac.in/courses/111104031

Course Code:23CHI201	Course Ti	Course Title: CHEMISTRY FOR CIVIL ENGINEERING							
Course Category: Minor	Course Le	Course Level: Introductory							
L:T:P (Hours/Week) 3: 0: 2	Credits:4	Total Contact Hours:75	Max Marks:100						

The course is intended to impart the knowledge of chemistry involved in Water technology, Corrosion and its control, Engineering materials, Spectroscopic techniques, and Building Materials.

Module: I 22 Hours

**Water Technology:** Water quality parameters - Types of water - Hardness of water - Types, expression, units, problems - Determination of hardness by EDTA method - Boiler feed water - Boiler troubles (Scale, Sludge, Priming, Foaming, Caustic embrittlement, Boiler Corrosion) - Water conditioning methods - Internal conditioning - Phosphate, Calgon, and Sodium aluminate conditioning. External conditioning - Demineralization, Desalination of brackish water -Reverse Osmosis process.

**Corrosion and its Control:** Corrosion – Causes – Consequences - Types- Chemical, electrochemical corrosion (galvanic, differential aeration - Pitting corrosion) - Factors influencing corrosion (Based on Metal and Environment) - Corrosion control - Cathodic protection methods and Metallic coating - Galvanizing and Tinning. Paints - Constituents and their functions.

**Polymers, Plastics and Composites:** Polymers – definition –Terminologies – Polymerization – Types - Addition and Condensation Polymerization - Classification. Plastics - Classification.

Module: II 23 Hours

**Polymers, Plastics and Composites:** Engineering Plastics (PVC, Teflon, Polycarbonates, Polyurethanes, PET) - Preparation, Properties and Uses. Compounding of Plastics - Moulding technique - Blow and Extrusion. Polymer composites - FRP and Ceramic matrix composites.

**Analytical Techniques:** Spectroscopy - Electromagnetic Spectrum, Absorption and Emission Spectroscopy - Beer-Lambert's law (Problems). UV-Visible Spectroscopy - Principle - Instrumentation (block diagram only) - Estimation of Iron by Spectrophotometry. Atomic Absorption Spectroscopy - Principle - Instrumentation (block diagram only) - Estimation of Nickel by AAS. Flame Photometry - Principle - Instrumentation (block diagram only) - Estimation of Sodium by Flame Photometry.

**Chemistry of Building Materials:** Chemistry of lime and gypsum. Cement - Chemical Composition, Classification, Manufacture by wet and dry process, Setting and Hardening of Cement, Chemical reactions during the Hydration of Cement, Waterproof and White Cement - Properties and Uses. Chemistry and applications of Admixtures.

- 1. Estimation of hardness of Water by EDTA method.
- 2. Determination of alkalinity in Water Sample by indicator method.
- 3. Determination of corrosion rate of mild steel by weight –loss method.
- 4. Determination of molecular weight of polymer by viscometric method.
- 5. Estimation of iron by spectrophotometry
- 6. Determination of percentage of calcium oxide in cement by titrimetric method.
- 7. Determination of strength of acid by pH metry.

Course Outcomes	Cognitive
At the end of this course, students will be able to:	Level
CO1: Understand and explain the chemistry involved in Water treatment, Corrosion	
and its control, Engineering materials, Spectroscopic techniques, and Building	Understand
materials.	
CO2: Apply the acquired knowledge of chemistry to solve the Engineering problems.	Apply
CO3: Analyze Engineering problems through the concept of Water technology	Apply
Corrosion, Engineering materials, Analytical techniques, and Building materials.	Дрріу
CO4: Investigate Engineering materials by volumetric and instrumental methods in	
chemistry and analyze, interpret the data to assess and address the issues of	Evaluate
Environmental Problems.	

СО	P01	PO2	PO3	PO4	PO5	PO6	PO7	PO8	PO9	PO10	PO11	PO12	PSO1	PSO2
CO1	-	-	-	-	-	-	-	-	-	-	-	-	-	-
CO2	3	-	-	-	-	-	-	-	-	-	-	-	-	-
CO3	3	-	-	-	-	-	-	-	-	-	-	-	-	-
CO4	-	-	-	3	-	-	-	-	-	-	-	-	-	-

High-3; Medium-2; Low-1

## Text Book(s):

- **T1.** Jain and Jain, Engineering Chemistry, 17<sup>th</sup> Edition, Dhanpat Rai Publishing Company, New Delhi, 2018.
- **T2**. Wiley Engineering Chemistry, 2<sup>nd</sup> Edition, Wiley India Pvt Ltd, New Delhi, 2011.

## Reference Book(s):

- R1. Dara S. S and Umare S. S., A textbook of Engineering Chemistry, 12<sup>th</sup> Edition, S.Chand & Co Ltd, New Delhi, 2014.
- **R2**. V. R. Gowariker, N. V. Viswanathan and Jayadev Sreedhar, Polymer Science,4<sup>th</sup> Edition, New Age International(P) Ltd, Chennai ,2021.
- **R3**. Jeffery G. H., Bassett. J., Mendham J and Denny R. C., Vogel's Textbook of Quantitative chemical analysis, 5<sup>th</sup> Edition, Oxford, ELBS, London ,2012.

- 1. http://nptel.ac.in/courses/122101001/downloads/lec.23.pdf
- 2. https://nptel.ac.in/courses/104106075/Week1/MODULE%201.pdf2.

Course Code: 23CE	T201	Course Title: ENGINEERING MECHANICS					
Course Category: M	inor	Course Level: Introductory					
L:T:P(Hours/Week) 3: 0: 0	Credits:3	Total Contact Hours:45	Max Marks:100				

The course is intended to expose the students to the fundamental concepts of mechanics and enhance their problem-solving skills. It introduces students to the influence of applied force system and the geometrical properties of the rigid bodies while in stationary or in motion.

Module I 23 Hours

## **STATICS OF PARTICLES**

Introduction – Units and Dimensions – Laws of Mechanics – Lami's theorem, Parallelogram and triangular Law of forces — Vectorial representation of forces – Vector operations of forces - additions, subtraction, dot product, cross product – Coplanar Forces – Non-Coplanar Forces - rectangular components – Equilibrium of a particle – Forces in space – Equilibrium of a particle in space – Equivalent systems of forces – Principle of transmissibility.

## **EQUILIBRIUM OF RIGID BODIES**

Free body diagram – Types of supports –Action and reaction forces –stable equilibrium – Moments and Couples – Moment of a force about a point and about an axis – Vectorial representation of moments and couples – Scalar components of a moment – Varignon's theorem– Single equivalent force -Equilibrium of Rigid bodies in two dimensions – Equilibrium of Rigid bodies in three dimensions.

#### **CENTROIDS OF SURFACES AND SOLIDS**

Centroids and centre of mass– Centroids of lines and areas - Rectangular, circular, triangular areas by integration – T section, I section, - Angle section, Hollow section by using standard formula - Theorems of Pappus.

## Module II 22 Hours

## PROPERTIES OF SURFACES AND SOLIDS

Area moments of inertia of plane areas – Rectangular, circular, triangular areas by integration – T section, I section, Angle section, Hollow section by using standard formula – Parallel axis theorem and perpendicular axis theorem –Principal moments of inertia of plane areas – Principal axes of inertia-Mass moment of inertia –mass moment of inertia for prismatic, cylindrical and spherical solids from first principle – Relation to area moments of inertia.

#### **FRICTION**

The Laws of Dry Friction, Coefficients of Friction, Angles of Friction, Wedge friction, Wheel Friction, Rolling Resistance, Ladder friction.

## **DYNAMICS OF PARTICLES**

Kinematics - Rectilinear Motion and Curvilinear Motion of Particles. Kinetics- Newton's Second Law of Motion - Equations of Motions, Dynamic Equilibrium, Energy and Momentum Methods - Work of a Force, Kinetic Energy of a Particle, Principle of Work and Energy, Principle of Impulse and Momentum, Impact of bodies.

Course Outcomes	Cognitive
At the end of this course, students will be able to:	Level
CO1:Calculate resultant forces, moments and couples using principles of mechanics and draw free body diagrams for any system of forces	Apply
CO2: Calculate the centroids and properties of surfaces and solids using principles of mechanics	Apply
CO3: Calculate the motion of particles using principles of dynamics	Apply
CO4: Exhibit a static or a dynamic model of a system using principles of mechanics	Apply

#### **Course Articulation Matrix**

СО	PO1	PO2	PO3	PO4	PO5	PO6	P07	PO8	PO9	PO10	PO11	PO12	PSO1	PSO2
CO1	3	-	-	-	-	-	-	-	-	-	-	-	3	-
CO2	3	-	-	-	-	-	-	-	-	-	-	-	3	-
СОЗ	3	-	-	-	-	-	-	-	-	-	-	-	3	-
CO4	3	-	-	-	-	-	-	-	3	2	-	-	3	-

High-3; Medium-2;Low-1

## Text Book(s):

- T1. Beer Ferdinand P, Russel Johnston Jr., David F Mazurek, Philip J Cornwell, Sanjeev Sanghi, "Vector Mechanics for Engineers: Statics and Dynamics", McGraw Higher Education, 11<sup>th</sup> Edition, 2017.
- T2. Vela Murali, "Engineering Mechanics-Statics and Dynamics", Oxford University Press, 2018.

## Reference Book(s):

- R1. Boresi P and Schmidt J, Engineering Mechanics: Statics and Dynamics, 1/e, Cengagelearning, 2008.
- R2. Hibbeller, R.C., Engineering Mechanics: Statics, and Engineering Mechanics: Dynamics, 13<sup>th</sup> edition, Prentice Hall, 2013.
- R3. Meriam J L and Kraige L G, Engineering Mechanics: Statics and Engineering Mechanics: Dynamics, 7<sup>th</sup> edition, Wiley student edition, 2013.

- 1. <a href="https://archive.nptel.ac.in/courses/112/106/112106286/">https://archive.nptel.ac.in/courses/112/106/112106286/</a>
- 2. https://www.selfstudys.com/mcq/gate/mechanical-engineering/online-test/chapter-7-engineering-mechanics.

1 ( OURCO ( Odo: 73 VI) 1 1111			Course Title: C PROGRAMMING (Common to CE,EA,EC,EE& EV)					
Course Category: Multi-c	lisciplinary		Course Level: Introductory					
L:T:P(Hours/Week) 3: 0: 0	Credits:3		Total Contact Hours:45	Max Marks:100				

The course helps to understand the structured and procedural programming skills. The major objective is to provide students with understanding of code organization and functional hierarchical decomposition using complex data types.

## Module I 22 Hours

**Basics Of Computer Organization:** Generation and Classification of Computers – Basic Organization of a Computer – Software development life cycle – Problem Solving Techniques, Algorithm, Pseudo code and Flow Chart.

Introduction To C Programming: Introduction – Structure of a C program – Keywords – Identifiers – Constants – Variables – Data Types – Operators and Expressions – Formatted & Unformatted I/O functions – Decision statements – Loop control statements.

**Arrays:** Characteristics – Declaration-One-dimensional array, Two-dimensional arrays

Module II
Hours

**Functions:** Declaration & Definition of function – Built in function – User defined function -Typesof functions – Call by value & reference.

**Strings and Pointers:** Formatting strings – String handling functions. Pointers: Features and Types of pointers – Arithmetic operations with pointers–Pointers and Arrays- Array of Pointers-Pointers and Strings

**Structures and Union:** Structures: Features – Operations on Structures – Array of structures –

Pointers to Structures -Unions-Union of Structures.

Course Outcomes	Cognitive
At the end of this course, students will be able to:	Level
CO1: Correlate the fundamental concepts of computer organization such as architectures of the processors and project management for real time application	Apply
CO2:Infer the fundamental concepts of programming, such as variables, data types and control structures for real time problems	Analyze
CO3:Apply programs solving skills and knowledge of C programmingconstructs to solve the given one dimensional and two dimensional datasets	Apply
CO4: Build a modules to solve the given application using functions	Apply
CO5:Develop a program by accessing the address of the variable using pointers and manipulation of characters using string handling functions	Apply
CO6: Test the performance of the students by group assignments and projects on real time problems	Evaluate

СО	PO1	PO2	PO3	PO4	PO5	PO6	PO7	PO8	PO9	PO10	PO11	PO12
CO1	2	-	-	-	-	-	-	-	-	-	-	-
CO2	1	3	-	-	2	-	-	-	-	-	ı	-
CO3	3	-	-	-	1	-	-	-	-	•	1	-
CO4	2	-	1	-	ı	•	-	•	•	ı	1	-
CO5	3	-	-	1	ı	ı	-	-	•	ı	ı	-
CO6	-	1	-	3	2	-	-	-	2	-	-	2

High-3; Medium-2; Low-1

## Text Book(s):

- T1. Ashok N.Kamthane, Amit.N.Kamthane, "Programming in C", 3<sup>rd</sup> Edition, Pearson Education, 2015.
- T2. Deitel H M and Deitel P J, "C How to Program", Prentice Hall, 2013.

## Reference Book(s):

- R1. Ajay Mittal, "Programming in C-A Practical Approach", 3rd Edition, Pearson Education, 2010.
- R2. Yashavant P.Kanetkar," Let Us C", 16<sup>th</sup> Edition, BPB Publications, 2018.R3. Herbert Schildt, "C The Complete Reference", Tata McGraw Hill, 2010.
- R4. S Gottfried Byron, "Programming With C", Tata McGraw Hill, 2011.

- NPTEL course content on Introduction To Programming In https://onlinecourses.nptel.ac.in/noc22\_cs40.
- 2. Complete guide on Learn C programming: http://www.cprogramming.com/
- 3. Complete reference manual on C programming: http://www.c4learn.com/

		Course Title: C PROGRAMMING LABORATORY					
Course Code:23ADL0	) <b>01</b> (C	(Common to CE,EA,EC,EE &EV)					
Course Category: Mu	lti-disciplinary	/	Course Level: Introductory				
L:T:P(Hours/Week) 0:0:3	Credits:1.5	Total Contact Hou	urs:45	Max Marks:100			

The course introduces students to the practical knowledge of programming using C programming language as an implementation tool. It aims at providing students with understanding of programming essentials used within the framework of imperative and structural programming paradigms.

## **List of Experiments:**

- 1. Implement basic C programs using data types
- 2. Implement programs using Operators and Expressions
- **3.** Develop Programs using Branching statements
- 4. Implement Programs using Control Structures
- 5. Develop programs using Arrays
- **6.** Implement programs using Functions
- 7. Implement programs using String Operations
- **8.** Develop programs using Pointers
- 9. Implement programs using Structures
- 10. Develop programs using Union

Course Outcomes	Cognitive Level
At the end of this course, students will be able to:	Level
CO1: Write programs using appropriate programming constructs.	Apply
CO2:Apply programs solving skills and knowledge of C programming constructs to solve the given one dimensional and two dimensional dataset	Apply
CO3:Develop a program by accessing the address of the variable using pointers and manipulation of characters using string handling functions	Analyze
CO4:Evaluate modular programming techniques to break down complex programs into smaller and manageable modules	Evaluate

СО	PO1	PO2	PO3	PO4	PO5	PO6	P07	PO8	PO9	PO10	PO11	PO12
CO1	2	-	-	-	3	-	-	-	-	-	-	-
CO2	3	-	-	-	3	-	-	-	-	-	-	-
CO3	-	2	-	-	3	-	-	-	-	-	-	-
CO4	-	-	-	3	3	-	-	-	-	-	-	1

High-3; Medium-2; Low-1

## Text Book(s):

- T1. Ashok N.Kamthane, Amit.N.Kamthane, "Programming in C", 3<sup>rd</sup> Edition, Pearson education, 2015.
- T2. Deitel H M and Deitel P J, "C How to Program", Prentice Hall, 2013.

## Reference Book(s):

- R1. Ajay Mittal, "Programming in C-A Practical Approach", 3<sup>rd</sup> Edition, Pearson Education, 2010.
- R2. Yashavant P.Kanetkar, "Let Us C", 16th Edition, BPB Publications, 2018.
- R3. Herbert Schildt, "C The Complete Reference", Tata McGraw Hill, 2010.

- 1. C programming resources: https://electronicsforu.com/resources/15-free-c-programming-Ebooks.
- 2. C programming tutorials: https://www.fromdev.com/2013/10/c-programming-tutorials.html.
- 3. C Manual: https://books.goalkicker.com/CBook.

		Course Title: ENGINEERING PRACTICES						
Course Code: 23MEL2	02	LABORATORY						
Course Code. 23WEL2	02	(Common to AU,CE,ME)						
Course Category: SEC		Course Level: Practice						
L:T:P(Hours/Week) 0: 0: 3	Credits:1.5	Total Contact Hours:45	Max Marks:100					

The course is intended to impart knowledge on basic electrical, mechanical and civil operations.

## **List of Experiments**

#### **Electrical & Electronics**

- 1) Symbols of electrical and electronic components and study of electrical drawing.
- 2) Insulation Testing using Megger.
- 3) Soldering practice of simple circuit and testing.
- 4) Fluorescent tube, staircase and house wiring.
- 5) Verification of Kirchhoff's current and voltage law.

## **Civil & Mechanical**

- 1. Make a wooden Tee joint to the required dimension.
- 2. Make a "V" filling to the required dimension using fitting tools.
- 3. Make a tray in sheet metal to the required dimension.
- 4. Assemble the pipeline connections with different joining components for the given layout.
- 5. Demonstrate a butt joint using welding process to the required dimension.

Course Outcomes	Cognitive
At the end of this course, students will be able to:	Level
CO1: Apply engineering knowledge to conduct experiments and analyze the	Analyze
electrical and electronic connections as per the given circuit.	7
CO2: Apply to make wooden 'T' joint, and pipeline connection individually	
using various workshop tools as per the given dimensions.	Apply
CO3: Apply to make metal 'V' joint with various joining components and a	
permanent joint as per the given dimensions using modern workshop tools and engineering principles.	Apply

СО	PO1	PO2	PO3	PO4	PO5	PO6	P07	PO8	PO9	PO10	PO11	PO12	PSO1	PSO2
CO1	-	2	-	2	-	-	-	-	2	-	-	-	-	-
CO2	2	-	-	•	-	-	-	-	-	-	ı	-	ı	1
CO3	2	-	-	-	2	-	-	-		-	-	-	-	-

High-3; Medium-2; Low-1

## Reference Book(s):

- R1. Jeyachandran.K, Natarajan.S & Balasubramanian.S, "A Primer on Engineering Practices Laboratory", Anuradha Publications, Tamilnadu (India), 2016.
- R2. 19EPL21 Engineering practices laboratory Manual.

- 1. http://nptel.ac.in/courses/112103019/
- 2. https://www.aaaenggcoll.ac.in/engineering-practices-lab/
- 3. https://www.coursera.org/courses?query=engineering

Course Code: 23ESL		Со	ourse Title: PROFESSIONAL SKILLS 1:PROBLEM SOLVING SKILLS & LOGICAL THINKING 1 (Common to all B.E/B.Tech Programmes)						
Course Category: SE	iC .		Course Level: Introductory						
L:T:P(Hours/Week) 0: 0: 2	Credits: 1		Total Contact Hours:30	Max Marks:100					

The course is intended to enhance the students' numerical, analytical and logical reasoning ability. Also course focus to make learners prepare for various public and private sector exams and placement drives.

## **Module I Quantitative Ability**

20 Hours

Number System and LCM & HCF- Percentage- Ratio and Proportion - Average- Progressions-Ages- Partnership- Mixture & Allegation - Profit and loss- Interest calculation- Data interpretation.

## **Module II Reasoning Ability**

10 Hours

Seating Arrangement- Linear, circular and Complex – Direction Problems- Blood Relation-Puzzles- Crypt arithmetic- Venn diagrams- Statement and conclusion- Statement and argument- Causes and effects- Self-Learning.

Course Outcomes	Cognitive Level
At the end of this course, students will be able to:	LCVCI
CO1: Build the competence in numerical, analytical and logical reasoning ability	Apply

#### **Course Articulation Matrix**

СО	PO1	PO2	PO3	PO4	PO5	PO6	P07	PO8	PO9	PO10	PO11	PO12	PSO1	PSO2
CO1	3	-	-	-	-	-	-	-	-	-	-	3		-

High-3; Medium-2; Low-1

## Textbook(s):

- T1: Dr. R. S. Aggarwal. "Quantitative Aptitude for Competitive Examinations" Sultan Chand & Sons Pvt. Ltd, New Delhi, 2018.
- T2: Dr. R. S. Aggarwal. "A Modern Approach to Logical Reasoning", Sultan Chand & Sons Pvt. Ltd, New Delhi, 2018

#### Reference Book(s):

- R1: R. V. Praveen. "Quantitative Aptitude and Reasoning" 2<sup>nd</sup> Revised Edition, Prentice-Hall of India Pvt.Ltd, 2013
- R2: Arun Sharma. "Quantitative Aptitude for Common Aptitude Test", McGraw Hill Publications, 5<sup>th</sup> Edition, 2020
- R3: Arun Sharma. "Logical Reasoning for Common Aptitude Test", McGraw Hill Publications, 6<sup>th</sup> Edition, 2021.

- 1 https://www.indiabix.com/aptitude/questions-and-answers/
- 2 https://www.geeksforgeeks.org/aptitude-questions-and-answers/

Course Code: 23VAT201		itle: TAMILS AND TECHNOLOGY n to all B.E/B.Tech Programmes)					
Course Category: VAC	•	Course Level: Introductory					
L:T:P (Hours/Week) 1: 0:0	Credit: 1	Total Contact Hours: 15	Max Marks:100				

## Pre-requisites

> NIL

## **Course Objectives**

மாணவர்கள் இப்பாடத்தை கற்றலின் மூலம்

- CO.1 நெசவு மற்றும் பானைத் தொழில்நுட்பம், வடிவமைப்பு மற்றும் கட்டிடத் தொழில்நுட்பம், உற்பத்தித் தொழில்நுட்பம், வேளாண்மை மற்றும் நீர்ப்பாசனத் தொழில்நுட்பம் ஆகியன குறித்து அறிந்து கொள்ள இயலும்.
- CO.2 அறிவியல் தமிழ் மற்றும் கணினித் தமிழ் குறித்து அறிந்து கொள்ள இயலும்.

## தமிழரும் தொழில்நுட்பமும்

## அலகு 1 – நெசவு மற்றும் பானைத் தொழில்நுட்பம்

3

சங்க காலத்தில் நெசவுத் தொழில் – பானைத் தொழில்நுட்பம் – கருப்பு சிவப்பு பாண்டங்கள் – பாண்டங்களில் கீறல் குறியீடுகள்

#### அலகு 2 – வடிவமைப்பு மற்றும் கட்டிடத் தொழில்நுட்பம்

3

சங்க காலத்தில் வடிவமைப்பு மற்றும் கட்டுமானங்கள் ஷ சங்க காலத்தில் வீட்டுப் பொருட்களில் வடிவமைப்பு – சங்க காலத்தில் கட்டுமானப் பொருட்களும் நடுகல்லும் – சிலப்பதிகாரத்தில் மேடை அமைப்பு பற்றிய விவரங்கள் – மாமல்லபுரச் சிற்பங்களும், கோவில்களும் – சோழர் காலத்துப் பெருங்கோயில்கள் மற்றும் பிற வழிபாட்டுத் தலங்கள் – நாயக்கர் காலக் கோயில்கள் – மாதிரி கட்டமைப்புகள் பற்றி அறிதல், மதுரை மீனாட்சி அம்மன் ஆலயம் மற்றும் திருமலை நாயக்கர் மஹால் – செட்டிநாட்டு வீடுகள், பிரிட்டிஷ் காலத்தில் சென்னையில் இந்தோ – சாரோசெனிக் கட்டிடக் கலை.

#### அலகு 3 – உற்பத்தித் தொழில்நுட்பம்

3

கப்பல் கட்டும் கலை – உலோகவியல் – இரும்புத் தொழிற்சாலை – இரும்பை உருக்குதல், எஃகு – வரலாற்றுச் சான்றுகளாக செம்பு மற்றும் தங்க நாணயங்கள் – நாணயங்கள் அச்சடித்தல் – மணி உருவாக்கும் தொழிற்சாலைகள் – கல்மணிகள், கண்ணாடி மணிகள் – சுடுமண் மணிகள் – சங்கு மணிகள் – எலும்புத் துண்டுகள் – தொல்லியல் சான்றுகள் – சிலப்பதிகாரத்தில் மணிகளின் வகைகள்.

## அலகு 4 வேளாண்மை மற்றும் நீர்ப்பாசனத் தொழில்நுட்பம்

அணை, ஏரி, குளங்கள், மதகு – சோழர்காலக் குமுழித் தூம்பின் முக்கியத்துவம் – கால்நடை பராமரிப்பு – கால்நடைகளுக்காக வடிவமைக்கப்பட்ட கிணறுகள் – வேளாண்மை மற்றும் வேளாண்மைச் சார்ந்த செயல்பாடுகள் – கடல்சார் அறிவு – மீன் வளம் – முத்து மற்றும் முத்துக் குளித்தல் – பெருங்கடல் குறித்த பண்டைய அறிவு – அறிவுசார் சமூகம்.

## அலகு 5 – அறிவியல் தமிழ் மற்றும் கணினித் தமிழ்

3

3

அறிவியல் தமிழின் வளர்ச்சி – கணினித் தமிழ் வளர்ச்சி – தமிழ் நூல்களை மின் பதிப்பு செய்தல் – தமிழ் மென் பொருட்கள் உருவாக்கம் – தமிழ் இணையக் கல்விக் கழகம் – தமிழ் மின் நூலகம் – இணையத்தில் தமிழ் அகராதிகள் – சொற்குவைத் திட்டம்.

**TOTAL: 15 PERIODS** 

Cours	se Outcomes			
மாண	வா்கள் இப்பாடத்தை கற்றபின்	Cognitive Level		
CO.1	நெசவு மற்றும் பானைத் தொழில்நுட்பம், வடிவமைப்பு மற்றும் கட்டிடத் தொழில்நுட்பம், உற்பத்தித் தொழில்நுட்பம், வேளாண்மை மற்றும் நீா்ப்பாசனத் தொழில்நுட்பம் ஆகியன குறித்து அறிந்து கொள்வாா்கள்.	அறிதல் (Understand)		
CO.2	அறிவியல் தமிழ் மற்றும் கணினித் தமிழ் குறித்து அறிந்து கொள்வாா்கள்.	அறிதல் (Understand)		

## **Course Articulation Matrix**

СО	P01	PO2	PO3	PO4	PO5	PO6	PO7	PO8	PO9	PO10	PO11	PO12	PSO1	PSO2
CO1	-	-	-	-	-	-	-	-	-	-	-	1	-	-
CO2	-	-	-	-	-	-	-	-	-	-	-	1	-	-

High-3; Medium-2; Low-1

## **TEXT - CUM REFERENCE BOOKS**

- 1 தமிழக வரலாறு மக்களும் பண்பாடும் கே.கே.பிள்ளை வெளியீடு. தமிழ்நாடு பாடநூல் மற்றும் கல்வியியல் பணிகள் கழகம்)
- 2. கணினித் தமிழ் முனைவர் இல. சுந்தரம் (விகடன் பிரசுரம்)
- 3. கீழடி வைகை நதிக்கரையில் சங்க கால நகர நாகரிகம் (தொல்லியல் துறை வெளியீடு)
- 4. பொருநை ஆற்றங்கரை நாகரிகம் (தொல்லியல் துறை வெளியீடு
- Social Life of Tamils (Dr.K.K.Pillay) A joint publication of TNTB & ESC and RMRL (in print)
- 6. Social Life of the Tamils The Classical Period (Dr.S.Singaravelu) (Published by: International Institute of Tamil Studies.
- 7. Historical Heritage of the Tamils (Dr.S.V.Subatamanian, Dr.K.D. Thirunavukkarasu) (Published by: International Institute of Tamil Studies).
- 8. The Contributions of the Tamils to Indian Culture (Dr.M.Valarmathi) (Published by: International Institute of Tamil Studies.)
- Keeladi 'Sangam City C ivilization on the banks of river Vaigai' (Jointly Published by: Department of Archaeology & Tamil Nadu Text Book and Educational Services Corporation, Tamil Nadu)
- 10. Studies in the History of India with Special Reference to Tamil Nadu (Dr.K.K.Pillay) (Published by: The Author)
- 11. Porunai Civilization (Jointly Published by: Department of Archaeology & Tamil Nadu Text Book and Educational Services Corporation, Tamil Nadu)
- 12. Journey of Civilization Indus to Vaigai (R.Balakrishnan) (Published by: RMRL) Reference Book.

Course Code: 23VAT201		itle: TAMILS AND TECHNOLOGY n to all B.E/B.Tech Programmes)					
Course Category: VAC	·	Course Level: Introductory					
L:T:P (Hours/Week) 1: 0 :0		Total Contact Hours: 15	Max Marks:100				

## Pre-requisites

> NIL

## **Course Objectives**

The course is intended to:

- 1. Understand Weaving and Ceramic Technology, Design and Construction Technology, Manufacturing Technology, Agriculture and Irrigation Technology.
- 2. Understand the Scientific Tamil & Tamil Computing.

#### TAMILS AND TECHNOLOGY

## **UNIT I WEAVING AND CERAMIC TECHNOLOGY**

3

Weaving Industry during Sangam Age – Ceramic technology – Black and Red Ware Potteries (BRW) – Graffiti on Potteries.

#### UNIT II DESIGN AND CONSTRUCTION TECHNOLOGY

3

Designing and Structural construction House & Designs in household materials during Sangam Age - Building materials and Hero stones of Sangam age - Details of Stage Constructions in Silappathikaram - Sculptures and Temples of Mamallapuram - Great Temples of Cholas and other worship places - Temples of Nayaka Period - Type study (Madurai Meenakshi Temple) - Thirumalai Nayakar Mahal - Chetti Nadu Houses, Indo - Saracenic architecture at Madras during British Period.

## **UNIT III MANUFACTURING TECHNOLOGY**

3

Art of Ship Building - Metallurgical studies - Iron industry - Iron smelting, steel -Copper and gold- Coins as source of history - Minting of Coins – Beads making-industries Stone beads -Glass beads - Terracotta beads -Shell beads/ bone beats - Archeological evidences - Gem stone types described in Silappathikaram.

## UNIT IV AGRICULTURE AND IRRIGATION TECHNOLOGY

Dam, Tank, ponds, Sluice, Significance of Kumizhi Thoompu of Chola Period, Animal Husbandry - Wells designed for cattle use - Agriculture and Agro Processing - Knowledge of Sea - Fisheries – Pearl - Conche diving - Ancient Knowledge of Ocean - Knowledge Specific Society.

## **UNIT V SCIENTIFIC TAMIL & TAMIL COMPUTING**

3

3

Development of Scientific Tamil - Tamil computing - Digitalization of Tamil Books - Development of Tamil Software - Tamil Virtual Academy - Tamil Digital Library - Online Tamil Dictionaries - Sorkuvai Project.

**TOTAL: 15 PERIODS** 

Course Outcomes	Cognitive		
At the end of this course, students will be able to:	Level		
CO.1 Understand Weaving and Ceramic Technology, Design and Construction Technology, Manufacturing Technology, Agriculture and Irrigation Technology.	Understand		
CO.2 Understand the Scientific Tamil & Tamil Computing.	Understand		

## **Course Articulation Matrix**

СО	PO1	PO2	PO3	PO4	PO5	PO6	PO7	PO8	PO9	PO10	PO11	PO12	PSO1	PSO2
CO1	-	-	-	-	-	-	-	-	-	•	-	1	1	•
CO2	-	-	-	-	-	-	-	-	-	-	-	1	-	-

High-3; Medium-2; Low-1

## **TEXT - CUM REFERENCE BOOKS**

- 1 தமிழக வரலாறு மக்களும் பண்பாடும் கே.கே.பிள்ளை வெளியீடு. தமிழ்நாடு பாடநூல் மற்றும் கல்வியியல் பணிகள் கழகம்)
- 2. கணினித் தமிழ் முனைவா் இல. சுந்தரம் (விகடன் பிரசுரம்)
- 3. கீழடி வைகை நதிக்கரையில் சங்க கால நகர நாகரிகம் (தொல்லியல் துறை வெளியீடு
- 4. பொருநை ஆற்றங்கரை நாகரிகம் (தொல்லியல் துறை வெளியீடு
- Social Life of Tamils (Dr.K.K.Pillay) A joint publication of TNTB & ESC and RMRL
   (in print)
- 6. Social Life of the Tamils The Classical Period (Dr.S.Singaravelu) (Published by: International Institute of Tamil Studies.
- 7. Historical Heritage of the Tamils (Dr.S.V.Subatamanian, Dr.K.D. Thirunavukkarasu) (Published by: International Institute of Tamil Studies).
- 8. The Contributions of the Tamils to Indian Culture (Dr.M.Valarmathi) (Published by: International Institute of Tamil Studies.)
- 9. Keeladi 'Sangam City C ivilization on the banks of river Vaigai' (Jointly Published by: Department of Archaeology & Tamil Nadu Text Book and Educational Services Corporation, Tamil Nadu)
- 10. Studies in the History of India with Special Reference to Tamil Nadu (Dr.K.K.Pillay) (Published by: The Author)
- 11. Porunai Civilization (Jointly Published by: Department of Archaeology & Tamil Nadu Text Book and Educational Services Corporation, Tamil Nadu)
- 12. Journey of Civilization Indus to Vaigai (R.Balakrishnan) (Published by: RMRL) Reference Book.

Course Code: 23CHT2	02	Course Title: Environmental Sciences (Common to all B.E/B.Tech Programmes)				
Course Category: Mar	datory N	Course Level: Introductory				
L:T:P(Hours/Week) 1: 0: 0  Credits: 0			Total Contact Hours: 15	Max Marks:100		

The course is intended to impart knowledge on sustainable utilization of natural resources, prevention of pollution, disaster management and environmental issues & public awareness on ecosystem.

Module I 8 Hours

## **Natural Resources**

Role of individual in conservation of natural resources; Equitable use of resources for sustainable lifestyles.

## **Environmental Pollution and Disaster Management**

Role of an individual in prevention of pollution; Disaster management : floods, earthquake, cyclone and landslides.

## **Environmental Ethics and Legislations**

Environmental ethics: Environment Protection Act; Air Act; Water Act; Wildlife Protection Act; Forest Conservation Act; Issues involved in enforcement of environmental legislation.

Module II 7 Hours

#### **Environmental Issues and Public Awareness**

Public awareness - Environment and human health.

## **Environmental Activities**

## (a) Awareness Activities:

- i. Small group meetings about water management, promotion of recycle use, generation of less waste, avoiding electricity waste.
- ii. Slogan making event.
- iii. Poster making event.

## (b) Actual Activities:

- i. Plantation.
- ii. Cleanliness drive.
- iii. Drive for segregation of waste.
- iv. To know about the different varieties of plants.
- v. Shutting down the fans and ACs of the campus for an hour or so.

Course Outcomes	Cognitive Level		
At the end of this course, students will be able to:	oogvo zovo.		
<b>CO 1:</b> Explain the use of natural resources for a sustainable life as an individual in prevention of pollution.	Understand		
<b>CO 2:</b> Apply the environmental ethics and legislations for various environmental issues.	Apply		
<b>CO 3:</b> Create the public awareness on environment and human health as an individual or team through various activity based learning.	Apply		

СО	PO1	PO2	PO3	PO4	PO5	PO6	P07	PO8	PO9	PO10	PO11	PO12
CO1	-	-	-	-	-	-	-	-	-	-	-	-
CO2	3	-	-	-	-	-	3	3	-	-	-	-
CO3	3	-	-	-	-	3	3	-	3	3	-	-

High-3; Medium-2;Low-1

## Text Book(s):

- T1. Benny Joseph, "Environmental Studies", Tata McGraw Hill, New Delhi, 2006.
- T2. Mackenzie Davis and Susan Masten, "Principles of environmental engineering and science", Mc-Graw Hill, 3<sup>rd</sup> Edition, 2014.

## Reference Book(s):

- R1. Trivedi R.K. "Handbook of Environmental Laws, Rules, Guidelines, Compliances and Standards", Vol.I and II, Enviro Media.
- R2. Cunningham, W.P.Cooper, T.H. Gorhani, "Environmental Encyclopedia", Jaico Publishing House, Mumbai, 2001.

- 1. https://onlinecourses.nptel.ac.in/noc23\_hs155/preview.
- 2. https://en.wikipedia.org/wiki/Environmental\_science.



Course Code: 23MAT3	301	Course Title: TRANSFORMS AND PARTIAL DIFFERENTIAL EQUATIONS (CE)					
Course Category: Min	or	Course Level: Introductory					
L:T:P(Hours/Week) : 3:1:0	Credits: 4	Total Contact Hours: 60	Max Marks: 100				

The objective of the course is to equip the students to solve various partial differential equations (PDEs) of different orders, and solving the wave equation and heat conduction problems in one and two dimensions by Fourier series method.

Module I 22+8 Hours

**PARTIAL DIFFERENTIAL EQUATIONS:** Formation of partial differential equations — Solutions of standard types of first order partial differential equations — Lagrange's linear equation -- Linear partial differential equations of second and higher order with constant coefficients of both homogeneous and non-homogeneous types.

**FOURIER SERIES:** Dirichlet's conditions — General Fourier series — Odd and even functions — Half range sine series — Half range cosine series — Parseval's identity — Complex form of Fourier series — Harmonic analysis.

## CLASSIFICATION OF SECOND ORDER LINEAR PARTIAL DIFFERENTIAL EQUATIONS:

Method of separation of variables - Classification of second order linear partial differential

Module II 23+7 Hours

**SOLUTIONS OF ONE-DIMENSIONAL WAVE EQUATION:** Solutions of one-dimensional wave equation by Fourier series method.

**SOLUTION OF ONE AND TWO-DIMENSIONAL HEAT FLOW EQUATION:** One dimensional equation of heat conduction - Steady state solution of two-dimensional equation of heat conduction (Insulated edges excluded), Solution by Fourier series method.

**FOURIER TRANSFORMS:** Fourier transform pair — Fourier sine and cosine transforms — Properties — Transforms of simple functions — Convolution theorem — Parseval's identity.

Course Outcomes	Cognitive
At the end of this course, students will be able to:	Level
<b>CO1:</b> Demonstrate the concept of transform and partial differential equations to civil engineering.	Apply
CO2: Apply Fourier series techniques in solving heat flow and wave equations	Apply
CO3: Determine the solution of first and higher order partial differential equations.	Apply
CO4: Calculate the Fourier transformation for a periodic function.	Apply

СО	PO1	PO2	PO3	PO4	PO5	PO6	PO7	PO8	PO9	PO10	PO11	PO12	PSO1	PSO2
CO1	1	-	-	-	-	-	-	-	-	1	-	-	-	-
CO2	3	-	-	-	-	-	-	-	-	-	-	-	-	-
CO3	2									-	-		-	-
CO4	3	ı	-	-	-	-	ı	-	•	ı	-	-	-	-

High-3; Medium-2; Low-1

# Text Book(s):

- T1. Erwinkreyzig, Advanced Engineering Mathematics, 10<sup>th</sup> edition, John Wiley& Sons, 2015.
- T2. Veerarajan T., "Transforms and Partial Differential Equations", Tata McGraw Hill Education Pvt. Ltd., New Delhi, Second reprint, 2012.
- T3. Ramana B.V., higher Engineering Mathematics, Tata McGraw-Hill, New Delhi, 11th Reprint, 2010.

# Reference Book(s):

- R1. Glyn James, "Advanced Modern Engineering Mathematics", 3<sup>rd</sup> Edition, Pearson Education (2007).
- R2. N. P. Bali and Manish Goyel, A text book of Engineering Mathematics, Laxmi Publication, Reprint, 2008.
- R3. B. S. Grewal, Higher Engineering Mathematics, Khanna Publishers, 36<sup>th</sup> Edition, 2010. 11<sup>th</sup> Reprint, 2010

- 1. http://nptel.ac.in/courses/122107037/19 2
- 2. <a href="http://nptel.ac.in/video.php?subjectIld=108106075">http://nptel.ac.in/video.php?subjectIld=108106075</a>
- 3. https://nptel.ac.in/courses/111103021/

Course Code: 23CE	T301	Course Title: STRENGTH OF MATERIALS				
Course Category: M	ajor	Course Level: Intermediate				
L:T:P(Hours/Week) 3:0:0	Credits: 3	Total Contact Hours: 45	Max Marks: 100			

The course is intended to impart knowledge on the fundamental concepts of stress, mechanism of load transfer in beams, deformation in determinate beams, basic concepts in analysis of indeterminate beams, crippling load in columns and stresses in cylinders

Module I 25 Hours

# SIMPLE AND COMPOUND STRESSES

Stresses in simple and compound bars – Thermal stresses – Elastic constants – Biaxial state of stress – Principal stresses and principal planes – Mohr's circle of stresses – Torsion on circular shafts

#### **BENDING OF BEAMS**

Types of beams and transverse loadings— Shear force and bending moment for simply supported, cantilever and over - hanging beams – Theory of simple bending

### **DEFLECTION OF BEAMS**

Double Integration method – Macaulay's method – Area moment method – Conjugate beam method – Castigliano's theorem

Module II 20 Hours

## **INDETERMINATE BEAMS**

Propped Cantilever and Fixed Beams – Fixed end moments and reactions, slope and deflection for standard cases of loading – Continuous beams – support reactions and moments – Theorem of three moments – Shear Force and Bending Moment Diagrams

#### **COLUMNS**

Middle third rule – Types of columns – Euler's theory – Rankine's formula

#### **CYLINDERS**

Types of cylinders – Thin cylinders – strain under internal pressure – Stresses in thin compound cylinder

Course Outcomes	Cognitive
At the end of this course, students will be able to:	Level
<b>CO1:</b> Apply suitable method to determine the stresses in compound bars, column and cylinders	Apply
CO2: Apply suitable method to calculate the bending and deflection of beams	Apply
CO3:Present pictorial representation of a structural element by applying reverse engineering practices	Apply

СО	PO1	PO2	PO3	PO4	PO5	PO6	PO7	PO8	PO9	PO10	PO11	PO12	PSO1	PSO2
CO1	3	-	-	-	-	-	-	-	-	-	-	-	3	2
CO2	3	-	-	-	-	-	-	-	-	-	-	-	3	2
СОЗ	3	-	-	-	-	-	-	-	3	2	-	-	3	2

High-3; Medium-2;Low-1

# Text Book(s):

- T1. Rajput R.K., "Strength of Materials", S. Chand & Company Pvt. Ltd., New Delhi, Seventh Edition, 2018.
- T2. Bansal R.K., "A Text Book of Strength of Materials", Laxmi Publications (P) Ltd., New Delhi, Sixth Edition, 2018.

# Reference Book(s):

- R1.Timoshenko. S.P. and Young D.H., "Elements of Strength of Materials", Affiliated East-West Press Ltd., New Delhi, 5<sup>th</sup> edition (SI Units), Reprint 2014.
- R2.Kazimi S.M.A, "Solid Mechanics", Tata McGraw-Hill Publishing Co., New Delhi, First Revised Edition, 2017
- R3.Ferdinand P. Beer, E. Russell Johnston Jr., John T. De Wolf and David F. Mazurek "Mechanics of Materials", McGraw Hill Education, New York, Seventh Edition, 2015.

- 1.http://nptel.ac.in/courses/105106116
- 2.http://web.mit.edu/emech/dontindex-build/
- 3.http://www.aboutcivil.org/solid-mechanics.html

Course Code: 23CET302		Course Title: SURVEYING						
Course Category: Major		Course Level: Intermediate						
L:T:P(Hours/Week)	Credits:3	Total Contact Hours: 45	Max Marks: 100					
3: 0: 0								

The course is intended to expose the students to the fundamental concepts of surveying. It introduces students to the influence of various equipments and their applications in measuring distance, areas and volumes.

Module I 23 Hours

## **FUNDAMENTALS OF SURVEYING**

**Surveying:** Classifications and basic principles – Types of surveying – Equipment and accessories for various types of surveying. **Levelling:** Methods of levelling – Booking – Reduction – Curvature and refraction correction – Contouring.

## THEODOLITE SURVEYING AND COMPUTATIONS

Horizontal and vertical angle measurements by Theodolite and Tacheometric surveying – Heights and distances – Trigonometric levelling - Computation of cross sectional areas and volumes – Earthwork calculations – Mass haul diagrams.

#### CONTROL SURVEYING AND ADJUSTMENT

**Horizontal and vertical control:** Methods – Triangulation – Traversing – Gale's table – Trilateration – Concepts of measurements and errors – error propagation and linearization – adjustment methods – least square methods – angles, lengths and levelling network.

Module II 22 Hours

## **MODERN SURVEYING**

**Total Station:** Digital Theodolite, EDM, Electronic field book – Advantages – Parts and accessories – working principle – Observables – Errors - COGO functions – Field procedure and applications.

**GPS**: Advantages – System components – Signal structure – Selective availability and antispoofing – receiver components and antenna – Planning and data acquisition – Data processing – Errors in GPS – Field procedure and applications.

#### **MISCELLANY**

Route Surveying – Reconnaissance – Route surveys for highways and railways– Simple curves – Compound and reverse curves – Transition curves – Setting out different methods of simple curve – Vertical curves. Introduction to Hydrographic and Astronomical surveying.

Course Outcomes	Cognitive
At the end of this course, students will be able to:	Level
CO1: Analyse the principles and methodologies of traditional and modern surveying techniques to evaluate their suitability for different surveying tasks	Apply
CO2: Apply surveying principles and computation techniques to execute and interpret practical surveying tasks	Apply
CO3: Produce a report justifying the chosen surveying method based on the field scenario	Apply

СО	PO1	PO2	PO3	PO4	PO5	PO6	P07	PO8	PO9	PO10	PO11	PO12	PSO1	PSO2
CO1	3	3	-	-	-	-	-	-	-	-	-	-	3	3
CO2	3	-	-	-	-	-	-	-	-	-	-	-	3	3
CO3	3	-	-	-	-	-	-	-	3	2	-	-	-	3

High-3; Medium-2;Low-1

# Text Book(s):

- T1. Punmia B C, "Surveying" vol. 1, vol. 2 and vol 3, Laxmi Publications (P) Ltd., New Delhi, Seventeenth Edition, 2016
- T2. Agor. R, "A Text Book of Surveying and Levelling", Khanna Publishers, Twelfth Edition, 2015
- T3. Duggal R K, "Surveying", Vol I & II, Tata McGraw Hill Publishing Company Ltd., New Delhi, Fourth Edition, 2017

# Reference Book(s):

- R1. Basak N N, "Surveying and Levelling", McGraw Hill Education India, Second Edition, Twelfth reprint, 2017
- R2. R. Subramanian, "Surveying and Levelling", Oxford University Press, Second Edition, 2012.
- R3. Chandra. A.M., "Surveying", New Age International Private Ltd Publishers, Second Edition, 2015.

- 1. http://www.aboutcivil.org/surveying-levelling%20II.html
- 2. https://nptel.ac.in/courses/105107121
- 3. http://www.vssut.ac.in/lecture\_notes/lecture1428642587.pdf

Course Code: 23CE	T304	Cours	se Title: CONCRETE TECHNOLOGY					
Course Category: Ma	ajor		Course Level: Introductory					
L:T:P(Hours/Week) 3:0:0	Credits: 3		Total Contact Hours: 45	Max Marks: 100				

The course is intended to impart knowledge on the concrete ingredients, application of admixtures in concrete, IS method of concrete mix design, mechanical & durability properties of concrete and introduction to special concrete.

Module I 22 Hours

#### **CONCRETE CONSTITUENTS**

Composition of cement - Hydration of cement - Structure of hydrated cement paste - Aggregates- grading requirements as per BIS - Quality of water.

#### **ADMIXTURES**

Chemical admixtures - accelerators, retarders, plasticizers and water retarding admixtures - Mineral admixtures - fly ash, silica fume, ground granulated blast furnace slag and metakaolin - Effects on fresh and hardened properties.

#### **CONCRETE MIX PROPORTIONING**

Mix proportioning - basic considerations - quality control - methods of mix proportioning - IS method of mix design - correction for moisture content and bulking.

Module II 23 Hours

#### PROPERTIES OF CONCRETE

Fresh concrete properties: workability - segregation - bleeding - Hardened concrete properties: compressive, tensile and flexural strength - Creep & shrinkage - Stress-strain curve for concrete - Durability - tests on permeability - Rapid Chloride Permeability Test, Half-cell potentiometer - factors affecting durability - chemical attack on concrete - sulphate, chloride and acid attacks - carbonation - corrosion of steel rebars, corrosion preventive measures.

#### SPECIAL CONCRETES

Properties and applications of light weight concrete - HSC - HPC - FRC - Ferrocement - Polymer Concrete - RMC - Shotcrete- SCC-smart concrete - self healing concrete - light transmitting concrete - porous concrete - aerated concrete - SIFCON - reactive powder concrete - concrete canvas.

Course Outcomes	Cognitive Level
At the end of this course, students will be able to:	
<b>CO 1:</b> Design a concrete mix as per IS codal provisions with the selection of suitable ingredients.	Apply
<b>CO 2:</b> Justify the selection of conventional and special concrete for various applications based on its fresh and hardened properties.	Apply
<b>CO 3:</b> Prepare and exhibit special concrete models using sustainable materials.	Apply

СО	PO1	PO2	PO3	PO4	PO5	PO6	P07	PO8	PO9	PO10	PO11	PO12	PSO1	PSO2
CO1	3	-	-	-	-	-	-	-	-	-	-	-	3	3
CO2	3	-	-	-	-	-	-	-	-	-	-	-	3	-
СОЗ	3	-	-	-	-	-	3	-	3	3	-	-	3	-

High-3; Medium-2; Low-1

# Text Book(s):

- T1. M.S. Shetty and A.K. Jain, "Concrete Technology: Theory and Practice", 8<sup>th</sup>Edition, S Chand Publishing., New Delhi, 2018
- T2. M.L. Gambhir, "Concrete Technology: Theory and Practice", 5<sup>th</sup> Edition, McGraw Hill (India) Private Limited, Noida, 2013.

# Reference Book(s):

- R1. A.R. Santhakumar, "Concrete Technology", 2<sup>nd</sup> Edition, Oxford University Press, New Delhi, 2018.
- R2. Neville A.M "Properties of Concrete", Pearson Education Asia Pvt Ltd., New Delhi, 2012.
- R3. Mehta, P.K., "Concrete: Microstructure, Properties and Materials " 4<sup>th</sup>edition, McGraw Hill (India) Private Limited, Noida, 2013.

- 1.http://nptel.ac.in/courses/105102012/
- 2.http://freevideolectures.com/Course/3357/Concrete-Technology/1

Course Code: 23CEL301	Course Title	e: SURVEYING PRACTICE LABORATORY					
Course Category: Major		Course Level: Intermediate					
L:T:P(Hours/Week) 0: 0: 3	Credits: 1.5	Total Contact Hours: 45	Max Marks: 100				

The course is intended to expose the students to various surveying techniques which are very essential for a Civil Engineering student.

# **List of Experiments:**

- 1. Determination of Pace Value of Surveyor using Chaining and Ranging
- 2. Computation of Included Angle after adjustment of Local Attraction
- 3. Determination of various points RL by Fly and Check levelling using dumpy level.
- 4. Contour Mapping using Grid Levelling
- 5. Determine the Angle Observations by Repetition using Theodolite.
- 6. Establishment of Horizontal Control Points by Traversing.
- 7. Determination of horizontal distance and height difference between two points by Stadia method.
- 8. Preparation of Planimetric Map using Stadia Tacheometry.
- 9. Determination of horizontal distance and height difference between two points by Tangential Tacheometry
- 10. Setting out of foundation using centre line marking
- 11. Determination of locations and distances using hand held GPS and Distomat.
- 12. Determination of area and volume using Total-station.

Course Outcomes	Cognitive Level
At the end of this course, students will be able to:	Levei
<b>CO1.</b> Determine the distance, height, area and volume of boundaries given using a suitable surveying technique	Apply
<b>CO2.</b> Execute marking and prepare a report representing topographic and spatial data	Apply

#### **Course Articulation Matrix**

			•											
СО	PO1	PO2	PO3	PO4	PO5	PO6	P07	PO8	PO9	PO10	PO11	PO12	PSO1	PSO2
CO1	3	-	-	-	3	-	-	-	3	2	-	-	-	3
CO2	3	-	-	-	3	-	-	-	3	2	-	-	-	2

High-3; Medium-2;Low-1

# Reference Book(s):

- R1. Punmia B C, "Surveying" vol. 1, vol. 2 and vol 3, Laxmi Publications (P) Ltd., New Delhi, Seventeenth Edition, 2016
- R2. Agor. R, "A Text Book of Surveying and Levelling", Khanna Publishers, Twelfth Edition 2015
- R3. Surveying Laboratory manual, Department of Civil Engineering, Dr. Mahalingam College of Engineering and Technology, Pollachi.

- 1. http://www.aboutcivil.org/surveying-levelling%20II.html
- 2. http://civil.engineering.webservices.utoronto.ca/Assets/Civil+Engineering+Digital+Assets/
- 3. http://www.nptel.ac.in/courses/105107122/programs/courses/Survey+Camp+Class+Notes.pdf?method=1

Course Code: 23CEL302	Cou	urse Title: MATERIALS TESTING LABORATORY				
Course Category: Major		Course Level: Intermediate				
L:T:P(Hours/Week) 0:0:3	Credits: 1.5	Total Contact Hours: 45	Max Marks: 100			

The course is intended to provide an understanding of the basic properties of construction materials and testing requirements for these materials.

# **List of Experiments:**

Determination of

- 1. Modulus of elasticity for a given metal specimen
- 2. Properties of bricks and blocks
- 3. Physical properties of cement
- 4. Properties of fine aggregates and coarse aggregate
- 5. Torsional strength and modulus of rigidity for a given metal specimen
- 6. Deflection of beam and Verify using Maxwell reciprocal theorem
- 7. Hardness and impact strength for a given specimen
- 8. Spring constant for a given spring specimen
- 9. Slope and deflection of a beam by moment area theorem
- 10. Flexural Rigidity (EI) for a given specimens
- 11. Shear strength of metals (Double Shear test)
- 12. Buckling load for a given end condition of a column

Course Outcomes	Cognitive
At the end of this course, students will be able to:	Level
CO 1: Determine the various properties of materials used in construction	Apply
CO 2: Interpret the results and recommend suitable materials for various applications	Apply

## **Course Articulation Matrix:**

СО	PO1	PO2	PO3	PO4	PO5	PO6	P07	PO8	PO9	PO10	PO11	PO12	PSO1	PSO2
CO 1	3	-	-	-	-	-	-	-	3	-	-	-	3	-
CO 2	3	-	-	-	-	-	-	-	3	-	-	-	3	-

High-3; Medium-2; Low-1

# Reference Book(s):

- R 1. Bansal, R.K., "A Text Book of Strength of Materials", Laxmi Publications (P) Ltd., New Delhi 2010.
- R 2. Timoshenko. S.P. and Young D.H., "Elements of Strength of Materials", Affiliated East-West Press Ltd., New Delhi, 5<sup>th</sup> edition (SI Units), 2012.
- R 3. 19CECN3302 Materials Laboratory Manual.

- 1. <a href="https://sm-nitk.vlabs.ac.in/">https://sm-nitk.vlabs.ac.in/</a>
- 2. <a href="https://eerc01-iiith.vlabs.ac.in/">https://eerc01-iiith.vlabs.ac.in/</a>
- 3. <a href="https://www.youtube.com/c/constructionmaterialtesting">https://www.youtube.com/c/constructionmaterialtesting</a>

Course Code: 23CEI	_303	Course Title: COMPUTER AIDED BUILDING DRAWING LABORATORY						
Course Category: Ma	ajor	Course Level: Introductory						
L:T:P(Hours/Week) 0:0:3	Credits: 1	.5	Total Contact Hours: 45	Max Marks: 100				

The course is intended to impart knowledge on the principles of planning for various buildings by incorporating building bye laws and develop the skill sets required for the drawing of different components of buildings.

## **List of Exercises:**

Preparation of

- 1. Plan, elevation and Section of different types of footing. (Sketch)
- 2. Plan, elevation and section of dog legged staircase and bifurcated staircase. (Sketch)
- 3. Plan, elevation & section of simple building. (Sketch)
- 4. Introduction to CAD commands and drawing of simple objects.
- 5. Plan, elevation and section of types of foundations. (Wall foundation, Column footing Stepped, Combined and Trapezoidal).
- 6. Plan, elevation of dog legged staircase and bifurcated staircase.
- 7. Plan, elevation & section of simple buildings.
- 8. Plan, elevation & section of two BHK residential building with RCC flat roof single storey load bearing structure.
- 9. Plan, elevation & section of two BHK residential building with RCC flat roof single storey framed structure.
- 10. Plan, elevation & section of Commercial building.
- 11. Section of King post & Queen Post for wooden/steel truss.
- 12. New plan for a dream house with proper orientation, scale and norms.

Course Outcomes	Cognitive
At the end of this course, students will be able to:	Level
CO1: Draw the various components of a building manually and by using software	Apply
CO2: Prepare a plan, elevation and section of a residential building using software	Apply

СО	PO1	PO2	PO3	PO4	PO5	PO6	PO7	PO8	PO9	PO10	PO11	PO12	PSO1	PSO2
CO1	3	-	-	-	3	-	-	-	3	2	-	-	-	3
CO2	3	-	-	-	3	-	-	-	3	2	-	-	-	3

High-3; Medium-2;Low-1

# Reference Book(s):

- R1. Rangawala, "A text book of Civil Engineering Drawing (including computer aided building drawing), Charotar publishers, 3rd edition, 2017.
- R2. N. Kumaraswamy & A. Kameswara Rao, "Building Planning and Drawing", Charotar publishers, 9<sup>th</sup> edition, 2023.
- R3. B.P. Verma, "Civil Engineering Drawing & House Planning", Khanna publishers, 13<sup>th</sup> edition, 2023.

Course Code: 23ESL3	01	Course Title:Professional Skills 2: Problem solving skills & Logical Thinking 2 (Common to all B.E/B.Tech Programmes)					
Course Category: SEC	<b>;</b>	Course Level: Introductory					
L:T:P(Hours/Week) 0: 0: 2	Credits: 1	Total Contact Hours:30	Max Marks:100				

The course is intended to enhance the students' numerical, analytical and logical reasoning ability. Also course focus to make learners prepare for various public and private sector exams and placement drives.

Module I 20 Hours

## **Quantitative Ability**

Time and work –Pipes and cisterns- - Time Speed Distance-Problems on Trains-Boats and Streams- Permutation and Combination-Probability, Menstruation- Heights and distance-Logarithms- Clocks and Calendars – Data Sufficiency

Module II 10 Hours

### **Reasoning Ability**

Number & Alpha series- Odd man out-Coding and Decoding-Syllogisms- -Problems on Cubes and Dices- Logical Venn diagram -Visual Reasoning- Element & logical series-Analogies

Course Outcomes	Cognitive Level
At the end of this course, students will be able to:	
CO1: Enhance their problem solving skills & Logical thinking Skills	Apply

#### **Course Articulation Matrix**

СО	PO1	PO2	PO3	PO4	PO5	PO6	P07	PO8	PO9	PO10	PO11	PO12	PSO1	PSO2
CO1	3	-	-	-	-	-	-	-	-	-	-	3	-	-

High-3; Medium-2; Low-1

## Textbook(s):

- **T1:** Dr. R. S. Aggarwal. "Quantitative Aptitude for Competitive Examinations" Sultan Chand & Sons Pvt. Ltd, New Delhi, 2018.
- **T2:** Dr. R. S. Aggarwal. "A Modern Approach to Logical Reasoning", Sultan Chand & Sons Pvt. Ltd, New Delhi, 2018

# Reference Book(s):

- **R1:** R. V. Praveen. "Quantitative Aptitude and Reasoning" 2<sup>nd</sup> Revised Edition, Prentice-Hall of India Pvt.Ltd, 2013
- **R2:** Arun Sharma. "Quantitative Aptitude for Common Aptitude Test", McGraw Hill Publications, 5<sup>th</sup> Edition, 2020
- **R3:** Arun Sharma. "Logical Reasoning for Common Aptitude Test", McGraw Hill Publications, 6<sup>th</sup> Edition, 2021.

- 1 https://www.indiabix.com/aptitude/questions-and-answers/
- 2 https://www.geeksforgeeks.org/aptitude-questions-and-answers/

Course Code: 23VAT301	Course Tit	le: UNIVERSAL HUMAN VALUES 2: UNDERSTANDING HARMONY				
Course Category: VAC		Course Level: Practice				
L:T:P (Hours/Week) 2:1: 0	Credits:3	Total Contact Hours:45	Max Marks:100			

## **Pre-requisites**

Induction Program

# **Course Objectives**

The course is intended to:

- 1. Development of a holistic perspective based on self-exploration about themselves (human being), family, society and nature/existence.
- 2. Strengthening of self-reflection
- 3. Understanding (or developing clarity) of the harmony in the human being, family, society and nature/existence
- 4. Development of commitment and courage to act
- 5. Development of a holistic perspective based on self-exploration about themselves (human being), family, society and nature/existence.

#### Unit I Introduction to Value Education

9 Hours

Need for the Value Education; Self -exploration as the process for value education; Continuous Happiness and Prosperity: A look at basic Human Aspirations; Right understanding: Relationship and Physical Facilities; Happiness and Prosperity: current scenario; Method to fulfill the Basic human aspirations

#### Unit II Harmony in Human Being

9 Hours

Human being as a co-existence of self ('I') and the material 'Body'; needs of Self ('I') and 'Body'; The Body as an instrument of 'I'; Harmony in the self ('I'); Harmony of the self ('I') with body; Sanyam and Swasthya; correct appraisal of Physical needs, meaning of Prosperity in detail. Programs to ensure Sanyam and Swasthya.

#### Unit III Harmony in the Family and Society

9 Hours

Harmony in the Family the basic unit of human interaction; Values in human to human relationship; Trust as the foundational values of relationship; Respect as the right evaluation; Understanding harmony in the society (society being an extension of family); Vision for the universal human order.

#### Unit IV Harmony in the Nature

9 Hours

Understanding the harmony in the Nature Interconnectedness, self-regulation and mutual fulfillment among the four orders of nature; Existence as Co-existence at all levels; Holistic perception of harmony in existence.

#### Unit V Harmony on Professional Ethics

9 Hours

Natural acceptance of human values; Definitiveness of Ethical Human Conduct; Basic for Humanistic Education, Humanistic Constitution and Humanistic Universal Order; Competence in professional ethics; Case study: holistic technologies, management models and production systems; Strategy for transition towards value-based life and profession

Cours	Cognitive					
At the	Level					
CO.1	Reflect on values, aspiration, relationships and hence identify strengths and weaknesses.	Responding				
CO.2	Appraise physical, mental and social wellbeing of self and practice techniques to promote wellbeing.	Responding				
CO.3	CO.3 Value human relationships in family and society and maintain harmonious relationships.					
CO.4	Respect nature and its existence for survival and sustainable of all life forms and hence practice conservation of nature	Valuing				
CO.5	Appreciate ethical behaviour as a result of value system in personal and professional situations	Receiving				

СО	PO1	PO2	PO3	PO4	PO5	PO6	PO7	PO8	PO9	PO10	PO11	PO12	PSO1	PSO2
CO1	-	-	-	-	-	-	1	2	2	-	-	2	-	-
CO2	-	-	-	-	-	1	2	2	2	1	-	2	-	-
CO3	-	-	-	-	-	2	2	2	2	1	-	2	-	-
CO4	-	-	-	-	-	2	2	2	2	-	-	2	-	-
CO5	-	-	-	-	-	1	2	2	2	-	-	2	-	-

High-3; Medium-2;Low-1

# Text Book(s):

T1. Human Values and Professional Ethics by R R Gaur, R Sangal, G P Bagaria, Excel Books, New Delhi, 2010.

# Reference Book(s):

- R1. Jeevan Vidya: Ek Parichaya, A Nagaraj, Jeevan Vidya Prakashan, Amarkantak, 1999.
- R2. Human Values, A.N. Tripathi, New Age Intl. Publishers, New Delhi, 2004.
- R3. The story of stuff, Annie Leonard, Free Press, New York 2010.

- 1. https://aktu.ac.in/hvpe/ResourceVideo.aspx
- 2. http://hvpenotes.blogspot.com/
- 3. https://nptel.ac.in/courses/109/104/109104068/



Course Code: 23CET401 Cou			ırse Title: STRUCTURAL AN	NALYSIS I
Course Category: Ma	jor		Course Level: Intermediate	е
L:T:P(Hours/Week) 3:0:0	Credits:3		Total Contact Hours:45	Max Marks: 100

The course is indented to impart knowledge on the concepts of virtual work to determine the deflection of trusses, frames and beams and to determine the bending moment and shear force for the determinate and indeterminate structures.

Module I 25 Hours

**DEFLECTION OF STRUCTURES:** Deflection of determinate structures - Principle of Virtual work – Deflection of determinate plane trusses, beams and rigid plane frames.

**SLOPE DEFLECTION METHOD:** analysis of determinate and indeterminate structures (beam and frame) – Settlement of supports - sway.

**MOMENT DISTRIBUTION METHOD:** analysis of determinate and indeterminate structures (beam and frame) - settlement of supports - sway.

Module II 20 Hours

**FLEXIBILITY MATRIX METHOD:** flexibility coefficients - flexibility matrix - analysis of determinate and indeterminate structures (beam and frame) – Analysis of pin jointed plane frames (truss).

**STIFFNESS MATRIX METHOD:** stiffness coefficients - stiffness matrix - analysis of determinate and indeterminate structures (beam and frame) – Analysis of pin jointed plane frames (truss).

Course Outcomes	Cognitiv e Level
At the end of this course, students will be able to:	e Levei
CO1: Calculate the bending moment, shear force and deflection of statically determinate and indeterminate structures by force methods	Apply
CO2: Calculate the bending moment and shear force of statically determinate and	Apply
indeterminate structures by displacement methods	Дрріу
CO3: Prepare a comparative study report on various methods of analysis of a structure	Apply

## **Course Articulation Matrix**

СО	PO1	PO2	PO3	PO4	PO5	PO6	PO7	PO8	PO9	PO10	PO11	PO12	PSO1	PSO2
CO1	3	-	-	-	-	-	-	-	-	-	-	-	3	-
CO2	3	-	-	-	-	-	-	-	-	-	-	-	3	-
CO3	3	-	-	-	-	-	-	-	3	2	-	-	3	-

High-3; Medium-2;Low-1

# Text Book(s):

- T1. Vaidyanathan R, Perumal P, "Structural Analysis Vol. 1", Fourth Edition, Laxmi Publications (P) Ltd., New Delhi, 2019.
- T2. Bhavikatti S S, "Structural Analysis", Fourth Edition, Vikas Publishing House (P) Ltd., New Delhi, 2021.

# Reference Book(s):

- R1.Timoshenko S P and Young D H, "Theory of Structures", Second edition, McGraw Hill Publishing Int Ltd., 1965.
- R2. Punmia B C, Ashok Kumar Jain, Arun Kumar Jain, "Theory of Structures", Thirteenth Edition, Laxmi Publications (P) Ltd., New Delhi, 2017
- R3. Hibbler R C, "Structural Analysis", Tenth Edition, Pearson Education, 2022.

- 1.http://nptel.ac.in/courses/105/105/105105166/
- 2. https://www.udemy.com/course/structural-analysis-i/?couponCode=NVDPRODIN35
- 3. https://courses.structure.education/courses/structural-analysis-i

Course Code: 23CE	Г402	Course Title: HIGHWAY ENGINEERING			
Course Category: M	ajor	Course Level: Intermediate			
L:T:P(Hours/Week) 3: 0: 0	Credits:3	Total Contact Hours: 45	Max Marks: 100		

The course aims to impart the knowledge on concept and design of highway geometrics, properties and testing of highway materials and design, evaluation and maintenance of highway pavement.

Module I 22 Hours

#### **HIGHWAY ALIGNMENT**

Modes of transportation - Highway development in India - Highway alignment: Factors controlling the alignment, horizontal and vertical profile - Engineering surveys for Highway alignment.

#### **HIGHWAY ELEMENTS**

Cross sectional elements of highway - Super elevation: Problems on super elevation - Sight distance: types, calculation of sight distance – Types of gradient – Types of curves, extra widening, problems on horizontal curves and vertical curves.

### **HIGHWAY CONSTRUCTION MATERIALS**

Characteristics and properties of sub grade soil, aggregates and bitumen - Modern materials used in highway construction: Polymer modified bitumen, Geo-Textiles and Geo-Membrane.

Module II 23 Hours

### TESTS ON HIGHWAY CONSTRUCTION MATERIALS

Testing of sub grade soil: CBR Test, specific gravity test, proctor compaction test - Testing of aggregates: impact test, abrasion test, crushing strength test, specific gravity and water absorption test - Testing of bitumen: penetration test, ductility test, softening point test, viscosity test, flash and fire point test.

#### HIGHWAY PAVEMENT DESIGN

Types of pavements – Elements of pavement - Factors for pavement design - Design of flexible pavement (as per IRC: 37- 2018) - Design of rigid pavement (as per IRC:58- 2015) - Construction practice of flexible and concrete pavement – Pavement failures.

## **HIGHWAY MAINTENANCE**

Highway drainage - Evaluation of pavements - Highway maintenance - Special repairs for highway pavement - Detailed Project Report (DPR).

Course Outcomes	Cognitive Level
At the end of this course, students will be able to:	
CO1 Calculate the geometric design elements of a highway.	Apply
CO2 Design flexible and rigid pavement with suitable highway construction materials as per the IRC codes.	Apply
CO3 Prepare a case study report on pavement failure and suggest suitable mitigation measures.	Apply

СО	PO1	PO2	PO3	PO4	PO5	PO6	PO7	PO8	PO9	PO10	PO11	PO12	PSO1	PSO2
CO1	3	-	-	-	-	-	-	-	-	-	-	-	2	-
CO2	3	-	-	-	-	-	-	-	-	-	-	-	2	-
СОЗ	-	-	-	-	-	-	-	-	3	2	-	-	2	-

High-3; Medium-2;Low-1

# Text Book(s):

- T1. Khanna, S. K. and Justo, C.E.G., Highway Engineering, Nem Chand & Bros, 10th Edition 2017, Roorkee.
- T2. Kadiyali, L.R., Highway Engineering, Khanna Publishers, 1st edition, 2018, Delhi.

# Reference Book(s):

- R1. IRC:37 2018, Guidelines for the Design of Flexible Pavements, Indian Roads Congress, New Delhi.
- R2. IRC:58 2015, Guidelines for the Design of Plain Jointed Rigid Pavements for Highways (Fourth Revision), Indian Roads Congress, New Delhi.

- 1. <a href="https://onlinecourses.nptel.ac.in/noc22\_ce94">https://onlinecourses.nptel.ac.in/noc22\_ce94</a>
- 2. <a href="https://www.civil.iitb.ac.in/~vmtom/nptel/401\_lnTse/web/web.html">https://www.civil.iitb.ac.in/~vmtom/nptel/401\_lnTse/web/web.html</a>

Course Code: 23CET403		Course Title: WATER SUPPLY ENGINEERING			
Course Category: Major			Course Level: Inte	rmediate	
L: T: P(Hours/Week) 3:0:0	Credits: 3		Total Contact Hours: 45	Max Marks:100	

The course is intended to explain the sources of drinking water supply systems and its quality, describe the conveyance systems for the water supply, describe the primary methods for water treatment, outline the advanced methods invoked in the treatment of water, design the water distribution networks for buildings.

Module I 23 Hours

## PLANNING FOR WATER SUPPLY SYSTEM

Public water supply system: Planning – Objectives – Design period – Population forecasting – water demand – Sources of water and their characteristics – Surface and ground water – impounding reservoir – well hydraulics – Development and selection of source – Water quality – characterization and standards – Impact of climate change

#### **CONVEYANCE SYSTEM**

Water supply – Intake structures – functions and drawings – Pipes and conduits for water – pipe materials – Hydraulics of flow in pipes – Transmission main design – Laying, jointing and testing of pipes – Types and capacity of pumps – Selection of pumps and pipe materials

# **WATER TREATMENT**

Objectives – Unit operations and processes – Principles, functions, design and drawing of chemical feeding, flash mixers, flocculators, sedimentation tanks and sand filters – Disinfection – Residue management – Construction, operation and maintenance aspects of water treatment plants

Module II 22 Hours

## ADVANCED WATER TREATMENT

Principles and functions of aeration – Iron and manganese removal, defluoridation and mineralization – Water softening – Desalination – Membrane systems – Recent advancements

#### WATER DISTRIBUTION AND SUPPLY TO BUILDINGS

Requirements of water distribution – Components- Service reservoirs – Functions and drawings - Network design – Economics – Analysis of distribution networks – Appurtenances – Operation and maintenance – Leakage detection – Methods, principles of design of water supply in buildings – House service connection – Fixtures and fittings – Systems of plumbing

Course Outcomes	Cognitive Level
At the end of this course, students will be able to:	
CO1: Design and draw conveyance systems and treatment	Apply
processes for the water supply	

CO2: Suggest suitable water distribution network as per the	Apply
requirements of the community	
CO3: Prepare a comparative study report on various water treatment	Apply
methods	

СО	PO1	PO2	PO3	PO4	PO5	P06	P07	PO8	PO9	PO10	PO11	PO12	PSO1	PSO2
CO1	3	-	-	-	-	-	-	-	-	-	-	-	3	-
CO2	3	-	-	-	-	-	-	-	-	-	-	-	3	-
CO3	3	-	-	-	-	-	-	-	3	2	-	-	3	-

High-3; Medium-2; Low-1

# Text Book(s):

T1. Garg, S.K., "Environmental engineering" volume 1, Kanna publishers, New Delhi, 2005. T2. Modi, P.N., "Water supply engineering" volume 1, Standard book house, New Delhi, 2005.

# Reference Book(s):

- R1. Punmia, B.C., Jain, A.K., Jain, A.K., "Water supply engineering", Lakshmi publications Pvt Limited, New Delhi, 2005.
- R2. Government of India manual on "Water supply and treatment", CPHEEO, Ministry of Urban Development, New Delhi, 2003.
- R3. Syed, R.Q., Motley, E.M., Zhu, G., "Water works engineering planning design and operation", Prentice Hall of India Private limited, New Delhi, 2006.

#### Web References:

1. http://nptel.ac.in/courses/105104102/

Course Code: 23CE	Г404	Course Title: REMOTE SENSING AND GIS					
Course Category: M	ajor	Course Level: Intermediate					
L:T:P(Hours/Week) 3: 0: 0	Credits:3	Total Contact Hours: 45	Max Marks: 100				

The course is intended to expose the students to the fundamental concepts of Remote Sensing and GIS. It introduces students to the influence of various sensors and their data applications in various fields of engineering.

Module I 23 Hours

#### PHYSICS OF REMOTE SENSING

Introduction of Remote Sensing – Electro Magnetic Spectrum, Physics of Remote Sensing – Effects of Atmosphere Scattering – Different types – Absorption – Atmospheric window – Energy interaction with surface features – Spectral reflectance of vegetation, soil ,and water – atmospheric influence on spectral response patterns.

#### BASICS OF SENSORS AND PLATFORM CONCEPTS

Passive and Active sensors – Across track and along track scanners – Multi spectral scanners and thermal scanners - Types of platforms – PSLV and GSLV – Resolution – Spatial, Spectral, Radiometric and temporal resolutions – Pay load description of LANDSAT, SPOT, IRS, INSAT, IKONOS, QUICKBIRD, CHANDRAYAAN, MANGALYAAN.

#### **IMAGE PROCESSING**

Data Products – image interpretation types – basic elements of image interpretation – visual interpretation keys – Digital Image Processing – Pre-processing – image enhancement techniques – multispectral image classification – Supervised and unsupervised.

Module II 22 Hours

## INTRODUCTION TO GEOGRAPHIC INFORMATION SYSTEM

Introduction – Maps – Map projections – types of map projections – GIS definition – components of GIS – standard GIS software's – Data type – Spatial and non-spatial data – measurement scales – Input and Output devices – Analysis Tools.

#### DATA ENTRY, STORAGE AND ANALYSIS

Data models – vector and raster data – data compression – data input by digital and analog methods – attribute data analysis – integrated data analysis – Modeling in GIS – Different case studies in Remote Sensing and GIS applications

Course Outcomes	Cognitive Level
At the end of this course, students will be able to:	
CO1: Apply the principles of remote sensing to interpret the spectral	Apply
reflectance characteristics of various surface features, sensors and	

platforms	
CO2: Apply image processing techniques to interpret the remote sensing data using GIS	Apply
CO3: Produce a report integrating remote sensing and GIS tools to analyse and map surface features	Apply

СО	PO1	PO2	PO3	PO4	PO5	PO6	P07	PO8	PO9	PO10	PO11	PO12	PSO1	PSO2
CO1	3	-	-	-	-	-	-	-	-	-	-	1	2	-
CO2	3	-	-	-	-	-	-	-	-	-	-	1	2	
CO3	3	3	-	-	3	2	2	-	-	2	-	-	2	-

High-3; Medium-2;Low-1

# Text Book(s):

- T1. Thomas Lillesand, Ralph W. Kiefer, Jonathan Chipman, "Remote Sensing and Image Interpretation", John Willey and Sons (Asia) Pvt. Ltd., New Delhi, Seventh Edition, 2015.
- T2. Anjireddy. M., "Remote Sensing and Geographical Information Systems: An Introduction, BS Publications", Fourth Edition, 2014.
- T3. Basudeb Bhatta, Remote Sensing and GIS, Oxford University Press, New Delhi, Third Edition, 2020

### Reference Book(s):

- R1. Victor Mesev, "Integration of GIS and Remote Sensing", John Wiley and Sons Ltd., First Edition, 2008.
- R2. Dr. S. Kumar, "Basics of Remote Sensing and GIS", Laxmi Publications, First Edition, 2006.
- R3. Chandra. A. M, Ghosh. S. K., "Remote sensing and Geographical Information System", Alpha Science Publications, Second Edition, 2015

- 1. http://www.wamis.org/agm/pubs/agm8/Paper-1.pdf
- 2. http://ags.geography.du.ac.in/Study%20Materials\_files/Punyatoya%20Patra\_AM.pdf
- 3. http://hydrologie.org/hsj/410/hysj\_41\_04\_0593.pdf
- 4. http://www.wiley.com/legacy/wileychi/gis/Volume1/BB1v1\_ch14.pdf
- 5. http://gis-lab.info/docs/books/aerial-mapping/cr1557\_15.pdf

Course Code: 23CET405	_	Course Title: FLUID MECHANICS AND HYDRAULICS ENGINEERING				
Course Category: Major		Course Level: Intermediate				
L:T:P(Hours/Week) 3:1:0	Credits: 4	Total Contact H 60	ours:	Max Marks:100		

The course is intended to introduce the concepts of static pressure, buoyant force and metacentric height; Know the flow properties through velocity potential function and stream function; Apply the Bernoulli's theorem for pipe flow; Understand the major and minor losses in pipe flow; Study the principles of most economical channel section; Impart knowledge on dimensional and model analysis.

Module I 30 Hours

### FLUID PROPERTIES AND FLUID STATICS

**Fluid:** Definition, distinction between solid and fluid – Units and dimensions – Properties of fluid.

**Fluid statics:** Concepts of fluid static pressure, absolute and gauge pressure – Pressure measurements using manometers and pressure gauges – Forces on planes: centre of pressure – Buoyancy – Metacentric height – Floatation

## FLUID KINEMATICS AND DYNAMICS

**Fluid kinematics:** Flow visualisation – Lines of flow – Types of flow – Velocity field and acceleration – Continuity (one dimensional and three dimensional form) – stream function – velocity potential function

**Fluid dynamics:** Euler's equation along a streamline – Bernoulli's equation – Applications – Venturimeter, Orificemeter

#### **FLOW THROUGH PIPES**

Flow through pipes: Darcy Weisbach equation – Friction factor – Moody's diagram – Major and minor losses of flow in pipes – Pipes in series and in parallel – Boundary layer concept: Types of boundary layer thickness

Module II 30 Hours

## FLOW THROUGH OPEN CHANNELS

Types of open channels – Types of Flow – Fundamental equations – Chezy equation, Manning equation – Velocity distribution in open channel – Most economical channel section for uniform flow (Rectangular and Trapezoidal) – Specific energy and specific force – Hydraulic jump

#### **DIMENSIONAL ANALYSIS AND MODEL STUDIES**

Fundamental dimensions – Dimensional homogeneity – Rayleigh's method and Buckingham pi-theorem – Dimensionless parameters – Similitude and model studies – Distorted models

Course Outcomes	Cognitive Level
At the end of this course, students will be able to:	
CO1: Calculate the characteristics of fluid at rest and in motion	Apply

CO2: Determine the relationship between various fluid parameters by dimensional and model analysis	Apply
CO3: Demonstrate a model showing the various characteristics of fluid flow	Apply

СО	PO1	PO2	PO3	PO4	PO5	PO6	P07	PO8	PO9	PO10	PO11	PO12	PSO1	PSO2
CO1	3	-	-	-	-	-	-	-	-	-	-	-	3	-
CO2	3	-	-	-	-	-	-	-	-	-	-	-	3	-
СОЗ	3	-	-	-	-	-	-	-	3	2	-	-	3	-

High-3; Medium-2; Low-1

## Text Book(s):

- T1. Bansal, R.K., "Fluid mechanics and hydraulic machines", Laxmi Publications Ltd, New Delhi, 2010.
- T2. Rajput, R.K., "A text book of fluid mechanics", S. Chand Publishing, 2019.
- T3. Subramanya, K., "Flow in open channels", Tata McGraw Hill Publishing Company Ltd, New Delhi, 2015.

# Reference Book(s):

- R1. Ven Te Chow, "Open Channel hydraulics", Tata McGraw Hill Book company Ltd, New Delhi, 2009.
- R2. Modi, P.N., Seth, S.M., "Hydraulics and Fluid Mechanics", Standard book house, New Delhi, 2019.
- R3. Srivastava, R., "Flow through open channels", Oxford University Press, New Delhi, 2007.

- 1. http://nptel.ac.in/courses/105103095
- 2. <a href="http://www.vidhyarthiplus.com/vp/Thread-ME2204-Fluid-Mechanics-and-Machinery-Lecture-Noes-2013-Edition#.VxG4X">http://www.vidhyarthiplus.com/vp/Thread-ME2204-Fluid-Mechanics-and-Machinery-Lecture-Noes-2013-Edition#.VxG4X</a> 1971U
- 3. http://www.et.byu.edu/~2014/che374/lectureNotes/lectureNotes.html

Course Code: 23CE	L401	Cou	urse Title: CONCRETE AND HIGHWAY ENGINEERING LABORATORY					
Course Category: M	ajor		Course Level: Intermediate					
L:T:P(Hours/Week) 0:0:3	Credits: 1.	5	Total Contact Hours: 45	Max Marks: 100				

The course is intended to impart knowledge on preparing concrete mix design; testing the fresh and hardened properties of concrete; workability and flowability tests on SCC; finding the properties of bitumen and binder content of asphalt mix.

# **List of Experiments:**

- 1. Preparation of concrete mix using IS method.
- **2.** Preparation of concrete mix using ACI method.
- **3.** Determination of workability of concrete.
- **4.** Determination of compressive, split tensile and flexural strength of hardened concrete.
- **5.** Determination of modulus of elasticity of concrete.
- **6.** Determination of strength & quality of concrete using NDT.
- 7. Determination of workability of self-compacting concrete.
- **8.** Determination of specific gravity of bitumen.
- **9.** Determination of softening point of bitumen.
- 10. Determination of ductility of bitumen.
- **11.** Determination of flash and fire point of bitumen.
- **12.** Determination of binder content of asphalt mix using binder recovery extraction test.

Course Outcomes	Cognitive
At the end of this course, students will be able to:	Level
CO1: Design a concrete mix as per IS standards and determine the fresh and hardened properties of concrete.	Apply
CO2: Determine the properties of bitumen and optimal content of bitumen for a bituminous mix.	Apply

СО	PO1	PO2	PO3	PO4	PO5	PO6	P07	PO8	PO9	PO10	PO11	PO12	PSO1	PSO2
CO1	3	-	-	-	-	-	-	-	3	3	-	-	3	-
CO2	3	-	-	-	-	-	-	-	3	3	-	-	3	-

High-3; Medium-2; Low-1

# Reference Book(s):

- R1. M.S. Shetty and A.K. Jain, "Concrete Technology: Theory and Practice", 8<sup>th</sup> Edition, S Chand Publishing., New Delhi, 2018.
- R2. S.K. Khanna, C.E.G Justo and A. Veeraragavan, "Highway Engineering", Revised 10<sup>th</sup> Edition, Nem Chand & Bros, Uttarakhand, 2017.
- R3. 23CEL401 Concrete and Highway Engineering Laboratory Manual.

Course Code: 23CEL402			Course Title: FLUID MECHANICS AND HYDRAULICS ENGINEERING LABORATORY					
Course Category: Major			Course Level: Intermediate					
L:T:P(Hours/Week) :: 0:0:3	ek) Credits:1.5		Total Contact Hours:45	Max Marks:100				

The course is intended to provide hands-on experience of the application of flow measuring devices and performance characteristics of pumps and turbines.

## **List of Experiments:**

- 1. Determination of metacentric height of a floating body
- 2. Classification of flow based on Reynolds number
- 3. Verification of Bernoulli's theorem
- 4. Measurement of flow using venturi meter and orifice meter
- 5. Measurement of flow through orifice
- 6. Determination of friction factor of various pipe materials
- 7. Determination of losses of different pipe fittings
- 8. Measurement of flow through notches
- 9. Measure the performance of centrifugal pump
- 10. Measure the performance of reciprocating pump
- 11. Measure the performance of Kaplan turbine
- 12. Measure the performance of Pelton Wheel turbine

# **Demonstration on:**

- 1. Multistage centrifugal pump
- 2. Francis turbine
- 3. Submersible pump

Course Outcomes	Cognitive Level
At the end of this course, students will be able to:	
CO 1: Investigate the flow characteristics of fluids	Apply
CO 2: Determine the efficiency of hydraulic machines and draw characteristic curves	Apply

СО	PO1	PO2	PO3	PO4	PO5	PO6	P07	PO8	PO9	PO10	PO11	PO12	PSO1	PSO2
CO1	3	-	-	-	-	-	-	-	3	3	-	-	3	-
CO2	3	-	-	-	-	-	-	-	3	3	-	-	3	-

R 1. R.K. Rajput., "A textbook of hydraulic machines", S. Chand Publishing, New Delhi, 2019. R 2. R.K. Bansal, "Fluid mechanics and hydraulic machines", Laxmi Publications Ltd, New Delhi, 2010.

R 3. 23CEL402 – Fluid Mechanics and Hydraulics Engineering Laboratory Manual, Dr. MCET.

- 1. https://me.iitp.ac.in/Virtual-Fluid-Laboratory/
- 2. https://fm-nitk.vlabs.ac.in/

Course Code: 23ESL4	01	Course Title Professional Skills 3 : Professional Development and Etiquette (Common to all B.E/B.Tech Programmes)					
Course Category: SEC	<b>:</b>	Course Level: Introductory					
L:T:P(Hours/Week) 0: 0: 2	Credits: 1	Total Contact Hours:30	Max Marks:100				

The course is intended to cultivate students' appropriate etiquette across various personal and professional contexts, fostering professionalism and effective communication.

Module I 15 Hours

### **Emotional Intelligence**

Intrapersonal Skill: Goal Setting- Self-management- Emotional Intelligence: Understanding & Developing El for Effective Communication and Relationships – Enhancing Social Skills

### **Professional Development**

Introduction to Professional Development - Career State Assessment - Set Career Goals-Stay on Industry Trends - Self & Lifelong learning - Creativity - Problem Solving Skills - Strong Fundamentals - Using/ Creating Opportunities - Work & Life Balancing - Revisiting Goals

#### **Teamness and Interpersonal skills**

Paraphrasing: Techniques for Active Listening -Paraphrasing as a Tool for Effective Understanding and Communication – Collaboration and Team Building: Building Trust and Rapport - Self-paced learning.

Module II 15 Hours

#### **Effective Communication**

Effective Verbal Communication - Assertive Communication - Elements of Effective Communication - Barriers to Effective Communication - Persuasion Skills - Effective Presentation: Oral and visual presentation - Drafting formal reports.

#### **Professional Etiquette**

Introduction - Types of professional Etiquette- Personal Grooming: Importance of Personal Grooming in Professional Settings- Dress Codes and Professional Appearance Guidelines-Body language - Social - Email - Telephonic - Dining - Classroom - Business.

#### **Activities:**

- Emotional Intelligence: Scenario based role play, Debate
- Paraphrasing: Listening, Reading
- Effective Presentation:
  - o Oral Presentation: Self-Introduction, JAM, Extempore speech
  - o Visual presentation: Email Writing, Power Point Presentation, Vlog
- Professional Etiquette: Demonstrate required Professional Etiquette in all the above activities.

Course Outcomes	Cognitive Level
At the end of this course, students will be able to:	
CO1: Communicate effectively and exhibit Professional etiquettes in various social	Apply
forums.	

СО	PO1	PO2	PO3	PO4	PO5	PO6	P07	PO8	PO9	PO10	PO11	PO12	PSO1	PSO2
CO1	-	-	-	1	-	-	-	2	2	3	-	1	-	-

High-3; Medium-2; Low-1

## Textbook(s):

- **T1**. Sabina Pillai, Agna Fernandez, "Soft Skills & Employability Skills", Cambridge University Press 2018
- **T2.** Peggy Post &Peter Post, "The Etiquette Advantage in Business: Personal Skills for Professional Success", 2nd edition (May 3, 2005), William Morrow.

# Reference Book(s):

- R1. Ashraf Rizvi, "Effective Technical Communication" 2<sup>nd</sup> Edition, McGraw-Hill India, 2018
- **R2.** Maithry Shinde, Jyotsna Sreenath, "Life Skills & Personality Development", Cambridge University Press 2022

- 1. https://www.indeed.com/career-advice/career-development/etiquette-at-work
- 2. https://www.skillsyouneed.com/interpersonal-skills.html

Course Code: 23CEC011		Course Title: SURVEY CAMP					
Course Category: Major		Course Level: Intermediate					
L:T:P (Hours/Week) 0:0:0	Credits: 1	Total Contact Hours: 1 week	Max Marks: 100				

The course is intended to provide practical knowledge for implementation of different survey works using modern surveying instruments.

# **List of Experiments:**

# 1. Preparation of Topographic Map

- a. Reconnaissance Survey for selection of Control Framework, Observation Stations
- b. Establishment of Horizontal Control Network (Traversing and Triangulation methods)
- c. Establishment of Vertical Control Network using Level Net
- d. Adjustment of Weighted Observations
- e. Measurement of Coordinates (X,Y and Z) of Features
- f. Preparation of Topographic Map using CAD software

# 2. Setting out work and Computation work.

- a. Setting out simple Road curve by linear method (Degree of Curve: 1 20°)
- b. Setting out simple Railway curve by Instrument method (Degree of Curve: 1 5°)
- c. Spread Footing Foundation marking for residential building.
- d. Column Footing Foundation marking for commercial / industrial building.
- e. Cut and fill volume calculation using profile levelling and Cross sectioning.

Course Outcomes	Cognitive
At the end of this course, students will be able to:	Level
<b>CO1.</b> Execute topographic survey techniques to observe and process field data for map creation.	Apply
CO2. Prepare a comprehensive topographic map using software.	Apply

#### **Course Articulation Matrix**

СО	PO1	PO2	PO3	PO4	PO5	PO6	P07	PO8	PO9	PO10	PO11	PO12	PSO1	PSO2
CO1	3	-	-	-	3	-	-	-	3	3	-	-	-	3
CO2	3	3	3	3	3	-	-	-	3	3	-	-	-	3



Course Code: 23CE	T501	Course Title:	Course Title: STRUCTURAL ANALYSIS II					
Course Category: M	ajor		Course Level: INTERMEDIATE					
L:T:P(Hours/Week) 3:0:0	Credits:3		Total Contact Hours: 45	Max Marks: 100				

The course is intended to impart knowledge on the analysis of influence lines for beams, arches and cables and explore plastic analysis to understand structural behavior and load distribution effectively.

Module I 25 Hours

#### INFLUENCE LINES FOR DETERMINATE AND INDETERMINATE BEAMS

Influence lines for reactions in statically determinate beams - Influence lines for shear force and bending moment - Calculation of critical stress resultants due to concentrated and distributed moving loads - absolute maximum bending moment - Muller Breslau's principle (propped cantilever, continuous beams (Redundancy restricted to one), and fixed beams).

#### **ARCHES**

Arches - Types of arches - Analysis of three hinged, two hinged and fixed arches - Parabolic and circular arches - Settlement and temperature effects.

Module II 20 Hours

### **CABLES AND SUSPENSION BRIDGES**

Equilibrium of cable - length of cable - anchorage of suspension cables - stiffening girders - cables with three hinged stiffening girders - Influence lines for three hinged stiffening girders.

#### PLASTIC ANALYSIS

Plastic theory - Statically indeterminate structures - Plastic moment of resistance - Plastic modulus - Shape factor - Load factor - Plastic hinge and mechanism - collapse load - Static and kinematic methods - Upper and lower bound theorems - Plastic analysis of indeterminate beams and frames.

Course Outcomes	Cognitive
At the end of this course, students will be able to:	Level
<b>CO1:</b> Apply the principles of influence lines to determine reactions, shear forces and bending moments in statically determinate and indeterminate beams.	Apply
<b>CO2:</b> Apply analytical techniques to understand the behavior of three-hinged, two-hinged and fixed arches, cables and suspension bridges under various loads.	Apply
<b>CO3:</b> Prepare a report to provide a comprehensive analysis of the principles and techniques applied to determine the reactions, shear forces and bending moments in various structural systems, along with the behavior of arches, cables and suspension bridges under different loading conditions.	Apply

СО	PO1	PO2	PO3	PO4	PO5	PO6	PO7	PO8	PO9	PO10	PO11	PO12	PSO1	PSO2
CO1	3	-	-	-	-	-	-	-	-	-	-	-	-	-
CO2	3	-	-	-	-	-	-	-	-	-	-	-	-	-
CO3	-	3	-	-	-	-	-	-	3	3	-	-	3	-

High-3; Medium-2;Low-1

# Text Book(s):

- T1. Bhavikatti S.S, Structural Analysis, Vol.1 & 2, Vikas Publishing House Pvt. Ltd., New Delhi 4, 2014.
- T2. Punmia B.C, Ashok Kumar Jain and Arun Kumar Jain, Theory of structures, Laxmi Publications, 2004.
- T3. Dr. Vaidyanathan R & Dr. Perumal P, Structural Analysis Vol.1 & 2, Laxmi Publications, 4<sup>th</sup> edition, 2019.

# Reference Book(s):

- R1. Gambhir M.L, Fundamentals of Structural Mechanics and Analysis, PHI Learning Pvt. Ltd., 2011.
- R2. Vazrani V.N and Ratwani M.M, Analysis of Structures, Vol. II, Khanna Publishers, 2015.
- R3. Negi L.S and Jangid R.S, Structural Analysis, Tata McGraw Hill Publishers, 2004.

# Web References:

- 1. https://archive.nptel.ac.in/courses/105/105/105105109/
- 2.https://archive.nptel.ac.in/courses/105/101/105101086/

Course Code: 23CE	T502	Course Title: GEOTECHNICAL ENGINEERING I					
Course Category: M	ajor		Course Level: Intermediate				
L:T:P(Hours/Week) 3:0:0	Credits: 3		Total Contact Hours: 45	Max Marks: 100			

The course is intended to impart knowledge on understanding of soil properties, classification, and behavior under various loading conditions, enabling them to apply geotechnical principles in the design and analysis of soil related problems.

Module I 22 Hours

#### **INDEX PROPERTIES**

Formation and types of soil – particle behaviour – soil structure – phase relationship – Index properties – classification – BIS classification system – Unified classification system – compaction – laboratory and field tests – factors affecting soil compaction - field compaction methods.

### **EFFECTIVE STRESS AND PERMEABILITY**

Soil water – various forms – capillary rise – effective stress concepts in soil – total, neutral and effective stress distribution in soil – Permeability – Darcy's law – permeability measurement in the laboratory and field. Liquefaction – seepage – two dimensional flow – Laplace equation – Introduction to flow nets – properties and uses.

Module II 23 Hours

### STRESS DISTRIBUTION AND SETTLEMENT

Stress distribution in soil medium – Boussinesq's theory – Use of Newmark influence charts – – Terzaghi's one dimensional consolidation theory – laboratory consolidation test – Components of settlement – Immediate and consolidation settlement – Problems on final and time rate of consolidation.

#### SHEAR STRENGTH

Shear strength of cohesive and cohesionless soils – Mohr-Coulomb failure theory – shear strength parameters – Direct shear, Triaxial compression, Unconfined Compression and Vane shear tests – shear tests based on drainage conditions – pore pressure parameters.

#### SLOPE STABILITY

Slope failures-types, causes and mechanisms – Infinite slopes – Finite slopes – Total and Effective stress analysis – Stability analysis for purely cohesive and c-ø soils- Method of slices – Friction Circle method – Stability number – Slope Protection measures.

Course Outcomes	Cognitive Level		
At the end of this course, students will be able to:	- Cognitive Ecver		
CO 1: Determine the engineering properties and seepage pressure of the soil.	Apply		
CO 2: Evaluate the stress distribution, shear strength and slope stability of the soil.	Apply		
CO 3: Prepare a report of soil properties, shear strength parameters of the locally available soil.	Apply		

СО	PO1	PO2	PO3	PO4	PO5	PO6	P07	PO8	PO9	PO10	PO11	PO12	PSO1	PSO2
CO1	3	-	-	-	-	-	-	-	-	-	-	-	3	-
CO2	3	-	-	-	-	-	-	-	-	-	-	-	3	-
CO3	3	-	-	-	-	-	-	-	2	2	-	-	3	-

High-3; Medium-2;Low-1

# Text Book(s):

- T1. Venkatramaiah. C "Geotechnical Engineering", New Age International (P) Ltd. Publishers, New Delhi, 2019.
- T2. Arora. K. R "Soil Mechanics and Foundation (Geotechnical Engineering)", Standard Publishers Distributors, Nai Sarak, New Delhi, 2020.

- R1. Punmia B.C., Ashok K Jain, Arun K Jian., "Soil Mechanics and Foundations", Laxmi Publications, 17<sup>th</sup> Edition, 2018.
- R2. Varghese P.C. "Foundation Engineering", PHI Learning Private Limited, New Delhi, 2012.
- R3. Murthy V.N.S., "Geotechnical Engineering: Principles and Practices of Soil Mechanics and Foundation Engineering" CBS Publishers and Distributors, New Delhi, 2018.

Course Code: 23CE	T503	Cou	Course Title: Design of Reinforced Concrete Elements					
Course Category: M	ajor		Course Level: Intermediate					
L:T:P(Hours/Week) 3: 0: 0			Total Contact Hours: 45	Max Marks: 100				

The course is indented to impart knowledge on the design concepts of beam, slab, staircase, column and footings.

Module I 25 Hours

#### Introduction

Introduction to R.C structures – Review of basic material properties - Concrete and Reinforcing steel. Demands on structural elements - Design philosophies - Working stress method (WSM), Ultimate load method (ULM), Limit state method (LSM). Behavior in Flexure, Shear and Torsion, design for bond - development length, splicing, curtailment. Serviceability requirements.

# **Design of Beam and Slab**

Design of Beams using Limit State Method - singly and doubly reinforced rectangular and flanged sections. Design for shear - Modes of shear failure - shear reinforcement - Design for Torsion - Overview of design for combined actions (torsion- shear-axial-flexure).

Analysis and design of cantilever, one way, two way and continuous slabs subjected to uniformly distributed load for various boundary conditions- Types of Staircases – Design of dog-legged Staircase – Introduction to Flat Slab – Preparation of Design sheets for different structural elements.

Module II 20 Hours

# **Design of Column**

Design of Compression Members: effective length, short columns subject to axial compression with and without uniaxial / biaxial eccentricities. Design of beam-column joint.

### **Design of Footing**

Design of wall footing – Design of axially and eccentrically loaded rectangular isolated footings – Design of combined rectangular footing for two columns only.

Course Outcomes	Cognitive Level
At the end of this course, students will be able to:	
<b>CO 1:</b> Design reinforced concrete elements to understand the behavior of these structures under flexure, shear, torsion, and combined actions as per the codal provisions.	Apply
<b>CO 2:</b> Design compression members and various types of footings ensuring structural stability and compliance to codal provisions.	Apply
CO 3: Design structural elements for a given plan.	Apply

СО	PO1	PO2	PO3	PO4	PO5	PO6	P07	PO8	PO9	PO10	PO11	PO12	PSO1	PSO2
CO1	3							2						3
CO2	3							2						3
СОЗ	3							2	3	3				3

High-3; Medium-2;Low-1

## Text Book(s):

- T1. Unnikrishna Pillai, S., Devdas Menon, "Reinforced Concrete Design", Fourth Edition, Tata McGraw Hill Publishing Company Ltd., New Delhi, 2021.
- T2. Gambhir.M.L., "Fundamentals of Reinforced Concrete Design", First Edition, Prentice Hall of India Private Limited, New Delhi, 2010.

# Reference Book(s):

- R1. Subramanian N, "Design of Reinforced Concrete Structures", First edition, Oxford University Press India, 2014.
- R2. Varghese P C, "Limit State Design of Reinforced Concrete", Thirteenth Edition, Laxmi Publications (P) Ltd., New Delhi, 2017.
- R3. Krishna Raju N, "Design of Reinforced Concrete Structures", Fourth Edition, CBS Publishers & Distributors Pvt Ltd., New Delhi, 2016.

# **Code Books:**

1. IS 456-2000 "Plain and Reinforced Concrete - Code of Practice", Bureau of Indian Standards.

Course Code: 23CET504			Course Title: WASTE WATER ENGINEERING					
Course Category: M	ajor			Course Level: INTERMEDIATE				
L:T:P(Hours/Week) 3:0:0	Credits: 3		Total Cont	act Hours: 45	Max Marks: 100			

The course is intended to impart the students with knowledge and skills to analyze, design, and implement effective wastewater and sludge treatment systems, compliance with environmental standards, and the applications for waste water quality management and

Module I 22 Hours

#### PLANNING AND DESIGN OF SEWRAGE SYSTEM

Characteristics and composition of sewage – population equivalent – Sanitary sewage flow estimation – Sewer materials – Hydraulics of flow in sanitary sewers – Sewer design – Storm Drainage-Storm runoff estimation – sewer appurtenances – corrosion in sewers – prevention and control – sewage pumping – drainage in buildings – plumbing systems for drainage.

### PRIMARY TREATMENT OF SEWAGE

Objectives – Unit operations and Processes – Selection of treatment processes – Onsite sanitation – Septic tank – grey water harvesting – Primary treatment – Principles, functions and design of sewage treatment units – screens – grit chamber – primary sedimentation tanks – Construction, Operation and Maintenance aspects.

Module II 23 Hours

#### SECONDARY TREATMENT OF SEWAGE

Objectives – Selection of Treatment Methods – Principles, Functions – Activated Sludge Process and Extended aeration systems –Trickling filters – UASB – Waste Stabilization Ponds – Other treatment methods – Reclamation and Reuse of sewage – Recent Advances in Sewage Treatment – Construction, Operation and Maintenance aspects.

#### **DISPOSAL OF SEWAGE**

Standards for Disposal – Methods – dilution – Mass balance principle – Self-purification of river – Oxygen sag curve – deoxygenation and reaeration – Land disposal – Sewage farming – sodium hazards – Soil dispersion system.

#### SLUDGE TREATMENT AND DISPOSAL

Objectives – Sludge characterization – Thickening – Design of gravity thickener – Sludge digestion – Standard rate and High-rate digester design – Biogas recovery – Sludge Conditioning and Dewatering – Sludge drying beds – ultimate residue disposal.

Course Outcomes	Cognitive Level
At the end of this course, students will be able to:	
CO 1: Apply the principles of sewerage system planning and design to develop functional layouts, calculate flow capacities, and select suitable materials and alignments for efficient wastewater transportation.	Apply
CO 2: Apply the principles of primary and secondary wastewater treatment processes to design and evaluate systems for the effective removal of suspended solids, organic matter, and biological contaminants from wastewater.	Apply
CO 3: Apply the principles of sewage and sludge treatment to develop effective treatment strategies and implement appropriate disposal methods that ensure environmental safety and compliance with regulatory standards.	Apply

СО	PO1	PO2	PO3	PO4	PO5	PO6	PO7	PO8	PO9	PO10	PO11	PO12	PSO1	PSO2
CO1	3	-	-	-	-	-	-	-	-	-	-	-	3	-
CO2	3	-	-	-	-	-	-	-	-	-	-	-	3	-
CO3	3	-	-	-	-	-	-	-	2	2	-	-	3	-

High-3; Medium-2; Low-1

# Text Book(s):

- T1. Garg S.K, Environmental Engineering Vol I and II, Khanna Publishers, New Delhi, 2019.
- T2. Mark J Hammer Sr, Mark J Hammer Jr, Water and Wastewater technology, Prentice Hall of India, Hall of India, 2012.

- R1. Birdie G.S, Water Supply and Sanitary Engineering, Dhanpat Rai and Sons, 2018.
- R2. Shah C.S, Water Supply and Sanitation, Galgotia Publishing Company, New Delhi, 2016.

Course Code: 23ESL5	501	Course Title: Professional Skills 4: Communication Skills and Interview Essentials (Common to all B.E/B.Tech Programmes)					
Course Category: SEC	<b>;</b>	Course Level: Introductory					
L:T:P(Hours/Week) 0: 0: 2	Credits: 1	Total Contact Hours:30	Max Marks:100				

The course is intended to equip students with the necessary skills to effectively communicate in various professional settings and excel in the interview process

Module I 15 Hours

#### **Resume Building & Portfolio Management**

Importance of a Strong Resume - Resume Content Development & Core Components - Formatting and Design - Tailoring and Customization - Proofreading - Portfolio Content, design and Structure : Components & Efficient portfolios - Preparing and Maintaining documents for interview - maintaining repositories - Enhancing Personal Brand - Digital Tools and Platforms

#### Interview - Dress code, Body Language and Grooming

Dress Code Essentials - Body Language - Facial expression, eye contact, gesture, posture, touch behavior & space- Personal Grooming

#### **Effective Communication**

Communication in Diverse Contexts - Presentations - Individual and group presentations - Public Speaking - Visual Aids and Presentation Tools

Module II 15 Hours

#### **Group Discussion**

Introduction & types of Group Discussion – Prerequisites of GD – Techniques and tips of GD - Role of GDs in various professional contexts – GD Etiquettes – Strategies to enhance GD – Mock GD.

#### **Interview Skills**

Purpose of an interview - Types of Interviews - Interview Techniques - Interview Etiquette - Planning and Preparation - Mock Interviews with Feedback - Post-Interview Etiquette and Follow-Up

#### **Activities:**

Building Portfolio: Resume Building, Updating LinkedIn, Maintaining Repositories.

Effective Presentation:

Oral Presentation: Impromptu speech, Mini Presentation, Picture Perception (Both Speaking and Writing)

Visual presentation: Power Point Presentation, Vlog

Group Discussion: General, Technical Mock Interview: General, Technical

Course Outcomes	Cognitive Level
At the end of this course, students will be able to:	
<b>CO1:</b> Communicate effectively and exhibit required competency in various professional environments and demonstrate proficiency in interview process.	Apply

СО	PO1	PO2	PO3	PO4	PO5	PO6	PO7	PO8	PO9	PO10	PO11	PO12	PSO1	PSO2
CO1	-	-	-	-	-	-	-	1	3	3	-	1	-	-

High-3; Medium-2; Low-1

# Textbook(s):

- T1. Ashraf Rizvi, "Effective Technical Communication" 2nd Edition, McGraw-Hill India, 2018
- T2. Pease, Allan, and Barbara Pease. "The Definitive Book of Body Language." Bantam, 2006.

### Reference Book(s):

- **R1.** Cheryl Hamilton, "Communicating for Results: A Guide for Business and the Professions", 11th edition (1 January 2017), Wadsworth Publishing Co Inc.
- **R2.** Whitcomb, Susan Britton. Resume Magic: Trade Secrets of a Professional Resume Writer. JIST Works, 2010.
- R3. Carnegie, D. (2009). The Quick and Easy Way to Effective Speaking. Pocket Books.

### Web References:

- 1 https://www.linkedin.com/pulse/interview-etiquette-dos-donts-interviews-brian-vander-waal-fmy8e/
- 2 https://www.simplilearn.com/group-discussion-tips-article

	Course Level: Intermediate					
Credits:1.5	Total Contact Hours: 45	Max Marks:100				
	DRAFTING					

The course is intended to impart the knowledge on computer aided design and drafting of building elements using Software.

# **LIST OF EXPERIMENTS**

- 1. Design of simply supported beams and cantilever beams
- 2. Design of continuous beams and fixed beams
- 3. Design of short column
- 4. Design of long column
- 5. Design of one way slab
- 6. Design of two way slab
- 7. Design of beam-column connection
- 8. Design of two storey framed RC structure
- 9. Design of high rise RC structure (G+2)
- 10. Modeling and rendering of three storey framed RC structure

Course Outcomes	Cognitive Level
At the end of this course, students will be able to:	
CO.1 Design the various types of beams, columns, slabs and beam-column connection.	Analyze
CO.2 Design the two storey and high rise RC buildings.	Analyze

### **Course Articulation Matrix**

СО	PO1	PO2	PO3	PO4	PO5	PO6	PO7	PO8	PO9	PO10	PO11	PO12	PSO1	PSO2
CO1	-	3	-	-	3	-	-	2	3	-	-	-	-	3
CO2	-	3	-	-	3	-	-	2	3	-	-	-	-	3

High-3; Medium-2; Low-1

- R1. Computer Aided Design and Drafting Laboratory manual of Civil Engineering Department, MCET, Pollachi.
- R2. S. Unnikrishna Pillai and Devdas Menon, Reinforced concrete design, Tata Mc-Graw Hill Publication., 2019.

Course Code: 23CEL50	)2	Course Title: ENVIRONMENTAL ENGINEERING LABORATORY					
Course Category: Majo	r		Course Level: Intermediate				
L: T:P (Hours/Week) 0:0:3	Credits: 1.5	Total Co	ntact Hours: 45	Max Marks:100			

The course is intended to Learn the experimental determination of Physio-chemical parameters of water and waste water.

### **List of Experiments:**

- 1. Determination of pH and Electrical Conductivity.
- 2. Determination of Dissolved Solids, Suspended Solids, Volatile Solids and Turbidity.
- 3. Determination of Sulphates.
- 4. Determination of Chlorides.
- 5. Determination of Dissolved Oxygen (DO).
- 6. Determination of Chemical Oxygen Demand.
- 7. Determination of Acidity.
- 8. Determination of Alkalinity.
- 9. Determination of Total Hardness.
- 10. Determination of Available Chlorine in Bleaching powder.
- **11.** Determination of Residual Chlorine, Chloride and Fluoride.
- **12.** Determination of Optimum amount of Coagulant.
- 13. Field Visit of Water/ Sewage Treatment Plant of a nearby area.

Course Outcomes	Cognitive Level
At the end of this course, students will be able to:	Level
CO 1: Determine the physical and chemical characteristics of water / wastewater.	Apply
CO 2: Determine the break point chlorination and Optimum dosage of coagulant.	Apply

СО	PO1	PO2	PO3	PO4	PO5	PO6	PO7	PO8	PO9	PO10	PO11	PO12	PSO1	PSO2
CO1	3	-	-	-	-	-	-	-	3	3	-	-	3	-
CO2	3	-	-	-	-	-	-	-	3	3	-	-	3	-

High-3; Medium-2; Low-1

- R1. Environmental Engineering Laboratory Manual of Civil Engineering Department, MCET, Pollachi.
- R2. Csuros Maria, Environmental Sampling and analysis for technicians, Lab Manual, 1<sup>st</sup> edition, CRC Press.
- R3. Indian standard code book of IS 3025 (Various Parts) and IS 10500: 2012(Various Parts).



Course Code: 23CET601	Course 7	Title: DESIGN OF STEEL STRUCTURES				
Course Category: Major		Course Level: Intermediate				
L:T:P(Hours/Week) : 3:0:0	Credits: 3	Total Contact Hours:45	Max Marks: 100			

The course is intended to impart knowledge on limit state design of structural steel members including connections and the tools necessary for designing structural systems such as roof trusses and gantry girders as per IS standards.

Module I

DESIGN OF CONNECTIONS, TENSION AND COMPRESSION MEMBERS IN STEEL
STRUCTURES:

**Design of Connections:** General -Types of Steel -Properties of structural steel - I.S. rolled sections - Concept of Limit State Design - Design of Simple and eccentric Bolted and welded connections - Types of failure and efficiency of joint – prying action - Introduction to HSFG bolts.

**Design of Tension Members:** Behaviour and Design of simple and built-up members subjected to tension - Shear lag effect - Design of lug angles - tension splice.

**Design of Compression Members:** Behaviour of short and long columns - Euler's column theory - Design of simple and built-up compression members with lacings and battens - Design of column bases - slab base and gusseted base.

Module II 21 Hours

### **DESIGN OF FLEXURAL MEMBERS AND INDUSTRIAL STRUCTURAL ELEMENTS:**

**Design of Beams:** Design of laterally supported and unsupported beams - Design of built-up beams - Design of plate girders.

**Industrial Structural Elements:** Introduction to roof trusses – loads on trusses – Design of angle and channel section purlins –Design of joints and end bearings–Design of gantry girder - Introduction to pre-engineered buildings.

Course Outcomes	Cognitive
At the end of this course, students will be able to:	Level
CO 1: Apply the design principles for bolted, welded connections, tension	
members and compression members as per IS code to ensure structural	Apply
integrity and efficiency.	
CO 2: Apply design principles as per IS code for flexural members and	Apply
industrial structural elements.	Apply
CO 3: Prepare a report to analyze the structural behavior of various steel	
connections, tension, compression members, flexural members, and industrial	Analyze
structures, by limit state design as per IS code	

СО	PO1	PO2	PO3	PO4	PO5	PO6	PO6	PO7	PO8	PO9	PO10	PO11	PO12	PSO1	PSO2
CO1	3	-	-	-	-	-	-	-	-	-	-	-	-	-	-
CO2	3	-	-	-	-	-	-	-	-	-	-	-	-	-	-
CO3	-	3	-	-	-	-	-	-	-	3	3	-	-	-	3

# **Text Books:**

- 1. Duggal S.K., Design of Steel Structures, Tata McGraw Hill, Publishing Co. Ltd., New Delhi, 2010.
- 2. Bhavikatti S.S, Design of Steel Structures, lk International Publishing House, New Delhi, 2017.

## References:

- 1. Gambhir M L, Fundamentals of Structural Steel Design, McGraw Hill Education India Pvt Limited, 2013
- 2. Jack C. McCormac and Stephen F Csernak, Structural Steel Design, Pearson Education Limited, 2013.
- 3. Sarwar Alam Raz, Structural Design in Steel, New Age International Publishers, 2014
- 4. Subramanian N, Design of Steel Structures, Oxford University Press, New Delhi, 2016

#### Web References:

1. https://onlinecourses.nptel.ac.in/noc20\_ce37/preview

Course Code: 23CE	T602	Course Title:	Course Title: GEOTECHNICAL ENGINEERING II				
Course Category: M	ajor		Course Level: Advanced				
L:T:P(Hours/Week) 3:0:0	Credits: 3		Total Contact Hours: 45	Max Marks: 100			

The course is intended to impart knowledge on understanding of geotechnical site analysis, equipping them to analyze complex soil behavior, design safe and efficient foundations, and apply geotechnical principles in the construction of infrastructure.

Module I 22 Hours

#### SITE INVESTIGATION AND SELECTION OF FOUNDATION

Scope and objectives- Methods of exploration- Boring – Depth of boring – Spacing of bore hole – Sampling – Types of samples- Sampling techniques – In situ penetration tests (SPT and SCPT) – Bore Log report, Interpretation of test results – Subsurface profile – Types of foundation - Selection of foundation based on soil condition.

# BEARING CAPACITY OF SOIL AND SETTLEMENT OF SHALLOW FOUNDATIONS

Location and depth of foundation – bearing capacity of shallow foundation on homogeneous deposits - Terzaghi's formula and BIS formula (only) - factors affecting bearing capacity - problems - Bearing Capacity from in-situ tests (SPT, SCPT and Plate load) - Allowable bearing pressure - Components of settlement - Settlement of foundations on granular and clay deposits - Allowable and differential settlements - codal provisions, Methods of minimizing settlement.

Module II 23 Hours

# FOOTINGS AND RAFT FOUNDATION

Contact pressure distribution below footings & raft – Design of Isolated, combined footings (rectangular and trapezoidal), strap footings – mat foundation types – importance of proportioning – floating foundation – Identification of expansive soil – foundations on expansive soil - under reamed piles.

#### PILE FOUNDATIONS

Types of piles and their function - Factors influencing the selection of pile - Carrying capacity of single pile in granular and cohesive soil - Static formula - Dynamic formulae (Engineering news and Hiley's) - Pile load test - Negative skin friction - uplift capacity - Group capacity (Individual pile method and Block failure criterion) - Pile group efficiency by Feld's rule, Converse Labarra formula – pile cap – pile integrity test - Settlement of pile groups.

#### EARTH PRESSSURE AND RETAINING WALLS

Plastic equilibrium in soils - active and passive states - Rankine's theory - cohesionless and cohesive soil - Coloumb's wedge theory - Types of retaining walls - Earth pressure on retaining walls of simple configurations - Culmann's graphical method- Stability of retaining walls.

Course Outcomes	Cognitive Level
At the end of this course, students will be able to:	Oogmiive Level
<b>CO 1:</b> Determine the load bearing capacity of soil with various soil investigation methods.	Apply
CO 2: Design of shallow foundation, pile foundation and retaining walls.	Apply
<b>CO 3:</b> Prepare a soil investigation report consists of soil exploration methods, suggestions and design of foundation of a G+2 building.	Apply

### **Course Articulation Matrix**

СО	PO1	PO2	PO3	PO4	PO5	PO6	PO7	PO8	PO9	PO10	PO11	PO12	PSO1	PSO2
CO1	3	-	-	-	-	-	-	-	-	-	-	-	3	-
CO2	3	-	2	-	-	2	-	-	-	-	-	-	3	-
CO3	3	-	-	-	-	-	-	-	2	2	-	-	2	-

High-3; Medium-2;Low-1

### Text Book(s):

- T1. Venkatramaiah, C. "Geotechnical Engineering", New Age International Publishers, New Delhi, 2017
- T2. Murthy, V.N.S, Text book of "Soil Mechanics and Foundation Engineering", CBS Publishers Distribution Ltd, New Delhi, 2018.

- R1. Punmia, B.C., Ashok K Jain, Arun K Jian., "Soil Mechanics and Foundations", Laxmi Publications, 17<sup>th</sup> Edition, 2018.
- R2. Coduto, D.P., "Geotechnical Engineering Principles and Practices", 2<sup>nd</sup> edition, Prentice Hall of India Private Limited, New Delhi, 2010.
- R3. Varghese P.C., "Foundation Engineering", PHI Learning Private Limited, New Delhi, 2012.

Course Code: 23ESL6	01	Course Title: Professional Skills V: Ace & Elevate: Aptitude and Soft Skills						
Course Category: SEC		(Common to all B.E/B.Tech Programmes)						
L:T:P (Hours/Week) 0: 0: 2	Credits: 1	Total Contact Hours: 30	Max Marks: 100					

To enhance students' problem-solving skills in the aptitude segment while also equipping them with effective communication skills for professional settings and success in the interview process.

### Module I - Verbal Ability & Effective Communication

15 Hours

#### Verbal Ability

Parts of Speech – Tenses – Subject Verb Agreement – Synonyms – Antonyms – Idioms and Phrases - One Word Substitution – Reading Comprehension – Cloze test – Error Spotting.

#### Verbal Enhancement

Self-Introduction – Just A Minute- Picture Perception - Writing Skills: Sentence Types (Simple, Compound, Complex), Email drafting.

## **Campus to Corporate**

Professional Grooming – Group Discussion – Impromptu – Interview.

# Module II - Quantitative & Reasoning Ability

15 Hours

### **Quantitative Ability**

Simplification & Approximation, Number System, Percentage, Averages, Ratios and Proportion, Ages, Profit & Loss, Interest Calculation, Time and work, Time, speed and distance, Clocks and Calendar, Mixtures and alligation, Permutations and Combinations, Probability, Mensuration, Data Interpretation, Data Sufficiency

#### **Reasoning Ability**

Seating Arrangement, Blood relations, Directions Problems, Syllogisms, Number & Alpha Series, Coding and Decoding, Non Verbal Reasoning, Analogies, Cubes and Dices.

Course Outcomes	Cognitive
At the end of this course, students will be able to:	Level
<b>CO 1:</b> Exhibit strong problem-solving skills in the aptitude segment while enhancing their communication abilities for professional settings, enabling them to excel in interviews and placement processes.	Apply

### Textbook(s):

T1: Technical Communication, 3E: Principles and Practice book. Authors. Meenakshi Raman, Sangeeta Sharma, 2006

- T2: Pease, Allan, and Barbara Pease. "The Definitive Book of Body Language." Bantam, 2006.
- **T3:** Dr. R. S. Aggarwal. "Quantitative Aptitude for Competitive Examinations" Sultan Chand & Sons Pvt. Ltd, New Delhi, 2024
- **T4:** Dr. R. S. Aggarwal. "A Modern Approach to Verbal and Non-Verbal", Sultan Chand & Sons Pvt. Ltd, New Delhi, 2024

### **Reference Book(s):**

- **R1:** Cheryl Hamilton, "Communicating for Results: A Guide for Business and the Professions", 11th edition (1 January 2017), Wadsworth Publishing Co Inc.
- **R2:** Whitcomb, Susan Britton. Resume Magic: Trade Secrets of a Professional Resume Writer. JIST Works, 2010.
- R3: Carnegie, D. (2009). The Quick and Easy Way to Effective Speaking. Pocket Books.
- **R4:** Arun Sharma. "Quantitative Aptitude for Common Aptitude Test", McGraw Hill Publications, 5<sup>th</sup> Edition, 2020
- **R5:** Arun Sharma. "Logical Reasoning for Common Aptitude Test", McGraw Hill Publications, 6<sup>th</sup> Edition, 2021.

## Web References:

- 1. https://www.linkedin.com/pulse/interview-etiquette-dos-donts-interviews-brian-vander-waal-fmy8e/
- 2. https://www.simplilearn.com/group-discussion-tips-article
- 3. https://talentbattle.in
- 4. https://www.geeksforgeeks.org/aptitude-questions-and-answers/

### **Course Articulation Matrix**

СО	PO1	PO2	PO3	PO4	PO5	PO6	PO7	PO8	PO9	PO10	PO11	PO12	PSO1	PSO2
CO1	1	-	-	-	-	-	-	2	3	3	_	1	-	-

High-3; Medium-2; Low-1

Course Code: 23CEL601		e: COMPUTER AIDED DESIGN AND LABORATORY - II					
Course Category: Major		Course Level: Advanced					
L: T:P (Hours/Week) 0:0:3:1.5	Credits:1.5	Total Contact Hours: 45 Hours	Max Marks:100				

The course is intended to impart the knowledge of designing components of buildings, retaining walls, water tanks and steel structures using software.

# **LIST OF EXPERIMENTS**

- 1. Design of isolated footing
- 2. Design of combined footing
- 3. Design of retaining walls
- 4. Design of underground water tanks
- 5. Design of elevated water tanks
- 6. Design of steel beams for flexure
- 7. Design of steel roof truss
- 8. Design of gantry girder
- 9. Design of transmission tower
- 10. Design of RC bridge deck slab

Course Outcomes	Cognitive Level
At the end of this course, students will be able to:	
CO.1 Design the various types of footings, retaining walls and water tanks.	Analyze
CO.2 Design the various steel structures and RC bridge deck slab as per IRC loading.	Analyze

### **Course Articulation Matrix**

СО	PO1	PO2	PO3	PO4	PO5	PO6	PO7	PO8	PO9	PO10	PO11	PO12	PSO1	PSO2
CO1	-	3	-	-	3	-	-	2	3	-	-	-	-	3
CO2	-	3	-	-	3	-	-	2	3	-	-	-	-	3

High-3; Medium-2; Low-1

- R1. Computer Aided Design and Drafting Laboratory manual of Civil Engineering Department, MCET, Pollachi.
- R2. S. Unnikrishna Pillai and Devdas Menon, Reinforced concrete design, Tata Mc-Graw Hill Publication., 2019
- R3. N. Subramanian, Design of Steel Structures, Oxford University Press, 5th edition, 2020.
- R4. V. K. Krishnaraju, Design of Bridges, Oxford University Press, 4th edition, 2017.

Course Code: 23CE	602	Course Title: GEOTECHNICAL ENGINEERING LABORATORY					
Course Category: M	ajor	Course Level: Intermediate					
L:T:P(Hours/Week) 0:0: 3	Credits: 1.5	Total Conta	ct Hours: 45	Max Marks:100			

The course is intended to impart knowledge on determining both index and engineering properties of soil through hands on experience.

## **List of Experiments:**

- 1. Determination of Water content by Oven drying method and Specific gravity of soil grains by Pycnometer method and Density bottle method.
- 2. Determination of Relative density of sands and Grain size distribution of coarsegrained soils by Sieve analysis.
- 3. Determination of grain size distribution of fine-grained soils by Hydrometer Analysis.
- 4. Determination of Field density by core cutter method and sand replacement method.
- 5. Determination of Liquid limit, Plastic limit and shrinkage limit of cohesive oil. (Casagrande's Method).
- Determination of moisture density relationship by Standard Proctor compaction test.
- 7. Determination of Soil Permeability by constant head and falling head methods.
- 8. Determination of coefficient of consolidation of clays by one dimensional consolidation test.
- Determination of shear strength parameters of cohesion less soils by Direct shear test.
- 10. Determination of shear strength parameters by unconfined compression test on cohesive soil.
- 11. Determine the shear strength of soft soils by Vane shear test.
- 12. Determination of shear strength parameters of soils by Triaxial compression test.

Course Outcomes	Cognitive
At the end of this course, students will be able to:	Level
CO 1: Determine the index properties of cohesive and cohesionless soil.	Apply
CO 2: Determine the engineering properties of cohesive and cohesionless soil.	Apply

СО	PO1	PO2	PO3	PO4	PO5	PO6	P07	PO8	PO9	PO10	PO11	PO12	PSO1	PSO2
CO1	3	-	-	-	-	-	-	-	3	3	-	-	3	-
CO2	3	-	-	-	-	-	-	-	3	3	-	-	3	-

High-3; Medium-2;Low-1

- R1. Geotechnical Engineering Laboratory Manual of Civil Engineering Department, MCET, Pollachi.
- R2. Soil Mechanics Laboratory Manual, Braja M. Das, 8<sup>th</sup> Edition, Oxford University Press.
- R3. I.S Code of Practice (2720), Relevant Parts.

Course Code: 23CEP601	Course -	Title: INNOVATIVE AND CREATIVE PROJECT					
Course Category: Projec	t	Course Level: Practice					
L:T:P (Hours/Week) 0:0: 4	Credits:2	Total Contact Hours:60	Max Marks:100				

The course is intended to

- Gain knowledge on problem identification and to formulate the methodology to arrive a suitable solution.
- Enhance students' skills pertaining to scientific and technical report writing and presentation.

The student should carry out the literature survey, identification of the problem, development of the methodology and execution of their project in the civil engineering discipline. The project work can be allotted to either an individual student or a group of students comprising of not more than three. The progress of the project is evaluated based on a minimum of three reviews by the project review committee. At the end of the semester, after completing the work to the satisfaction of the supervisor and review committee, a detailed report should be prepared and submitted to the head of the department. The students will be evaluated through based on the report and the viva-voce examination by a panel of examiners.

Course Outcomes	Cognitive
At the end of this course, students will be able to:	Level
CO.1 Analyze and compile information from various resources relevant to the specific area of project to be undertaken and relate with societal and global issues.	Analyse
CO.2 Analyze regional, national and international scenarios and compose the problem statements and the objectives of the project towards a sustainable development.	Analyse
CO.3 Formulate project methodology integrating clear fundamentals, theories and standards governing the project as well as project planning.	Analyse
CO.4 Apply relevant engineering principles and theories to design, built, operate, simulate and analyze the development of a system or concept.	Apply
CO.5 Plan and manage time effectively as a team or individually.	Apply
CO.6 Organize and present technical and scientific findings effectively through written and oral mode with the aid of multimedia tools and appropriate code of ethics.	Create

СО	PO1	PO2	PO3	PO4	PO5	PO6	P07	PO8	PO9	PO10	PO11	PO12	PSO1	PSO2
CO1	3	3	2	-	3	-	3	-	3	3	-	3	3	3
CO2	3	3	2	-	3	-	3	-	3	3	-	3	3	3
CO3	3	3	2	-	3	-	3	-	3	3	-	3	3	3
CO4	3	3	2	-	3	2	3	-	3	3	-	3	3	3
CO5	3	2	-	-	3	-	3	-	3	3	3	3	3	3
CO6	3	3	3	3	3		3	3	3	3	-	3	3	3

High -3, Medium - 2, Low-1



Course Code: 23CET	701	Course Title: CONSTRUCTION PROJECT MANAGEMENT					
Course Category: Ma	ijor	Course Level: Introductory					
L:T:P(Hours/Week) 3: 0: 0	Credits:3	Total Contact Hours: 45	Max Marks: 100				

The course is intended to study the concepts of project formulation, different stages of planning and various scheduling techniques adopted in construction.

Module I 23 Hours

#### PROJECT FORMULATION AND PLANNING

Roles and responsibilities of Construction participants – Different types of construction projects – Project life cycle – Phases in project life cycle – Types of Project reports - Basic concepts in the development of construction plans - Choice of technology and construction method -Importance of planning in construction project – Different periods of planning – Tenders – Pretender data collection - BOQ - Types of Cost estimates - Types of contracts -Contract procedures – Contract agreement.

### **SCHEDULING PROCEDURES AND TECHNIQUES**

Construction schedules – CPM – Activities, their duration and interdependence – Construction of network diagram - Fulkerson's rule - Event Timings - Forward and Backward pass - Types of Critical activities – Types of Float – Slack – PERT – Three-time aspects and their identification based on statistical data and Beta distribution – Probability of achieving desired time targets for projects.

Module II 22 Hours

### CONSTRUCTION PROJECT CONTROL

Inventory control - Types and tools - EOQ model - Direct cost and indirect cost and their relation to project duration – Time cost trade off – Quality and safety concerns in construction – Total quality control - Quality control by statistical methods - Sampling by attributes and variables.

### RESOURCE ALLOCATION

Resource aggregation diagrams as per early start and late start - smoothing by activity start time manipulation – Levelling of resources according to constraints – priorities of activities – sort rules – Minimum project duration subject to resource constraint.

Course Outcomes	Cognitive Level
At the end of this course, students will be able to:	
CO1. Calculate the Project duration and critical path for the various types of	
projects based on their activity relationship using CPM and PERT	Apply
Method.	
CO2. Estimate the optimum duration and resources of a construction project	
using time cost trade off techniques and resource optimization	Apply
techniques.	
<b>CO3.</b> Prepare a case study report on the various scheduling and monitoring techniques adopted in Indian constructions.	Apply

СО	PO1	PO2	PO3	PO4	PO5	PO6	P07	PO8	PO9	PO10	PO11	PO12	PSO1	PSO2
CO1	3	-		-	-	-	1	1	1	-	3	-	-	-
CO2	3	-		-	-	-	1	1	1	-	3	-	-	-
CO3	3	-	-	-	-	-	-	-	-	3	3	-	3	-

High-3; Medium-2;Low-1

## Text Book(s):

- **T1**. Chitkara. K.K, "Construction Project Management: planning, Scheduling and control", Tata McGraw Hill Publishing Company, New Delhi, 4th edition, 2019
- **T2**. Chris Hendrickson and Tung Au, Project Management for Construction Fundamental Concepts for Owners, Engineers, Architects and Builders", Prentice Hall, Pittsburgh, 2000.

#### Reference Book(s):

- **R1**. Kumar Neeraj Jha, "Construction Project Management: Theory and Practice", second edition, Pearson Education India, 2015
- **R2**. B.C Punmia and K.K Khandelwal "Project Planning and Control with PERT and CPM", Laxmi Publications Private Limited, 2016
- **R3**. Srinath L S, "PERT/CPM Principles and Applications", Affiliated East West Press (P) ltd, 2002.

#### Web References:

1. http://nptel.ac.in/courses/105103093/

Course Code: 23CE	T702	Course Title: PREFABRICATED STRUCTURES				
Course Category: M	ajor	Course Level: Intermediate	e			
L:T:P(Hours/Week) 3:0:0	Credits:3	Total Contact Hours:45	Max Marks:100			

To study the design principles, analysis and design of Prefabricated structures.

Module I 24 Hours

#### Introduction

Need for prefabrication -Advantages and limitations - Principles of prefabrication - Modular coordination - Standarization - Loads and load combinations - Materials - Production - Transportation - Erection.

# **Prefabricated Components and Systems**

Behaviour and types of structural components– roof and floor slabs – Walls panels - Shear walls - Beams - Columns – skeletal system- portal frame system - Large panel systems- block system

### **Design Principles**

Design philosophy- Design of cross section based on efficiency of material used – Problems in design because of joint flexibility – Allowance for joint deformation - Demountable precast concrete systems- Design for stripping, stacking transportation and erection of elements.

Module II 21 Hours

### **Joints and Connections in Structural Members**

Types of Joints – based on action of forces - compression joints - shear joints - tension joints – based on function - construction joints, contraction joints, expansion joints. Design of expansion joints - Dimensions and detailing - Types of sealants - Types of structural connections - Beam to Column - Column to Column - Beam to Beam - Column to foundation. Mechanical connectors and couplers.

### **Design for Abnormal Loads**

Progressive collapse – Codal provisions – Equivalent design loads for considering abnormal effects such as earthquakes, cyclones, etc., - Importance of avoidance of progressive collapse -case study.

Course Outcomes	Cognitive
At the end of this course, students will be able to:	Level
CO 1: Apply the concepts about principles of prefabrication, production, transportation, erection along with knowledge of panel systems, slabs, beams, shear walls and columns used in precast construction	Apply
CO 2: Apply the design principles for designing cross-sections, connections.	Apply
CO 3: Prepare an structural stability report on existing prefabricated structure.	Apply

СО	PO1	PO2	PO3	PO4	PO5	PO6	PO7	PO8	PO9	PO10	PO11	PO12	PSO1	PSO2
CO1	3	-	-	-	-	-	-	-	-	-	-	-	-	-
CO2	3	-	-	-	-	-	-	-	-	-	-	-	-	-
CO3	-	3	-	-	-	-	-	-	3	3	-	-	-	3

High-3; Medium-2;Low-1

# Text Book(s):

- 1. Bruggeling A.S. G and Huyghe G.F. "Prefabrication with Concrete", A.A. Balkema Publishers, USA,1991.
- 2. Lewitt, M. " Precast Concrete- Materials, Manufacture, Properties And Usage ,CRC Press, 2019.
- 3. Alfred Steinle, Hubert Bachmann, Mathias Tillmann, Philip Thrift, "Precast Concrete Structures", Ernst & Sohn, Berlin, 2019.

- 1. Koncz T., "Manual of precast concrete construction", Vol. I, II and III, Bauverlag, GMBH, 1976.
- 2. "Handbook on Precast Concrete Buildings", Indian Concrete Institute, 2016
- 3. "Precast concrete connection details", Structural Design manual, Society for the studies in the use of precast concrete, Netherland Betor Verlag, 2009.

Course Code: 23CE	1701	Course T	itle: QUANTITY SURVEYING AND ESTIMATION						
Course Category: M	ajor		Course Level: Higher						
L:T:P(Hours/Week) 2:0:2	Cred	its:3	Total Contact Hours:45	Max Marks:100					

The course aims to enable students to accurately estimate materials and labor for different structures, such as buildings, roads, septic tanks, and retaining walls, while also understanding the preparation of specifications, reports, and tenders, including the use of digital tools for tendering and cost analysis.

Module I 15 Hours

**QUANTITY ESTIMATION:** Philosophy – Purpose – Methods of estimation – Centre line method – Long and short wall method – Types of estimates – Approximate estimates – Detailed estimate – Estimation of quantities for buildings, bituminous and cement concrete roads, septic tank, soak pit, retaining walls – Culverts

**RATE ANALYSIS AND COSTING:** Standard data - Observed data - Schedule of rates - Market rates - Assessment of man hours and machineries for common civil works - Rate analysis.

**SPECIFICATIONS:** Detailed and general specifications - Constructions - Sources - Types of specifications - Principles for report preparation - Report on estimate of residential building - Culvert – Roads.

Module II 15 hours

**REPORTS AND TENDERS:** TTT Act 2023 - Tender notices - Types - Tender procedures - Drafting model tenders, E-tendering - Digital signature certificates - Encrypting - Decrypting - Reverse auctions.

#### **CONTRACTS**

Types of contracts - Formation of contract - Contract conditions - Contract for labour, material, design, construction - Drafting of contract documents based on IBRD / MORTH Standard bidding documents

### **VALUATION**

Types of valuations - Valuation methods - Categories of land as per GOI - Valuation of land - Buildings - Valuation of plant and machineries - Calculation of standard rent.

List of Exercises: 15 hours

- 1. Estimate the quantities for the given simple load bearing structures
- 2. Estimation of quantities for the given G+1 framed structures
- 3. Estimation of quantities for the given simple industrial building
- 4. Estimation of quantities for the given retaining wall
- 5. Estimation of quantities for the given septic tank and soak pit
- 6. Prepare an abstract (cost estimation) for a G+1 Residential building

Course Outcomes	Cognitive Level
At the end of this course, students will be able to:	LCVCI
<b>CO 1:</b> Apply quantity estimation techniques to determine the materials and labor required for various civil engineering structures	Apply
CO 2: Perform rate analysis and costing for civil works by assessing standard and observed data, and market rates	Analyze

### **Course Articulation Matrix**

СО	PO1	PO2	PO3	PO4	PO5	PO6	PO7	PO8	PO9	PO10	PO11	PO12	PSO1	PSO2
CO1	3	2	-	-	-	-	-	-	3	3	-	3	-	3
CO2	3	3	-	-	-	-	-	-	3	3	-	3	-	3

# Reference Book(s):

- R1. Quantity Surveying and Estimation laboratory Manual, Department of Civil Engineering, MCET, Pollachi
- R2. Dutta, B.N., "Estimating and Costing in Civil Engineering", UBS Publishers & Distributors Pvt. Ltd., 28th Edition, 2016.
- R3. Kohli, D.D and Kohli, R.C., "A Text Book of Estimating and Costing (Civil)", S. Chand & Company Ltd, 2012.

# Web References:

1. https://nptel.ac.in/courses/105/103/105103093/

Course Code: 23CEL702	Course Title: PROJECT MANAGEMENT LABORATORY		
Course Category: Major		Course Level: Introductory	
L: T:P (Hours/Week) 0:0:3:1.5	Credits: 1.5	Total Contact Hours: 45 Hours	Max Marks:100

The course is intended to learn to use project management software for planning, scheduling, and tracking and to develop skills in resource management, risk management, and communication.

### LIST OF EXPERIMENTS/EXERCISES

45 hours

- 1. Introduction to Project Management tools for construction Projects
- 2. Assigning Calendars to Project and its Activities
- 3. Prepare Network diagram for a Construction Project using CPM
- 4. Prepare Network diagram for a Construction Project using PERT
- 5. Assigning and Allocation of Resources
- 6. Levelling and smoothing of allocated resources
- 7. Cost analysis of a Construction Project
- 8. Tracking of a Construction Project (Include the application of BIM in construction Management)
- 9. 3D and 4D applications of BIM in Construction Projects
- 10. Management of Multiple projects in Construction

Course Outcomes	Cognitive
At the end of this course, students will be able to:	Level
CO.1 Prepare a network diagram and allocate the resources and analysis the costs involved in construction projects using CPM & PERT using software.	Analyze
CO.2 Apply BIM concepts in Construction Projects using software.	Apply

# Reference Book(s):

- R1. Carl S Chattfield and Timothy D Johnson, "Microsoft Project 2016 Step by Step", 1st Edition, Pearson Publication, 2016.
- R2. Construction Project Management Laboratory Manual, MCET

# **Course Articulation Matrix**

СО	PO1	PO2	PO3	PO4	PO5	PO6	P07	PO8	PO9	PO10	PO11	PO12	PSO1	PSO2
CO1	3	3	-	-	-	-	-	-	-	3	3	-	3	-
CO2	3	-	-	-	-	-	-	-	-	3	3	-	3	-

High-3; Medium-2; Low-1

Course Code: 23CEP701	Course	e Title: PROJECT PHASE - I				
Course Category: Projec	t	Course Level: Intermedia	nte			
L:T:P (Hours/Week) 0: 0: 8	Credits:4	Total Contact Hours: 120	Max Marks:100			

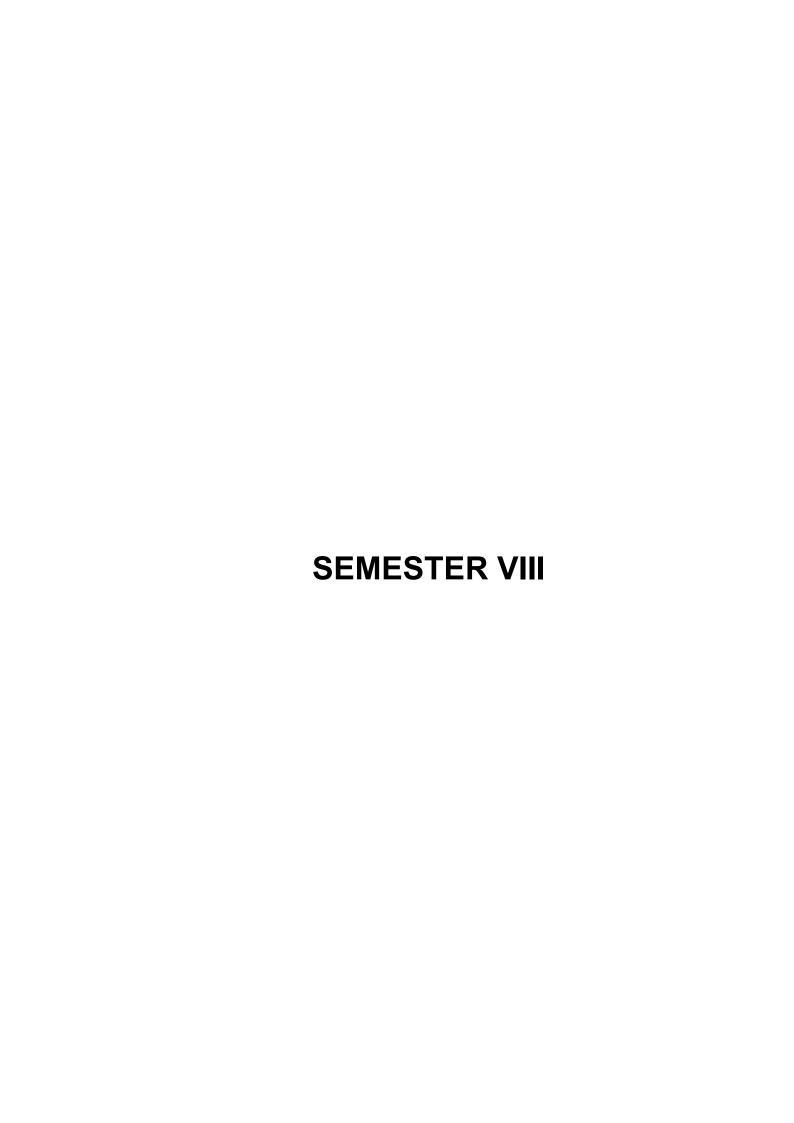
The course is intended to Impart and improve the manual design capability of the student as well as using civil engineering software.

This course conceives purely a design problem in any one of the disciplines of Civil Engineering; e.g., Design of an RC structure, Design of a wastewater treatment plant, Design of a foundation system, Design of traffic intersection etc. The design problem can be allotted to either an individual student or a group of students comprising of not more than three. The students will be guided by internal and external supervisors (if any). The external supervisor will be appointed by the Head of the department after consultation with Industry-Institute interaction cell. The progress of the project is evaluated based on a minimum of three reviews by the project review committee. At the end of the semester after completing the work to the satisfaction of the supervisor and review committee, course the student should submit a complete report on the design problem consisting of the data given, the design calculations, specifications if any and complete set of drawings which follow the design. The students will be evaluated based on the report and the viva-voce examination by a panel of examiners.

Course Outcomes	Cognitive	
At the end of this course, students will be able to:	Level	
CO.1 Apply the principles of planning to plan different types of structures considering futuristic need of an area with reference to different codes	Apply	
CO.2 Analyse the load and load transfer phenomena of the structure.	Analyse	
CO.3 Analysis the different component of structure based on SFD and BMD	Analyse	
CO.4 Design the elements of a building using software.	Apply	
CO.5 Present the project report using multimedia tools.	Apply	

CO	PO1	PO2	PO3	PO4	PO5	PO6	P07	PO8	PO9	PO10	PO11	PO12	PSO1	PSO2
CO1	3	2	-	-	3	-	-	3	3	3	-	-	-	3
CO2	3	3	2	-	3	-	-	-	3	3	-	-	3	-
CO3	3	3	2	-	3	-	-	-	3	3	-	-	3	-
CO4	3	2	-	-	-	-	-	3	3	3	-	-	-	3
CO5	3	2	-	-	3	-	-	3	3	3	-	-	-	3

High-3; Medium-2; Low-1



Course Code: 23CEP801	Course	e Title: PROJECT PHASE - II				
Course Category: Projec	t	Course Level: Higher				
L:T:P (Hours/Week) 0: 0: 12	Credits:6	Total Contact Hours: 240	Max Marks:200			

# **Pre-requisites**

➤ Nil

# **Course Objectives**

The course is intended to Impart and improve the manual design capability of the student as well as using civil engineering software.

This course conceives purely a design problem in any one of the disciplines of Civil Engineering; e.g., Design of an RC structure, Design of a waste water treatment plant, Design of a foundation system, Design of traffic intersection etc. The design problem can be allotted to either an individual student or a group of students comprising of not more than three. The students will be guided by internal and external supervisors (if any). The external supervisor will be appointed by head of the department after consultation with Industry-Institute interaction cell. The progress of the project is evaluated based on a minimum of three reviews by the project review committee. At the end of the semester after completing the work to the satisfaction of the supervisor and review committee, course the student should submit a complete report on the design problem consisting of the data given, the design calculations, specifications if any and complete set of drawings which follow the design. The students will be evaluated through based on the report and the vivavoce examination by a panel of examiners.

Course Outcomes	Cognitive
At the end of this course, students will be able to:	Level
CO.1 Apply the principles of planning to plan different types of structures considering futuristic need of an area with reference to different codes	Apply
CO.2 Analyse the load and load transfer phenomena of the structure.	Analyse
CO.3 Analysis the different component of structure based on SFD and BMD	Analyse
CO.4 Design the elements of a building using software.	Apply
CO.5 Present the project report using multimedia tools.	Apply

CO	PO1	PO2	PO3	PO4	PO5	PO6	P07	PO8	PO9	PO10	PO11	PO12	PSO1	PSO2
CO1	3	2	-	-	3	-	-	3	3	3	-	-	-	3
CO2	3	3	2	-	3	-	-	-	3	3	-	-	3	-
CO3	3	3	2	-	3	-	-	-	3	3	-	-	3	-
CO4	3	2	-	-	-	-	-	3	3	3	-	-	-	3
CO5	3	2	-	-	3	-	-	3	3	3	-	-	-	3

High-3; Medium-2; Low-1

# VERTICALS I STRUCTURAL ENGINEERING

Course Code: 23CEE001 Co			ourse Title: ADVANCED CONCRETE STRUCTURES				
Course Category: M	ajor	Course Level: ADVANCED					
L:T:P(Hours/Week) 3:0:0	Credits: 3		Total Contact Hours: 45	Max Marks: 100			

The course is indented to impart knowledge on the design concepts of retaining wall, liquid retaining structures, bridges and portal frames.

Module I 22 Hours

#### **RETAINING WALL**

Design of cantilever and counter fort retaining walls - Flat Slabs.

#### **WATER TANK**

Liquid Retaining structure - Water tanks - types - square, rectangular, circular- Design of underground and elevated tanks - design of staging.

Module II 23 Hours

#### **DECK SLAB BRIDGE**

Introduction, Classification of bridges – IRC Loadings – Effective width of load dispersion – Design of solid slab Bridge – Design of Bearings – Box culverts.

#### **PORTAL FRAME**

Portal frames – Analysis of portal frames – substitute frame method – cantilever method – portal method (concept only) – Design of single bay portal frame by substitute frame method and cantilever method – Gravity and Lateral loading.

Course Outcomes	Cognitive Level
At the end of this course, students will be able to:	Level
<b>CO 1:</b> Design retaining walls, flat slabs and water tanks ensuring structural integrity, stability and compliance with relevant standards and codes.	Apply
<b>CO 2:</b> Design solid slab bridges and box culverts, single bay portal frames by substitute frame and cantilever methods using relevant standards.	Apply
<b>CO 3:</b> Develop a structural model for the given specifications ensuring relevant codes and safety standards.	Analyze

#### **Course Articulation Matrix**

СО	PO1	PO2	PO3	PO4	PO5	PO6	PO7	PO8	PO9	PO10	PO11	PO12	PSO1	PSO2
CO1	3	2	-	-	-	-	-	2	-	-	-	-	-	-
CO2	3	2	-	-	-	-	-	2	-	-	-	-	-	-
СОЗ	3	3	2	-	3	-	-	3	3	3	-	-	-	3

High-3; Medium-2;Low-1

# Text Book(s):

- T1. Unnikrishna Pillai S, Devdas Menon, Reinforced Concrete Design, Fourth Edition, Tata McGraw Hill Publishing Company Ltd., New Delhi, 2021.
- T2. Subramanian N, Design of Reinforced Concrete Structures, First edition, Oxford University Press India, 2014.

# Reference Book(s):

- R1. Krishna Raju N, Design of Reinforced Concrete Structures, Fourth Edition, CBS Publishers & Distributors Pvt Ltd., New Delhi, 2016.
- R2. Punmia B C, Ashok Kumar Jain, Arun Kumar Jain, R C C Designs, Tenth Edition, Laxmi Publications (P) Ltd., New Delhi, 2015.
- R3. Gambhir A L, Design of Reinforced Concrete Structures, Prentice-Hall of India Pvt. Ltd., New Delhi, 2008.

#### List of Code Books:

- 1. IS 456-2000, Plain and Reinforced Concrete Code of Practice, Bureau of Indian Standards.
- 2. IRC-6: 2017, Standard specifications and code of practice for road bridges Loads and Load Combinations, Bureau of Indian Standards.
- 3. IRC-21: 2000, Standard specifications and code of practice for road bridges Concrete Roads (Plain & Reinforced), Bureau of Indian Standards.
- 4. IS 3370 (Part-II & IV), Concrete structures for storage of liquids code of practice, Bureau of Indian Standards.

Course Code: 23CE	E002	Course Title: M. STRUCTURES	AINTENANCE AN	D REHABILITATION OF		
Course Category: M	ajor		Course Level: INTERMEDIATE			
L:T:P(Hours/Week) 3:0:0	Credits:	3	Total Contact Hours: 45	Max Marks: 100		

The course is intended to impart knowledge on maintenance, repair, and rehabilitation of structures, focusing on quality assurance, special concretes, strengthening techniques, and demolition planning.

Module I 24 Hours

#### **MAINTENANCE AND REPAIR STRATEGIES**

Maintenance – repair and rehabilitation, facets of maintenance, importance of maintenance – Various aspects of inspection – Assessment procedure for evaluating a damaged structure – Causes of deterioration.

#### QUALITY CONTROL

Quality assurance for concrete construction – Concrete properties – strength, permeability, thermal properties and cracking – Effects due to climate, temperature, chemicals, corrosion – Design and construction errors – Effects of cover thickness and cracking.

#### **REPAIR MATERIALS AND TECHNIQUES**

Concrete chemicals, Special elements for accelerated strength gain – Expansive cement – polymers coating for rebars – Mortar and dry pack – Vacuum concreting- Epoxy injection – Mortar repair for cracks.

Module II 21 Hours

#### REHABILITATION AND RETROFITTING OF STRUCTURES

Strengthening of super structures, sub structures – Increasing the load carrying capacity of footing – Repairs to overcome low member strength, deflection, cracking, chemical disruption, weathering corrosion, wear, fire, leakage and marine exposure – Methods of corrosion protection – Corrosion inhibitors – Corrosion resistant steels – Coatings and cathodic protection.

#### **DEMOLITION OF STRUCTURES**

Introduction – planning, precautions and protective measures in demolition works – Sequences of operations – Demolition of structural elements – Engineered demolition techniques for dilapidated structures – Case studies.

Course Outcomes	Cognitive
At the end of this course, students will be able to:	Level
<b>CO1:</b> Apply maintenance, repair techniques and quality assurance methods to assess, strengthen, and rehabilitate concrete structures.	Apply
<b>CO2:</b> Apply strengthening techniques and demolition procedures to enhance the performance, ensure safety and durability of structural elements.	Apply
<b>CO3:</b> Prepare a detailed report for structural maintenance, inspection, quality assurance, strengthening, corrosion protection and demolition techniques addressing real time problems.	Apply

СО	PO1	PO2	PO3	PO4	PO5	PO6	P07	PO8	PO9	PO10	PO11	PO12	PSO1	PSO2
CO1	3	-	-	-	-	-	-	-		-	-	-	-	-
CO2	3	-	-	-	-	-	-	-	1	-	-	-	-	-
CO3	3	-	-	-	-	-	-	-	3	3	-	-	2	-

High-3; Medium-2;Low-1

# Text Book(s):

- T1. Dr.R.P.Rethaliya, "Maintenance and Rehabilitation of Structures", Atul Prakashan publications, 2019.
- T2. Dayarathnam. P and Rao. R, "Maintanence and Durability of Concrete Structures", University Press, India 2015.

# Reference Book(s):

- R1. Gambhir. M.L, "Concrete Technology", Tata Mc-Graw Hill Company, New Delhi, 2013.
- R2. Gupta B.L. and Amit Gupta, "Maintenance and Repair of Civil Structures", Standard Publishers Distributors, 2009.
- R3. CPWD and Indian Building Concepts, Hand Book on Seismic Retrofit of Buildings, Narosa Publishers, 2008.

#### Web References:

1. https://nptel.ac.in/courses/105/106/105106202/

Course Code: 23CE	E004	Course Title: Pl	Course Title: PRESTRESSED CONCRETE STRUCTURES				
Course Category: M	ajor		Course Level: IN	NTERMEDIATE			
L:T:P(Hours/Week) 3:0:0	Credits:	3	Total Contact Hours: 45	Max Marks: 100			

The course aims to impart the knowledge on concept of prestressing, design of different beam elements, composite members and special structures.

Module I 22 Hours

#### **BASICS OF PRESTRESSING CONCEPTS**

Principles of Prestressing – Classification and types – Methods of Prestressing – Freyssinet, Magnel Blaton, Lee Mc Call and Killick anchorage systems – Analysis of sections for stresses by stress concept, strength concept and load balancing concept – Losses of prestress.

#### **DESIGN FOR FLEXURE AND SHEAR**

Permissible stresses in steel and concrete— Design of sections of Type I and Type II post-tensioned beams (As per IS) —Factors influencing deflections — Short term deflections of uncracked members — Prediction of long-term deflections due to creep and shrinkage — Check for serviceability limit state of deflection. Determination of anchorage zone stresses in post-tensioned beams— design of anchorage zone reinforcement — Check for strength limit— Layout of cables in post-tensioned beams — Design for shear.

Module II 23 Hours

#### COMPOSITE AND CIRCULAR PRESTRESSED STRUCTURES

Analysis and design of composite beams - Shrinkage strain and its importance. Partial prestressing – Definition, methods of achieving partial prestressing, merits and demerits of partial prestressing. Circular prestressing- Design of Prestressed Concrete Pipes and water tanks – Design of Tension members and Compression members.

Course Outcomes	Cognitive
At the end of this course, students will be able to:	Level
<b>CO1:</b> Design pre-tensioned and post tensioned beams for flexure and shear and estimate deflection and losses of prestressing.	Apply
<b>CO2:</b> Apply the prestressing concepts to design the anchorage zone for post-tensioned members and analyse the composite beams, tension and compression members.	
CO3: Prepare a design of the prestressed tension and compression member.	Apply

СО	PO1	PO2	PO3	PO4	PO5	PO6	PO7	PO8	PO9	PO10	PO11	PO12	PSO1	PSO2
CO1	3	-	-	-	-	-	-	-	-	-	-	-	2	-
CO2	2	-	-	-	-	-	-	-	-	-	-	-	2	2
CO3	3	-	-	-	-	-	-	-	2	3	-	-	2	-

High-3; Medium-2;Low-1

# Text Book(s):

- T1. Krishna Raju N., "Prestressed concrete", 6th Edition, Tata McGraw Hill Company, New Delhi, 2018
- T2. Pandit. G.S. and Gupta. S.P., "Prestressed Concrete", CBS Publishers and Distributers Pvt. Ltd, 2012.

# Reference Book(s):

- R1. Dayaratnam. P., "Prestressed Concrete Structures", Oxford and IBH, 2013.
- R2. Karuna Moy Ghosh, "Prestressed Concrete: Analysis and Design Practice Of Members", PHI Learning Pvt. Ltd., 2014.
- R3. Lin T.Y. and Ned.H.Burns, "Design of prestressed Concrete Structures", 3rd Edition, Wiley India Pvt. Ltd., New Delhi, 2013.

#### IS Code Book:

- 1. IS 1343-2012: Code of practice for Pre-stressed concrete
- 2. IS 784-2001: Code of practice for Pre-stressed concrete pipes
- 3. IS 3370-1999: Code of practice for concrete structures for the storage of liquids

#### Web References:

1. http://www.nptel.ac.in/courses/105106118/

Course Code: 23CE	E005	Course Title: SEISMIC DESIGN OF STRUCTURES				
Course Category: M	ajor	Course Level: INTERMEDIATE				
L:T:P(Hours/Week) 3: 0: 0	Credits:3	Total Contact Hours: 45	Max Marks: 100			

The course aims to impart the knowledge on concept of engineering seismology and structural dynamics for the design and detailing of earthquake resistant buildings using Indian Standard codal provisions.

Module I 22 Hours

#### **ENGINEERING SEISMOLOGY**

Internal structure of earth, Continental drift theory, Plate tectonics, Elastic Rebound theory - Earthquake: classification, causes and effects - Earthquake waves - Quantification of Earthquakes: Intensity and Magnitude, Recording Earthquakes - Seismotectonics and Seismic Zoning of India.

#### STRUCTURAL DYNAMICS

Laws of Equilibrium – Newton's Law of Motion – D'Alembert's Principle and Principle of virtual displacement - Types of Dynamic Loading - Degree of Freedom: Definition and Types - Formulation of equation of motion for various SDOF system – Free and forced vibration of damped and undamped structures - Formulation of equation of motion for multi degree of freedom (MDOF) system – Response to Free And Forced Vibration of Undamped and Damped MDOF systems – Determination of Natural frequencies and Mode shapes.

Module II 23 Hours

#### EARTHQUAKE RESISTANT DESIGN AND DETAILING

General principles and design criteria for Earthquake resistant structures as per codal provisions - Assumptions - Design of imposed loads - Seismic weight - Analysis by Equivalent Static Method and Dynamic Method (Response Spectrum Method) - Storey drift limitation - General specifications for Beams, Columns, Shear walls as per codal provisions - Special confining reinforcement - Base Isolation Techniques and Seismic Dampers.

#### **BUILDING CONFIGURATIONS**

Plan Irregularities – Torsion Irregularity – Re-entrant corners - Floor slabs having excessive cut-outs or openings - Out of plane offsets in Vertical Elements – Non-parallel Lateral Force system - Vertical Irregularities – Stiffness Irregularity (soft storey) – Mass Irregularity – Vertical Geometric Irregularity – In-plane discontinuity in Vertical Elements resisting lateral force – strength Irregularity (weak storey) – Floating or stub columns – Irregular Modes of Oscillation in two Principle Plan Directions.

Course Outcomes	Cognitive Level
At the end of this course, students will be able to:	
CO1 Determine the natural frequencies and mode shapes of	
various DOF systems using concepts of engineering	Apply
seismology and structural dynamics.	
CO2 Calculate design seismic force by static analysis method	
and dynamic analysis method and review the IS codal	Apply
provisions for the seismic resistant design.	
CO3 Present a case study on building irregularities during	Apply
earthquakes.	Apply

CO	PO1	PO2	PO3	PO4	PO5	PO6	PO7	PO8	PO9	PO10	PO11	PO12
CO1	3	-	-	-	-	-	-	-	-	-	-	-
CO2	3	-	-	-	-	-	-	-	-	-	-	-
CO3	-	-	-	-	-	-	-	-	2	3	-	-

High-3; Medium-2;Low-1

# Text Book(s):

- T1. Duggal S.K., "Earthquake Resistant Design of Structures", Oxford University Press, 2nd Edition, 2014.
- T2. Pankaj Agarwal & Manish Shrikhande, "Earthquake Resistant Design of Structures", 5th Edition Prentice Hall of India, New Delhi, 2011.

# Reference Book(s):

- R1. Mario Paz, "Structural Dynamics Theory and Computations", 6thEdition, Pearson Education, 2005.
- R2. David Dowrick, "Earthquake Resistant Design and Risk Reduction", 2<sup>nd</sup> Edition, John Wiley & Sons Ltd., 2011.

#### List of Code Books:

- IS 1893 (Part 1): 2016, Indian Standard "Criteria for Earthquake Resistant Design of Structures, Part 1, General provisions and Buildings (six revision) Bureau of Indian Standard, New Delhi. (or latest).
- IS 13920: 2016 Indian Standard "Ductile Design and Detailing of Reinforced Concrete Structures, subjected to Seismic forces - Code of Practice, Bureau of Indian Standard, New Delhi. (or latest).
- 3. IS 4326: 2013 Indian Standard "Earthquake Resistant Design and Construction of Buildings Code of Practice, Bureau of Indian Standard, New Delhi. (or latest).

#### Web References:

- 1. <a href="https://onlinecourses.nptel.ac.in/noc24\_ce74">https://onlinecourses.nptel.ac.in/noc24\_ce74</a>
- 2. https://onlinecourses.nptel.ac.in/noc24 ce96

Course Code: 23CE	E006	Course Title: EXPERIMENTAL TECHNIQUES				
Course Category: M	ajor		Course Level: IN	NTERMEDIATE		
L:T:P(Hours/Week) 3:0:0	Credits:	3	Total Contact Hours: 45	Max Marks: 100		

The course is intended to impart knowledge on concepts of measurements and related instruments, theory and principles involved in model analysis.

Module I 24 Hours

#### FORCE AND STRAIN MEASUREMENTS

Choice of Experimental stress analysis methods, Errors in measurements - Strain gauge, principle, types, performance and uses. Photo elasticity - principle and applications - Hydraulic jacks and pressure gauges - Electronic load cells - Proving Rings - Calibration of Testing Machines - Long term monitoring - vibrating wire sensors - Fibre optic sensors.

#### **VIBRATION MEASUREMENTS**

Characteristics of Structural Vibrations – Linear Variable Differential Transformer (LVDT) – Transducers for velocity and acceleration measurements. Vibration meter – Seismographs – Vibration Analyzer – Display and recording of signals – Cathode Ray Oscilloscope – XY Plotter – Digital data Acquisition systems.

#### **DISTRESS MEASUREMENT**

Diagnosis of distress in structures – Crack observation and measurements – corrosion of reinforcement in concrete and measurements.

# Module II 21 Hours DAMAGE ASSESSMENT

Controlled blasting for demolition – Techniques for residual stress measurements – Structural Health Monitoring.

#### NON-DESTRUCTIVE TESTING METHODS

Load testing on structures – Rebound Hammer – acoustic emission – ultrasonic testing principles and application– Advanced NDT methods – Ultrasonic pulse velocity, Impact echo.

#### **MODEL ANALYSIS**

Model Laws – Laws of similitude – Model materials – Necessity for Model analysis – Advantages – Applications – Types of similitude – Scale effect in models – Indirect model study – Direct model study - Limitations of models – investigations.

Course Outcomes	Cognitive
At the end of this course, students will be able to:	Level
<b>CO1:</b> Apply the concepts of measurement to determine force, strain, vibration and distress of an element.	Apply
<b>CO2:</b> Apply the principle of non-destructive testing techniques for structural health monitoring of structural elements.	Apply
CO3: Prepare a structural health monitoring report of an existing building.	Apply

СО	PO1	PO2	PO3	PO4	PO5	PO6	PO7	PO8	PO9	PO10	PO11	PO12	PSO1	PSO2
CO1	3	2	-	-	-	-	-	-	-	-	-	-	2	-
CO2	2	2	-	-	-	-	-	-	-	-	-	-	2	-
CO3	2	2	-	-	-	-	-	-	-	-	-	-	2	-

High-3; Medium-2;Low-1

# Text Book(s):

- T1. Sadhu Singh, Experimental Stress Analysis, Khanna Publishers, New Delhi, 2015
- T2. Rangan C S et al., 'Instrumentation Devices and Systems', Tata McGraw-Hill Publishing Co., Ltd., New Delhi, 2017

## Reference Book(s):

- R1. U.C. Jindal, Experimental Stress Analysis, Pearson Publication, Noida, 2012.
- R2. Ravisankar.K. and Chellappan.A., "Advanced course on Non-Destructive Testing and Evaluation of Concrete Structures", SERC, Chennai, 2007.
- R3. Gandhi.M.V and Thompson.B.S, "Smart Materials and Structures", Chapman and Hall, NewYork,1992.

#### Web References:

- 1. https://onlinecourses.nptel.ac.in/noc20\_me02/preview
- 2. https://nptel.ac.in/courses/112106198/

Course Code: 23CE	E041	Cou	urse Title: Introduction to AI and ML in Civil Engineering				
Course Category: M	lajor		Course Level: Intermediate				
L:T:P(Hours/Week) 3:0:0	Credits:3		Total Contact Hours:45	Max Marks:100			

The course is intended to impart knowledge on AI and ML applications in civil engineering, focusing on data processing, predictive maintenance, smart construction, structural health monitoring, geotechnical analysis, and environmental sustainability.

Module I 22 Hours

# Fundamentals of Al and ML in Civil Engineering

**Overview of Al and ML - H**istory of Al and ML - Importance in civil engineering - Real-world applications in construction, design and management.

**Data Collection and Preprocessing -** Types of data in civil engineering - Methods for data collection - Data cleaning and preprocessing techniques - Neural Networks and Deep Learning.

**Introduction to Machine Learning Algorithms -** Supervised learning and Unsupervised learning - Applications in civil engineering - Practical examples and case studies.

Module II 23 Hours

**Smart Construction and Robotics** - AI in construction planning and management - Robotics and automation in construction - Predictive analytics for project management.

**Structural Health Monitoring (SHM)** - Use of sensors and IoT in structural monitoring - ML for damage detection and predictive maintenance - Case studies

**Geotechnical Engineering** - ML in soil behavior prediction, ground movement detection - Analyzing geotechnical data for site investigations.

**Transportation Engineering** - Traffic prediction and optimization using ML algorithms - Autonomous vehicles and AI in traffic systems - ML in transportation demand forecasting.

**Environmental Engineering** - AI/ML for climate modeling and environmental prediction - Water quality prediction using sensor data - Machine learning for waste management and pollution control.

Course Outcomes	Cognitive Level
At the end of this course, students will be able to:	Level
<b>CO 1:</b> Apply AI and ML principles to solve real-world civil engineering problems in various domains.	Apply
CO 2: Utilize data collection and preprocessing techniques to prepare and analyze civil engineering datasets effectively.	Apply
<b>CO 3:</b> Deploy machine learning algorithms and smart construction solutions to optimize project planning and management.	Apply
<b>CO 4:</b> Prepare a report illustrating the applications and benefits of AI and ML in various aspects of civil engineering with real time case studies.	Apply

СО	PO1	PO2	PO3	PO4	PO5	P06	P07	PO8	PO9	PO10	PO11	PO12	PSO1	PSO2
CO1	3	-	-	-	-	-	-	-	-	-	-	-	-	-
CO2	3	-	-	-	-	-	-	-	-	-	-	-	-	-
СОЗ	3	-	-	-	-	-	-	-	-	-	-	-	-	-
CO4	3	-	-	-	-	-	-	-	3	3	-	-	-	-

# Text Book(s):

- T1. Dr. K R Remesh Babu, Dr. Sangeetha U, Ms. Krishnalekha P L, "Artificial Intelligence in Civil Engineering" Cosmas Scientific Publications, 2024.
- T2. Dr. M.S.V.K.V.Prasad, Azharuddin Ahmed etal., "Artificial Intelligence and Machine Learning in Civil Engineering" AQUA Publications, 2024.

# Reference Book(s):

R1. Vagelis Plevris, Afaq Ahmad, Nikos D. Lagaros, "Artificial Intelligence and Machine Learning Techniques for Civil Engineering", 2023.

# Web References:

- 1. https://onlinecourses.nptel.ac.in/noc24\_cs51/preview
- 2. https://onlinecourses.nptel.ac.in/noc24\_cs08/preview

Course Code: 23CEE042	Co	urse Title: DIGITAL CONSTRUCTION AND TECHNOLOGIES				
Course Category: Major		Course Level: Intermediate				
L:T:P(Hours/Week) Cred	its:3	Total Contact Hours:45	Max Marks:100			

The course is intended to impart knowledge of digital construction technologies and their applications, emphasizing BIM, AI, IoT, robotics, and sustainable practices to enhance efficiency, collaboration, and innovation in the industry.

Module I 22 Hours

**Introduction to Digital Construction:** History and evolution of construction technology - Benefits and challenges of digitalization in construction.

**Building Information Modeling (BIM):** Principles and components of BIM - BIM lifecycle - BIM software tools - Collaboration and communication through BIM.

**Digital Twins in Construction:** Concept and their application - Integration of real-time data with virtual models - Use of digital twins for facility management and maintenance.

**3D Modeling & Visualization:** 3D modeling tools - Virtual and Augmented Reality (VR/AR) in construction - Visualization techniques.

**Construction Data Analytics:** Big data in construction: trends, tools and techniques - Using data to improve decision-making in construction projects - Real-time monitoring of construction processes using IoT sensors - Predictive analytics for risk management.

**Project Management Tools in Digital Construction**: Digital project management software Cloud computing and its impact on collaboration.

Module II 23 Hours

**Automation & Robotics in Construction:** Robotic applications in construction - Automation in material handling and logistics - Benefits and challenges of implementing robotics - Future trends in construction robotics.

**Artificial Intelligence & Machine Learning: I**ntroduction to AI and machine learning in construction - Use of AI in construction project management.

**Internet of Things (IoT) & Smart Construction:** IoT and its application in smart construction sites - Real-time monitoring - safety and health monitoring - Smart sensors for structural health monitoring.

**Sustainable Construction with Digital Technologies:** Role of digital tools in promoting sustainability in construction - Energy-efficient design and green building technologies - Life cycle assessment (LCA).

**Construction 4.0 and the Future of Work:** Industry 4.0 in the context of construction - Digital workforce - The impact of digital transformation on traditional construction roles.

Smart Cities and Digital Infrastructure: Integration of construction technologies in urban planning - Role of digital construction in the development of smart buildings and sustainable urban environments.

Course Outcomes	Cognitive
At the end of this course, students will be able to:	Level
<b>CO1:</b> Apply the digital construction technologies, including BIM, digital twins, 3D modeling, data analytics, and project management tools.	Apply
<b>CO2:</b> Apply automation, AI, IoT, and digital tools for sustainable construction, enhance construction management, improve safety monitoring, and contribute to smart city development.	Apply
<b>CO3</b> : Prepare a detailed report discussing the evolution and impact of digital construction technologies, emphasizing BIM, digital twins, 3D modeling, data analytics, automation, AI, IoT, sustainability, and smart cities.	Analyse

СО	PO1	PO2	PO3	PO4	PO5	PO6	P07	PO8	PO9	PO10	PO11	PO12	PSO1	PSO2
CO1	3	-	-	-	-	-	1	-	1	-	-	-	-	-
CO2	3	-	-	-	-	-	1	-	1	-	-	-	-	-
СОЗ	-	3	-	-	-	-	-	-	3	3	-	-	-	-

# Text Book(s):

- T1. Dewberry, David K., Digital Construction: Understanding New Technologies, 2022.
- T2. Vagelis Plevris, Afaq Ahmad, and Nikos D. Lagaros, "Artificial Intelligence and Machine Learning Techniques for Civil Engineering", IGI Global, 2023.
- T3. Rashid Mehmood, Simon See, Iyad Katib, Imrich Chlamtac, "Smart Infrastructure and Applications: Foundations for Smarter Cities and Societies" Springer, 2019.

# Reference Book(s):

- R1. Ehsan Noroozinejad Farsangi, Mohammad Noori,etal., "Automation in Construction toward Resilience: Robotics, Smart Materials & Intelligent Systems", CRC Press 2023.
- R2. avid Bienvenido-Huertas and Juan Moyano-Campos, "New Technologies in Building and Construction: Towards Sustainable Development", Springer, 2022.

# VERTICALS II ENVIRONMENTAL ENGINEERING

Course Code: 23CEE007	Course Title: AIR POLLUTION MANAGEMENT							
Course Category: Major		Course Level: Intermediate	9					
L:T:P (Hours/Week) 3: 0: 0	Credits:3	Total Contact Hours:45	Max Marks:100					

The course is intended to understand the sources and effects of air pollution, understand dispersion of pollutants, understand air pollution control, understand air quality management and also understand noise pollution.

Module I 23 Hours

#### SOURCES AND EFFECTS OF AIR POLLUTANTS

Sources and classification of air pollution – Effects of air pollution on human beings, materials, vegetation, animals – Global warming– Ozone layer depletion, Sampling and Analysis – Basic principles of sampling – Source and ambient sampling – Stack sampling **DISPERSION OF POLLUTANTS** 

Elements of atmosphere – Meteorological factors – Wind roses – Lapse rate – Atmospheric stability and turbulence – Plume rise – Dispersion of pollutants – Inversion, Introduction to air quality modeling.

#### AIR POLLUTION CONTROL

Concepts of control – Principles and design of control measures – Particulates control by gravitational, centrifugal, filtration, scrubbing, electrostatic precipitation – Selection criteria for equipment – gaseous pollutant control by adsorption, absorption, condensation, combustion – Biofiltration (Only theory and working of equipments only)

Module II 22 Hours

#### AIR QUALITY MANAGEMENT

Air quality standards – Air quality monitoring – Preventive measures – Air pollution control efforts – Zoning – Town planning regulation of new industries – Legislation and enforcement– National Ambient Air quality standards – Air quality management in India

#### **NOISE POLLUTION**

Sources of noise pollution-Effects-Assessment-Standards-Control methods (at the source and transmission) – Prevention – Protection for exposed people

Course Outcomes	Cognitive
At the end of this course, students will be able to:	Level
<b>CO1:</b> Apply the principles of air pollution to identify the sources of air pollutants and analyze their effects on human health and the environment.	Apply
<b>CO2:</b> Implement methods for controlling air pollution from various sources in practical applications.	Apply
CO3: Prepare a report on air quality standards and regulation for management of air quality in the Indian scenario.	Apply

СО	PO1	PO2	PO3	PO4	PO5	PO6	P07	PO8	PO9	PO1 0	PO1 1	PO1 2	PSO 1	PSO 2
CO1	2	-	-	-	-	-	-	-	-	-	-	-	2	-
CO2	2	-	-	-	-	-	-	-	-	-	-	-	2	-
CO3	2	-	-	-	-	-	-	-	2	2	1	ı	2	•

High-3; Medium-2; Low-1

# Text Book(s):

- T1. Anjaneyulu, Y., "Air Pollution: Prevention and Control Technologies", B.S. Publications, 2<sup>nd</sup>edition, 2020.
- T2. Rao, C.S. "Environmental Pollution Control Engineering", New Age International publishers, Third Edition, 2018.
- T3. Rao M.N., and Rao H. V. N., "Air Pollution Control", Tata McGraw Hill, New Delhi,
- T4. Garg, S.K., "Environmental Engineering Vol. II", Khanna Publishers, New Delhi, 2019.

# Reference Book(s):

- R 1. Heumann, W.L., "Industrial Air Pollution Control Systems", McGraw Hill, New Yark, 1997.
- R 2. Mahajan, S.P., "Pollution Control in Process Industries", Tata Mc–Graw Hill Publishing Company, New Delhi, 2017.
- R 3. Peavy, S.W., Rowe, D.R. and Tchobanoglous, G. "Environmental Engineering", Tata Mc-Graw Hill, New Delhi, 2017.

#### Web References:

- 1. <a href="https://metnet.imd.gov.in/imdetp/lecture\_notes/course11/LN\_11\_61\_Air%20Pollution%20">https://metnet.imd.gov.in/imdetp/lecture\_notes/course11/LN\_11\_61\_Air%20Pollution%20</a> \Measurment.pdf
- 2. https://web.iitd.ac.in/~arunku/files/CVL212\_Y18/Airpollutioneffects.pdf

Course Code: 23CE	E008	Cou	Course Title: INDUSTRIAL WASTE MANAGEMENT				
Course Category: M	ajor		Course Level: Intermediate				
L:T:P(Hours/Week) :: 3:0:0	Credits: 3		Total Contact Hours: 45	Max Marks:100			

The course is intended to learn the industrial pollution prevention, learn industrial wastewater treatment, learn zero liquid discharge concepts, learn sludge and hazardous waste management, and learn wastewater treatment process of selected industries.

Module I 23 Hours

#### INDUSTRIAL POLLUTION PREVENTION

Industrial scenario in India – Uses of water by Industry – sources, generation rates and characteristics of Industrial wastewaters – Toxicity of Industrial Effluents and Bioassay Tests – Environmental Impacts of Industrial Wastewaters – Regulatory requirements for Industrial wastewaters – Prevention Vs Control of Industrial Pollution – Benefits and Barriers – Waste Minimization Strategies – Evaluation of Pollution Prevention Options – Cost benefit analysis – Pay back period.

#### INDUSTRIAL WASTEWATER TREATMENT

Physico-Chemical Treatment Processes – Equalisation, Neutralisation, Oil Seperation, Flotation – Precipitation, Aerobic and Anaerobic Biological Treatment Processes – Sequencing batch reactors, membrane bioreactors, Advanced oxidation and Tertiary

Module II 22 Hours

#### ZERO LIQUID DISCHARGE

Individual and Common Effluent Treatment Plants – Zero Effluent Discharge Systems and Management of RO Rejects, Quality requirements for wastewater reuse-Industrial reuse, Dispoal on water and land.

# **SLUDE AND HAZARDOUS WASTE MANAGEMENT**

Residuals of Industrial Wastewater treatment – Quantification and Characteristics of Sludge – Thickening, Digestion, Conditioning, Dewatering and Disposal of Sludge – Solidification – Incineration – Secured Landfills – Hazardous waste management.

#### **CASE STUDIES**

Industrial manufacturing process description, Wastewater characteristics, Pollution Prevention Options and Treatment Flow sheets for selected Industries – Tanneries – Textiles – Pulp and Paper – Metal finishing – Sugar and Distilleries.

Course Outcomes	Cognitive Level		
At the end of this course, students will be able to:			
<b>CO1:</b> Apply principles of industrial pollution prevention to develop sustainable practices in real-life scenarios.	Apply		
CO2: Apply the concept of zero effluent discharge and evaluate quality requirements for the disposal of effluents on land and water bodies.	Apply		
CO3: Prepare a report on applying the techniques for sludge and hazardous waste management in an industrial setting.	Apply		

СО	PO1	PO2	PO3	PO4	PO5	PO6	P07	PO8	PO9	PO10	PO11	PO12	PSO1	PSO2
CO1	2	-	-	-	-	-	-	-	-	-	-	-	2	-
CO2	2	-	-	-	-	-	-	-	-	-	-	-	2	-
CO3	2	-	-	-	-	-	-	-	2	2	-	-	2	-

High-3; Medium-2; Low-1

# Text Book(s):

- T1. Bhatia, S.C., "Handbook of Industrial Pollution and Control", Volume I & II, CBS Publishers, New Delhi, 2003.
- T2. Mahajan, S.P., "Pollution Control in Process Industries", Tata McGraw Hill Publishing Co., New Delhi, 2017.

# Reference Book(s):

- R1. Eckenfelder, W.W., "Industrial Water Pollution Control", Mc-Graw Hill, 2000.
- R2. Frank Woodard, "Industrial waste treatment Handbook", Butterworth Heinemann, New Delhi, 2005.
- R3. Wang L.K., Yung–Tse Hung, Howard H. Lo and Constantine Yapijakis, "Handbook of Industrial and Hazardous Wastes Treatment", Marcel Dekker, Inc., USA, 2004.

#### Web References:

1. <a href="http://nptel.ac.in/courses/105106119/36">http://nptel.ac.in/courses/105106119/36</a>

Course Code: 23CEE009		Course Title: MUNICIPAL SOLID WASTE MANAGEMENT					
Course Category: Major		Course Level: Intermediate					
LT:P (Hours/Week) 3:0:0	Credits: 3	Total Contact Hours: 45	Max Marks: 100				

The course is intended to understand the sources and types of municipal solid waste, its onsite and off-site storage and processing, collection and transfer methods, and various disposal techniques is essential for effective waste management.

Module I 22 Hours

#### **SOURCES AND TYPES**

Sources and types of municipal solid wastes – Waste generation rates – factors affecting generation, characteristics – methods of sampling and characterization; Effects of improper disposal of solid wastes – Public health arid environmental effects. Elements of solid waste management – Municipal solid waste (M&H) rules – Integrated management – Social and Financial aspects; Public awareness; Role of NGO's.

#### SOURCE REDUCTION AND ON-SITE STORAGE

Source reduction of waste – Reduction, Reuse and Recycling – On-site storage methods – Effect of storage, materials used for containers – segregation of solid wastes – Public health and economic aspects of open storage – waste segregation and storage – case studies under Indian conditions – Critical Evaluations of Options.

Module II 23 Hours

#### **COLLECTION AND TRANSFER**

Methods of Residential and Commercial waste collection – Collection vehicles – Manpower – Collection routes – Analysis of collection systems; Transfer stations – Selection of location, operation & maintenance; options under Indian conditions – Field problems - solving

#### **PROCESSING OF WASTES**

Objectives of waste processing – Physical processing techniques and Equipment's; Resource recovery from solid waste composting and bio-methanation composting, Thermal processing options-incineration, Pyrolysis; case studies under Indian conditions.

#### DISPOSAL

Disposal of solid waste; Sanitary landfills site selection, design and operation of sanitary landfills – Landfill liners – Leachate collection & treatment – Management of leachate and landfill gas – Land fill bioreactor – Dumpsite Rehabilitation.

Course Outcomes	Cognitive Level
At the end of this course, students will be able to:	
CO 1: Apply knowledge of the types and sources of municipal solid waste to categorize waste effectively, and implement on-site storage and processing techniques.	Apply
CO 2: Apply appropriate methods for the collection, transport, processing techniques and disposal methods of municipal solid waste to manage landfilling, composting, incineration and recycling.	Apply
CO 3: Prepare and present report on Municipal waste handling and disposal methods for Indian conditions.	Apply

СО	PO1	PO2	PO3	PO4	PO5	PO6	PO7	PO8	PO9	PO10	PO11	PO12	PSO1	PSO2
CO1	2	-	-	-	-	-	-	-	-	-	-	-	2	-
CO2	2	-	-	-	-	-	-	-	-	-	-	-	2	-
CO3	2	-	-	-	-	-	-	-	2	2	-	-	2	-

High-3; Medium-2; Low-1

# Text Book(s):

- T1. Cherry P M, Solid and Hazardous Waste Management, CBS publishers and distributors Pvt Ltd., 2018.
- T2. Rao M.N, Razia Sultana, Sri Harsha Kota, Solid and Hazardous waste management Science and Engineering, Butter Worth-Heinemann, 2016.

# Reference Book(s):

- R1. CPHEEO, Manual on Municipal Solid Waste Management, Vol I, II and III, Central Public Health and Environmental Engineering Organization, government of Inida, New Delhi, 2016.
- R2. Bhide A.O and Sundaresan B.B, Solid Waste Management Collection, Processing and Disposal, 2001, ISBN 81-7525-282-0.
- R3. Manser A.G.R and Keeling A.A, Practical Handbook of Processing and Recycling of Municipal solid Wastes, Lewis Publishers, CRC Press, 1996.

Course Code: 23CE	E010	 rse Title: ENVIRONMENTAL IMPACT AND RISK ESSMENT					
Course Category: Ma	ajor	Course Level: Intermediate					
L:T:P(Hours/Week) :: 3:0:0	Credits: 3	Total Contact Hours: 45 Max Marks:100					

This course is intended to expose the students to expose the students to the need, methodology, documentation and usefulness of environmental impact assessment and to develop the skill to prepare environmental management plan, to provide knowledge related to the broad field of environmental risk assessment, important processes that control contaminant transport and tools that can be used in predicting and managing human health risks.

Module I 23 Hours

# INTRODUCTION

Impacts of Development on Environment –Sustainable Development and Environmental Impact Assessment (EIA) – Objectives – Historical development – EIA Types EIA in project cycle –EIA Notification and Legal Framework in India– Selection & Registration Criteria for EIA Consultants Stakeholders and their Role in EIA.

#### **ENVIRONMENTAL ASSESSMENT**

Screening and Scoping in EIA – Drafting of Terms of Reference -Baseline monitoring, Prediction and Assessment of Impact on land, water, air, noise and energy, flora and fauna - Matrices – Networks – Checklist Methods - Mathematical models for Impact prediction – Analysis of alternatives.

#### SOCIAL IMPACT ASSESSMENT AND EIA DOCUMENTATION

Social impact assessment – Relationship between social impacts and change in community and institutional arrangements. Individual and family level impacts. Communities in transition documentation of EIA findings – planning – organization of information and visual display materials.

Module II 22 Hours

#### **ENVIRONMENTAL MANAGEMENT PLAN**

EIA Report preparation. Environmental Management Plan - preparation, implementation and review — Mitigation and Rehabilitation Plans — Policy and guidelines for planning and monitoring programmes — Post project audit — Ethical and Quality aspects of Environmental Impact Assessment- Case Studies.

#### **ENVIRONMENTAL RISK ASSESSMENT AND MANAGEMENT**

Environmental risk assessment framework-Hazard identification -Dose Response Evaluation - Exposure Assessment - Exposure Factors, Tools for Environmental Risk Assessment-HAZOP and FEMA methods - Event tree and fault tree analysis - Multimedia and multipath way exposure modeling of contaminant- Risk Characterization Risk communication - Emergency Preparedness Plans -Design of risk management programs.

Course Outcomes	Cognitive Level
At the end of this course, students will be able to:	<u>-</u>
CO1: Apply the concepts and types of Environmental Impact	Apply
Assessment (EIA) to various assessment processes.	
CO2: Apply EIA methods to assess social impacts and develop	Apply
sustainable management plans.	
CO3: Prepare a report to for applying the tools for environmental risk	Apply

assessment and	management tor	a real-world	SCANARIA
	management for	a real-world	Scenario.

СО	PO1	PO2	PO3	PO4	PO5	PO6	P07	PO8	PO9	PO10	PO11	PO12	PSO1	PSO2
CO1	2	-	-	-	-	-	-	-	-	-	-	1	2	-
CO2	2	-	-	-	-	-	-	-	-	-	-	-	2	-
CO3	2	-	-	-	-	-	-	-	2	2	-	-	2	-

High-3; Medium-2; Low-1

# Text Book(s):

- T1. Canter, L.W., "Environmental Impact Assessment", McGraw Hill, New York. 1996.
- T2. Cutter, S.L., "Environmental Risk and Hazards", Prentice-Hall of India Pvt. Ltd., New Delhi, 1999.
- T3. Raghavan K. V. and Khan A.A., "Methodologies in Hazard Identification and Risk Assessment", Manual by CLRI, 1990.

# Reference Book(s):

- R.1 Lawrence, D.P., Environmental Impact Assessment Practical solutions to recurrent problems, Wiley-Interscience, New Jersey, 2003.
- R.2 World Bank Source book on EIA
- R.3 Kolluru Rao, Bartell Steven, Pitblado, R., and Stricoff, "Risk Assessment and Management Handbook", McGraw Hill Inc., New York, 1996.
- R4. Sam Mannan, Lees' Loss Prevention in the Process Industries, Hazard Identification, Assessment and Control, 4th Edition, Butterworth Heineman, 2012.

#### Web References:

1. https://nptel.ac.in/courses/124107160

Course Code: 23CE	E011	Cou	ourse Title: CLIMATE CHANGE AND ADAPTATION					
Course Category: M	ajor		Course Level: Intermediate					
L:T:P(Hours/Week) :: 3:0:0 Credits: 3			Total Contact Hours: 45	Max Marks:100				

The course is intended to impart knowledge on the global warming, the impact of climate change on society and the adaptation and mitigation measures to the students

Module I 23 Hours

#### **EARTH'S CLIMATE SYSTEM**

Global, Regional and Local climates, Ocean Circulation, weather parameters - Role of ozone in environment - ozone layer - ozone depleting gases - Green House Effect, Radiative effects of Greenhouse Gases - Green House Gases and Global Warming – Carbon Cycle.

#### **IMPACTS OF CLIMATE CHANGE**

Impacts of Climate Change on various sectors – Agriculture, Forestry, and ecosystem – Water Resources – Human Health – Industry, Settlement and Society – Methods and Scenarios – Projected Impacts for Different Regions – Uncertainties in the Projected Impacts of Climate Change – Risk of Irreversible Changes.

#### **OBSERVED CHANGES AND ITS CAUSES**

Climate change and Carbon credits- CDM- Initiatives in India-Kyoto Protocol Intergovernmental Panel on Climate change- Climate Sensitivity and Feedbacks – The Montreal Protocol – UNFCCC – IPCC – Evidences of Changes in Climate and Environment – on a Global Scale and in India.

Module II 22 Hours

#### **CLIMATE CHANGE AND MITIGATION MEASURES**

Clean Development Mechanism –Carbon Trading- examples of future Clean Technology – Biodiesel – Natural Compost – Eco Friendly Plastic – Alternate Energy – Hydrogen – Biofuels – Solar Energy – Wind – Hydroelectric Power – Mitigation Efforts in India and Adaptation funding Key Mitigation Technologies and Practices – Carbon sequestration – Carbon capture and storage (CCS) - Waste (MSW & Bio waste, Biomedical, Industrial waste – International and Regional cooperation.

#### NATIONAL PLAN ON CLIMATE CHANGE

National and State Action Plan on Climate Change, Significance on Sustainable development of Natural resources – National Water Mission, Sustainable Agriculture Mission, Green India Mission, Coastal Conservation.

Course Outcomes	Cognitive Level
At the end of this course, students will be able to:	-
<b>CO1:</b> Apply knowledge of the earth's climate system to analyze factors influencing climate change and apply protocols to address	Apply
them.	
<b>CO2:</b> Evaluate the impacts of climate change on various ecosystems and propose mitigation strategies.	Apply
<b>CO3:</b> Prepare a report to apply the strategies from the National Action Plan on Climate Change to mitigate its effects.	Apply

СО	PO1	PO2	PO3	PO4	PO5	PO6	P07	PO8	PO9	PO10	PO11	PO12	PSO1	PSO2
CO1	2	-	-	-	-	-	-	-	-	-	-	-	2	-
CO2	2	-	-	-	-	-	-	-	-	-	-	-	2	-
CO3	2	-	-	-	-	-	-	-	2	2	-		2	-

High-3; Medium-2; Low-1

# Text Book(s):

- T1. Jan, C., van Dam, "Impacts of Climate Change and Climate Variability on Hydrological Regimes", Cambridge University Press, 2003.
- T2. Bates, B.C., Z.W. Kundzewicz, S. Wu and J.P. Palutikof, Eds., "Climate Change and Water". Technical Paper of the Intergovernmental Panel on Climate Change, IPCC Secretariat, Geneva, 2008.
- T3. Dash Sushil Kumar, "Climate Change An Indian Perspective", Cambridge University Press India Pvt. Ltd, 2007.

# Reference Book(s):

- R1. IPCC fourth assessment report The AR4 synthesis report, 2007
- R2. IPCC fourth assessment report –Working Group I Report, "The physical Science Basis", 2007
- R3. IPCC fourth assessment report Working Group II Report, "Impacts, Adaptation and Vulnerability", 2007
- R4. IPCC fourth assessment report Working Group III Report" Mitigation of Climate

Course Code: 23CE	F017 I	rse Title: DISASTER MITIGATION AND IAGEMENT				
Course Category: M	ajor	Course Level: Intermediate				
L:T:P(Hours/Week) :: 3:0:0	Credits: 3	Total Contact Hours: 45	Max Marks:100			

The course is intended to impart knowledge on concepts related to disaster, disaster risk reduction, disaster management, and to acquaint with the skills for planning and organizing disaster response.

Module I 23 Hours

#### INTRODUCTION

Introduction to Disaster - Definition: Disaster, Hazard, Vulnerability, Resilience, Risks –Types of disasters – Earthquake, Landslide, Flood, Drought, Fire, Volcanic eruption, Cyclone - Tsunami, Avalanches and Pest infestation. Impacts including social, economic, political, environmental, health, psychosocial.

#### **CONSEQUENCES AND CONTROL OF DISASTERS**

Global trends in disasters: urban disasters, pandemics, complex emergencies, Climate change- Dos and Don'ts during various types of Disasters.

# **DISASTER MANAGEMENT CYCLE AND FRAMEWORK**

Disaster Management: Capability-Vulnerability- risk- preparedness and mitigation- Disaster management cycle; Disaster Risk Reduction and Resilience; Disaster Management Act and Policy.

Module II 22 Hours

#### **DISASTER MANAGEMENT IN INDIA**

Disaster Profile of India, Mega Disasters of India and Lessons Learnt, Disaster Management Act 2005, Institutional and Financial Mechanism, National Policy on Disaster Management, National Guidelines and Plans on Disaster Management, Role of Government, Non-Government and Inter-Governmental Agencies.

#### **DISASTER MANAGEMENT: APPLICATIONS AND CASE STUDIES**

Landslide Hazard Zonation: Case Studies, Earthquake Vulnerability Assessment of Buildings and Infrastructure: Case Studies, Drought Assessment: Case Studies, Coastal Flooding: Storm Surge Assessment, Floods: Fluvial and Pluvial Flooding: Case Studies; Forest Fire: Case Studies, Man Made disasters: Case Studies, Space Based Inputs for Disaster Mitigation and Management and field works related to disaster management.

Course Outcomes	Cognitive Level
At the end of this course, students will be able to:	
CO1: Apply knowledge to classify types of disasters and analyze their various impacts and implement appropriate control measures.	Apply
<b>CO2:</b> Apply the disaster management cycle and framework to develop effective disaster response strategies.	Apply
CO3: Prepare a report on application of the policies for effective disaster management for specific case studies.	Apply

СО	PO1	PO2	PO3	PO4	PO5	PO6	P07	PO8	PO9	PO10	PO11	PO12	PSO1	PSO2
CO1	2	-	-	-	-	-	-	-	-	-	-	-	2	-
CO2	2	-	-	-	-	-	-	-	-	-	-	-	2	-
CO3	2	-	-	-	-	-	-	-	2	2	-	-	2	-

High-3; Medium-2; Low-1

# Text Book(s):

- T1. Damon P. Coppola, "Introduction to International Disaster management", Elsevier publication, 2015
- T2. Tushar Bhattacharya, "Disaster Science and Management", McGraw Hill India Education Pvt. Ltd., 2012.
- T3. Gupta Anil K, Sreeja S. Nair. "Environmental Knowledge for Disaster Risk Management", NIDM, New Delhi, 2011.

# Reference Book(s):

- R1. Brassard, Caroline, Giles, David W., Howitt, Arnold M., "Natural Disaster Management in the Asia-Pacific", Policy and Governance.
- R2. Jack Pinkowski, "Disaster Management Handbook", CRC Press, January 22, 2008.
- R3. "Disaster Management Guidelines", GOI-UNDP Disaster Risk Reduction Programme (2009-2012).

Course Code: 23CE	E013	Cou Tec	ırse Title: hnology	Sustainable	<b>Engineering</b>	And			
Course Category: M	ajor		Course Level: Advanced						
L:T:P(Hours/Week) 3:0:0	Credits:3		Total Contact Hours:45 Max Marks:100						

#### **COURSE OBJECTIVE**

The course is intended to impart knowledge about the concepts of sustainable engineering and its various impacts on environment, construction and resources.

# Module I Fundamentals of Sustainability and Global Environmental 22 Hours Introduction to Sustainability:

Sustainability: Introduction, Need, and Concept - Social, Environmental, and Economic Sustainability Concepts, Sustainable Development and its Challenges. Nexus between Technology and Sustainable Development. Multilateral Environmental Agreements and Protocols - Clean Development Mechanism (CDM)

#### **Global Environmental Issues**

Air Pollution: Effects of Air Pollution, Water Pollution: Sources and Sustainable Wastewater Treatment. Solid Waste: Sources, Impacts, Zero Waste Concept, and 3R Concept. Global Environmental Issues: Resource Degradation, Climate Change, Global Warming, Ozone Layer Depletion, Regional and Local Environmental Issues, Carbon Credits, Carbon Trading, and Carbon Footprint.

# Module II Sustainable Engineering Practices and Energy Sources 23 Hours Sustainable Engineering Concepts

Key Concepts: Factor 4 and Factor 10, Goals of Sustainability, System Thinking, Life Cycle Thinking, and Circular Economy.

#### **Sustainable Habitat**

Basic Concepts of Sustainable Habitat, Green Buildings and Green Materials for Building Construction Material Selection for Sustainable Design - Green Building Certification Methods for Increasing Energy Efficiency of Buildings - Sustainable Cities and Sustainable Transport.

#### **Sustainable Energy Sources**

Basic Concepts of Conventional and Non-Conventional Energy - Solar Energy, Fuel Cells, Wind Energy, Small Hydro Plants, Biofuels - Energy Derived from Oceans and Geothermal Energy.

Course Outcomes	Cognitive Level		
At the end of this course, students will be able to:			
<b>CO1:</b> Apply the principles of sustainability to assess environmental, social, and economic challenges, and implement sustainable development practices in various sectors, including technology, engineering, and urban planning.	Apply		
CO 2: Utilize sustainable engineering concepts such as system thinking, life cycle thinking, and circular economy to design energy-efficient and resource-conscious systems, habitats, and technologies.	Apply		
<b>CO 3:</b> Analyze global environmental issues such as air and water pollution, resource degradation, and climate change, and evaluate their impact on ecosystems and human society using sustainability frameworks and environmental protocols.	Analyze		

СО	PO1	PO2	PO3	PO4	PO5	PO6	PO7	PO8	PO9	PO10	PO11	PO12	PSO1	PSO2
CO1	3	-	-	-	-	-	-	-	-	-	-	-	2	-
CO2	3	-	-	-	-	-	-	-	-	-	-	-	2	-
CO3	3	3	-	-	3	2	2	-	-	2	-	-	2	-

High-3; Medium-2;Low-1

# Text Book(s):

- T1. Allen, D. T. and Shonnard, D. R., "Sustainability Engineering: Concepts, Design and Case Studies", Prentice Hall, 2011
- T2. Twidell, J. W. and Weir, A. D., "Renewable Energy Resources", Taylor & Francis Ltd, 2015.

#### Reference Book(s):

- R1. Bradley. A.S; Adebayo, A.O., Maria, P. "Engineering applications in sustainable design and development", Cengage learning, 2015.
- R2. ECBC Code 2007, "Bureau of Energy Efficiency", New Delhi Bureau of Energy Efficiency Publications
- R3. Ni bin Chang, "Systems Analysis for Sustainable Engineering: Theory and Applications", McGraw-Hill Professional, 2010.

# VERTICALS III GEOTECHNICAL ENGINEERING

Course Code: 23CEE014	Course Title: GROUND IMPROVEMENT TECHNIQUES					
Course Category: Major	Course Level: Advanced					
L: T:P (Hours/Week) 3: 0: 0	Credits: 3	Total Contact Hours: 45	Max Marks:100			

The course is intended to impart knowledge on properly devising alternative solutions to the problematic soils in the field, especially before, during and after the construction of buildings, bridges, highways, tunnels and dams.

Module I 23 Hours

#### PROBLEMATIC SOILS

Different types of problematic soils – Lateritic, Black cotton, Alluvial - Origin, formation, preloading -Engineering properties of soft, weak and compressible deposits - Need for ground improvement – Emerging trends in ground improvement. – Relative merits and demerits of different techniques - Selection of ground improvement techniques based on soil conditions.

#### DRAINAGE AND DEWATERING METHODS

Drainage techniques - single, multi stage, vacuum well point, foundation drains, vertical drains, blanket drains - Electro-osmosis - Dewatering methods - Sumps and interceptor ditches - Design of dewatering systems, vacuum consolidation, Electro-kinetic dewatering -Seepage analysis for two dimensional flow-fully and partially penetrating slots in homogenous deposits.

Module II 22 Hours

# EARTH REINFORCEMENT AND GROUTING TECHNIQUES

Mechanism and concept of earth reinforcement - Geosynthetics : Geotextiles- types, functions and applications of geogrids and geomembranes — Permeation grouting, compaction grouting, jet grouting, grouting in difficult conditions - Seepage control in soil under dams and for cut off walls - Stabilization grouting for under pinning - Soil nailing, rock anchoring, micro-piles.

# IN-SITU TREATMENT OF COHESIVE AND COHESIONLESS SOILS

Consolidation of cohesive and densification of cohesionless soils – Mechanical stabilization, chemical stabilization, hydraulic modification – Stabilization with cement, lime and chemicals – Stabilization of expansive soils – Under reamed piles - Stone columns - Case studies of recent ground improvement projects on cohesive and cohesionless soils.

Course Outcomes	Cognitive	
At the end of this course, students will be able to:	Level	
CO.1 Explain the characteristics of problematic soils and Identify the methods available in the design of dewatering and drainage process.	Apply	
CO.2 Explain the concept of earth reinforcement (geosynthetics) and grouting techniques available and used in the current scenario.	Apply	
CO.3 Prepare the report of various ground improvement techniques based on the soil conditions.	Apply	

СО	PO1	PO2	PO3	PO4	PO5	PO6	PO7	PO8	PO9	PO10	PO11	PO12	PSO1	PSO2
CO1	3	-	-	-	-	-	-	-	-	-	-	-	3	-
CO2	3	-	-	-	-	-	-	-	-	-	-	-	3	-
CO3	3	-	-	-	-	-	-	-	2	2	-	-	3	-

# Text Book(s):

- T1. Purushothama Raj, P., "Ground Improvement Techniques", Laxmi Publications (P) Ltd., New Delhi, 2005.
- T2. Nihar Ranjan Patra, "Ground Improvement Techniques", Vikas Publishing House, First Edition, 2012.
- T3. Buddhima I. and Jian J.C., "Ground Improvement: Case Histories", Elsevier Publications, 2005.

- R1. Moseley, M.P and Kirsch. K., "Ground Improvement", Spon Press, Taylor and Francis Group, London, 2<sup>nd</sup> Edition, 2004.
- R2. Mittal.S, "An Introduction to Ground Improvement Engineering", Medtech Publisher, First Edition, 2013.
- R3. Jones C.J.F.P. "Earth Reinforcement and Soil Structure", Thomas Telford Publishing, 1996.

Course Code: 23CEE015	Course Title: SUBSURFACE INVESTIGATION AND INSTRUMENTATION						
Course Category: Major		Course Level: Advanced					
L: T:P (Hours/Week) 3: 0: 0	Credits: 3	Total Contact Hours: 45	Max Marks:100				

The course is intended to impart knowledge on preparation of soil exploration report based on laboratory, field exploration and testing techniques.

Module I 23 Hours

#### **EXPLORATION TECHNIQUES**

Scope and objectives - planning an exploration program - location – spacing – depth of borings – sampling techniques - types of samplers - stabilization of bore holes—Methods of boring and drilling - non-displacement and displacement methods, drilling in difficult subsoil conditions - limitations of various drilling techniques - geophysical exploration methods and interpretation – soil profile – bore logs — soil investigation and exploration reports.

#### **IN-SITU TESTING**

Field tests – importance - penetration testing – standard penetration test – static cone penetration test – dynamic cone penetration test – plate load test – field vane shear test – pressure meter test – field permeability test - procedure, limitations, correction and data interpretation.

Module II 22 Hours

# **INSTRUMENTATION**

Instrumentation in soil engineering – pore pressure – ground water table – strain gauges – resistance and induction type – load cells – earth pressure cells – settlement and heave gauges – piezometers and slope indications – inclinometer.

#### SPECIAL STRUCTURES

Challenges in special structures – bridges, airport runway, tunnels, transmission towers, offshore structures, underground structures – Design considerations – process of monitoring the investigation and construction activities – Report preparation.

Course Outcomes	Cognitive Level		
At the end of this course, students will be able to:	Cognitive Level		
CO.1 Explain the various methods of soil exploration techniques with different soil conditions.	Apply		
CO.2. Explain the methods of instrumentation and special structures	Apply		
CO.3 Prepare the soil investigation and construction progress report for the various geotechnical investigations.	Apply		

СО	PO1	PO2	PO3	PO4	PO5	PO6	P07	PO8	PO9	PO10	PO11	PO12	PSO1	PSO2
CO1	3	-	-	-	-	-	-	-	-	-	-	-	3	-
CO2	3	-	-	-	-	-	-	-	-	-	-	-	3	-
CO3	3	-	-	-	-	-	-	-	3	3	-	-	3	-

# Text Book(s):

- T1. Alam Singh and Chowdhary, G.R., "Soil Engineering in Theory and Practice" Volume 2, Geotechnical Testing and Instrumentation, CBS Publishers and Distributors, New Delhi, 2006.
- T2. Hunt, R.E., "Geotechnical Engineering Investigation Manual", McGraw Hill, 2005.

- R1. Winterkorn, H.F. and Fang, H.Y., "Foundation Engineering Hand Book", Nostrand Reinhold, 1994.
- R2. Look, B. G, "Handbook of Geotechnical Investigation and Design Tables", Second Edition, Netherlands, CRC Press, 2017.

Course Code: 23CEE016	Course Title: ENGINEERING BEHAVIOUR OF SOILS							
Course Category: Major	Course Level: Intermediate							
L: T:P (Hours/Week) 3: 0: 0	Credits:3	Total Contact Hours: 45	Max Marks:100					

The course is intended to gain the knowledge of the basic mechanics which governs the physio chemical, engineering, swell and shrinkage behavior of soil.

Module I 23 Hours

#### SOIL DEPOSITS AND CLAY MINERALS

Types of soils – different soil deposits and their engineering properties – composition and structure of clay minerals – classification and identification – anion and cation exchange capacity of clays – specific surface area – bonding in clays.

#### PHYSIO CHEMICAL BEHAVIOUR OF SOILS

Physio chemical behaviour of soils – diffused double layer theory – computation of double layer distance – dielectric constant – temperature on double layer – ion exchange – cation exchange capacity – cause, fixation and determination of cation exchange effect– exchangeable cations - types of soil water – water interactions - soil structure.

#### **ENGINEERING PROPERTIES OF SOILS**

Compressibility, shear strength and permeability behaviour of fine and coarse grained soils – mechanisms - factors influencing engineering properties – liquefaction potential – causes and consequences - soil suction – determination of suction potential – collapsible soil – its identification – effect on foundation.

Module II 22 Hours

# **SWELLING AND SHRINKAGE BEHAVIOUR OF SOILS**

Problems associated with swelling and shrinkage behaviour of soils – causes, consequences and mechanisms – factors influencing swell – shrink characteristics – swell potential – swell pressure – volume changes and engineering problems in the field - soil fabric and measurement – sensitivity, thixotrophy of soils – soil suction – identification of expansive clays.

# **CONDUCTION PHENOMENA OF SOIL BEHAVIOUR**

Conduction in soils – hydraulic, electrical, chemical and thermal flows in soils – applications - coupled flows – Electro-kinetic process – thermo osmosis - electro osmosis – prediction of engineering behaviour of soils using index properties – empirical equations and their applicability.

Course Outcomes	Cognitive Level		
At the end of this course, students will be able to:	Cognitive Level		
CO.1 Examine the physio chemical properties and engineering properties with different soil.	Apply		
CO.2 Interpret the swell behavior with different soil and describe the hydraulic, electrical, chemical and thermal flows in soils and its applications.	Apply		
CO.3 Prepare the report of the tests conducted for engineering behavior of locally available soil deposits.	Apply		

СО	PO1	PO2	PO3	PO4	PO5	PO6	PO7	PO8	PO9	PO10	PO11	PO12	PSO1	PSO2
CO1	3	-	-	-	-	-	-	-	-	-	-	-	3	
CO2	3	-	-	-	-	-	-	-	-	-	-	-	3	-
CO3	3	-	-	-	-	-	-	-	2	2	-	-	3	-

# Text Book(s):

- T 1. Mitchell, J. K. "Fundamentals of Soil Behaviour, John Wiley and sons", New York, 2007
- T 2. Das, B.M., "Advanced soil Mechanics", Taylor and Francis, 2019.
- T 3. Gulhati, S. K. and Datta M. "Geotechnical Engineering" Tata Mcgraw-Hill Company Ltd., 2008.

- R 1. Lambe, T.W. and Whitman, R.V., "Soil Mechanics", John Wiley and Sons,1987.
- R 2. Coduto, D. P. "Geotechnical Engineering, Principles and Practices", Pearson Education International, New Jersey, 2002.

Course Code: 23CEE017	Course Title: SHALLOW FOUNDATIONS							
Course Category: Major	Course Level: Advanced							
L: T:P (Hours/Week) 3: 0: 0	Credits: 3	Total Contact Hours: 45	Max Marks:100					

The course is intended to understand the various aspects related to shallow foundations and its design in the field of Civil Engineering.

Module I 23 Hours

# **TYPES AND SELECTION OF FOUNDATIOS**

Types of foundations – types of shallow foundation – design concept - general requirements - additional consideration - selection of type of foundation - hostile environment - structural integrity – economy, foundation drainage and water proofing.

#### **BEARING CAPACITY**

Theories of bearing capacity – ultimate bearing capacity – factors affecting bearing capacity -evaluation of bearing capacity from in-situ tests – safe bearing capacity – bearing capacity of foundations in slope – effect of ground water table and eccentricity of foundations– codal provisions.

# SETTLEMENT AND ALLOWABLE BEARING PRESSURE

Component of settlement - immediate, primary and secondary consolidation settlementstress path method of settlement evaluation-layered soil - construction period correction evaluation from in-situ tests - allowable settlement - allowable bearing pressure - codal provisions.

Module II 22 Hours

# **DESIGN OF FOUNDATIONS**

Analysis of foundation - isolated - strip - combined footings and mat foundations - conventional - elastic approach - soil structure interaction principles - application - numerical techniques - software applications.

# FOUNDATION FOR SPECIAL CONDITIONS

Structural design of shallow foundations – limit state method-codal provisions- special foundations - foundation design in relation to ground movements - foundation on compressible fills – foundation for tower-design of foundation for seismic forces - codal provisions.

Course Outcomes	Cognitive Level		
At the end of this course, students will be able to:	Cognitive Level		
CO.1 Classify and Identify the suitable type of foundation based on soil condition and estimate the safe bearing capacity.	Apply		
CO.2 Design of isolated, strip, combined and mat foundation.	Apply		
CO.3 Prepare a report of the design of shallow foundation for the existing building.	Apply		

СО	PO1	PO2	PO3	PO4	PO5	PO6	P07	PO8	PO9	PO10	PO11	PO12	PSO1	PSO2
CO1	3	-	-	-	-	-	-	-	-	-	-	-	3	2
CO2	3	-	2	-	-	2	-	-	-	-	-	-	3	2
CO3	3	-	-	-	-	-	-	-	2	2	-	-	3	-

# Text Book(s):

- T 1. Bowles, J.E., "Foundation Analysis and Design", 5<sup>th</sup> Edition, McGraw Hill, New York, 1996.
- T 2. Das, B.M., 'Principles of Foundation Engineering, Design and Construction", Fourth Edition, PWS Publishing, 2017.
- T 3. Donald P. Coduto, "Foundation Design Principles and Practices", Prentice Hall, Inc., Englewood Cliffs, New Jersey, 2001.
- T 4. Nainan P. Kurian, "Design of Foundation Systems, Principles and Practices", Narosa Publishing House, Third Edition, 2006.
- T 5. Muni Budhu, "Soil Mechanics and Foundation", John Wiley and Sons INC, 2000.

- R 1. Poulos, H.G., Davis, E.H., "Pile foundation analysis and design", John Wiley and Sons, New York, 1980
- R 2. Cernica, J.N. "Geotechnical Engineering Foundation Design", John Wiley and Sons, Inc., 1995.
- R 3. Tomlinson, M.J. "Foundation engineering", ELBS, Longman Group, U.K. Ltd., England, 1995.
- R 4. Winterkorn, H.F. and Fang, Y.F., "Foundation Engineering Handbook", Van Nostrand Reinhold, 1994.
- R 5. Day, R.W., "Geotechnical and Foundation Engineering, Design and Construction", McGraw Hill, 1999.

Course Code: 23CEE018	Course Title: DEEP FOUNDATIONS				
Course Category: Major	Course Level: Advanced				
L: T:P (Hours/Week) 3: 0: 0	Credits:3	Total Contact Hours:45	Max Marks:100		

The course is intended to gain the knowledge in different types of deep foundations and to estimate the load carrying capacity on various soil conditions.

Module I 23 Hours

# **CLASSIFICATIONS AND LOAD CAPACITY PILES**

Necessity of pile foundation – classification of piles – factors governing choice of type of pile – load transfer mechanism – piling equipments and methods – effect of pile installation on soil condition. Allowable load of piles and pile groups – static and dynamic methods – for cohesive and cohesionless soil – negative skin friction – group efficiency – pile driving formulae - limitation – wave equation application – interpretation of field test and pile load test results – settlement of piles and pile group - codal provisions.

# LATERAL AND UPLIFT LOAD EVALUATION OF PILES

Piles under lateral loads – broms method, elastic, p-y curve analyses – batter piles – response to moment – piles under uplift loads – under reamed piles – drilled shaft – lateral and pull out load tests – codal provision.

Module II 22 Hours

# STRUCTURAL DESIGN OF PILE AND PILE GROUPS

Structural design of pile – structural capacity – pile and pile cap connection – pile cap design – shape, depth, assessment and amount of steel – truss and bending theory-reinforcement details of pile and pile caps – pile raft system – basic interactive analysis – pile subjected to vibration – codal provision.

#### SHEET PILES

Sheet piles structures- cantilever sheet pile walls in granular and cohesive soils – anchored bulk head – free earth support method – fixed earth support method – lateral earth pressure on braced sheet piles.

#### WELL FOUNDATIONS

Well foundation - design and construction - bearing capacity, settlement and lateral resistance stability of well foundation - drilled shaft - construction procedures - design considerations - load carrying capacity and settlement analysis.

Course Outcomes	Cognitive Lovel		
At the end of this course, students will be able to:	Cognitive Level		
CO.1 Classify the pile foundation and estimate the pile capacity and settlement of piles and pile group.	Apply		
CO.2 Design of structural pile, pile cap, sheet piles and well foundation.	Apply		
CO.3 Prepare a case study report of special foundation of existing monuments.	Apply		

СО	PO1	PO2	PO3	PO4	PO5	PO6	P07	PO8	PO9	PO10	PO11	PO12	PSO1	PSO2
CO1	3	-	-	-	-	-	-	-	-	-	-	-	3	2
CO2	3	-	2	-	-	2	-	-	-	-	-	-	3	2
CO3	3	ı	-	-	-	ı	-	ı	2	2	-	-	3	-

# Text Book(s):

- T 1. Bowles, J.E., "Foundation Analysis and Design", 5<sup>th</sup> Edition, McGraw Hill, New York, 1996.
- T 2. Das, B.M., 'Principles of Foundation Engineering, Design and Construction", Fourth Edition, PWS Publishing, 2017.
- T 3. Donald P. Coduto, "Foundation Design Principles and Practices" Prentice Hall, Inc., Englewood Cliffs, New Jersey, 2001.
- T 4. Nainan P. Kurian, "Design of Foundation Systems, Principles and Practices", Narosa Publishing House, Third Edition, 2006.
- T 5. Muni Budhu, "Soil Mechanics and Foundation", John Wiley and Sons, INC, 2000.

- R 1. Poulos, H.G., Davis, E.H., "Pile Foundation Analysis and Design", John Wiley and Sons, New York, 1980.
- R 2. Cernica, J.N. "Geotechnical Engineering Foundation Design", John Wiley and Sons, Inc., 1995.
- R 3. Tomlinson, M.J. "Foundation Engineering", ELBS, Longman Group, U.K. Ltd., England, 1995.

Course Code: 23CEE019	Course Title: SOIL DYNAMICS AND MACHINE FOUNDATIONS					
Course Category: Major		Course Level: Advanced				
L: T:P (Hours/Week) 3: 0: 0	Credits: 3	Total Contact Hours: 45	Max Marks:100			

The course is intended to understand the theory of vibrations and behavior of soils under dynamic loads so that to design foundations for various types of machines.

Module I 22 Hours

#### THEORY OF VIBRATION

Introduction – nature of dynamic loads – fundamentals of vibration - vibrations of single and multi degree freedom system – free vibrations of spring – mass systems – forced vibrations – resonance - viscous damping - Principles of vibration measuring instruments - effect of transient and pulsating loads.

#### **DYNAMIC SOIL PROPERTIES**

Dynamic stress-strain characteristics – principles of measuring dynamic properties – laboratory techniques – field tests – factors affecting dynamic properties - typical values - dynamic bearing capacity – dynamic earth pressure.

Module II 23 Hours

#### MACHINE FOUNDATIONS

Types of Machines and Foundations – General requirements – Design approach for machine foundation - Vibration analysis – Elastic Half-Space theory – Mass-spring-dashpot model – Permissible amplitudes – Permissible bearing pressures.

#### **DESIGN OF MACHINE FOUNDATIONS**

General requirements – evaluation of design parameters – analysis and design of block type and framed type machine foundations – modes of vibration of a rigid foundation – foundations for reciprocating machines, impact machines, two-cylinder vertical compressor, double-acting steam hammer – codal recommendations.

#### INFLUENCE OF VIBRATION AND REMEDIATION

Mechanism of liquefaction – influencing factors- vibration isolation – types of isolation - active and passive isolation – methods of isolation – use of springs and damping materials – properties of isolating materials – vibration control of existing machine foundation.

Course Outcomes	Cognitive Level		
At the end of this course, students will be able to:	Cognitive Level		
CO.1 Illustrate the importance of learning soil dynamics and the theory behind vibrations.	Apply		
CO.2 Design of various types of machine foundation.	Apply		
CO.3 Prepare a report of importance of design of a machine foundation	Apply		

СО	PO1	PO2	PO3	PO4	PO5	PO6	P07	PO8	PO9	PO10	PO11	PO12	PSO1	PSO2
CO1	3	-	-	-	-	-	-	-	-	-	-	-	3	2
CO2	3	-	2	-	-	2	-	-	-	-	-	-	3	2
CO3	3	-	-	-	-	-	-	-	2	2	-	-	3	-

# Text Book(s):

- T 1. Saran, S., "Soil Dynamics and Machine Foundations", Galogotia Publications Pvt. Ltd., New Delhi, 1999.
- T 2. Prakash, S and Puri, V.K., "Foundations for Machines", McGraw Hill Book Company, New York, 1987.
- T 3. Kameswara Rao, N.S.V., "Dynamics soil tests and applications", Wheeler Publishing, New Delhi, 2000.

- R 1. Barken, D. D., "Dynamics of bases and foundations", McGraw Hill, New York., 2000
- R 2. Krammer, S., "Geotechnical Earthquake Engineering", Pearson Education Pvt. Ltd. New Delhi, 2003.
- R 3. Moore, P.J., "Analysis & Design of Foundations for Vibrations", Oxford & IBH, 2006.

Course Code: 23CEE020	Course Title: REINFORCED SOIL STRUCTURES				
Course Category: Major	Course Level: Advanced				
L: T:P (Hours/Week) 3: 0: 0	Credits: 3	Total Contact Hours: 45	Max Marks:100		

The course is intended to gain the knowledge in the concept of geosynthetics, reinforced materials and their behavior and their applications in different civil engineering design.

Module I 23 Hours

# PRINCIPLES AND MECHANISMS

Historical background – initial and recent developments – principles – concepts and mechanisms of reinforced soil – factors affecting behaviour and performance of soil – reinforcement interactions.

#### REINFORCING MATERIALS

Materials used in reinforced soil structures – fill materials, reinforcing materials, metal strips, and geosynthetics – bamboo – timber – facing elements – properties methods of testing – advantages and disadvantages – influence of environmental factors on the performance of geosynthetic materials.

#### GEOSYNTHETICS AND APPLICATIONS

Geosynthetics in roads – geosynthetics in landfills – barrier walls - soil nailing – soil-nail interaction – behaviour in seismic conditions - case studies of reinforced dams, embankments, pavements, railroads, foundations.

Module II 22 Hours

# **DESIGN PRINCIPLES**

Design aspects of reinforced soil – soil reinforcement function – separator, filtration, drainage, barrier function – design and applications of reinforced soil of various structures – retaining walls – foundations – embankments and slopes.

#### **DESIGN FOR FUNCTIONS**

Geotextiles - requirement for design of separation - filtration - general behaviour - filtration behind retaining wall, under drains, erosion control and silt fence - drainage design - liners for liquid containment - geo membrane and geosynthetic clay liners.

Course Outcomes	Comitive Level
At the end of this course, students will be able to:	Cognitive Level
CO.1 Explain the concept and mechanism of reinforced soil structures and the factors affecting the performance.	Apply
CO.2 Design the structures for geosynthetics applications like separation, filtration, reinforcement and barrier.	Apply
CO.3 Prepare a report on the highway project to reinforce soil using strips, grids, anchors, chains, and other materials	Apply

СО	PO1	PO2	PO3	PO4	PO5	PO6	PO7	PO8	PO9	PO10	PO11	PO12	PSO1	PSO2
CO1	3	-	-	-	-	-	-	-	-	-	-	-	3	-
CO2	3	-	-	-	-	-	-	-	-	-	-	-	3	-
CO3	3	-	-	-	-	-	-	-	2	2	-	-	3	-

# Text Book(s):

- T 1. Sivakumar Babu, G.L., An Introduction to Soil Reinforcement and Geosynthetics, University Press (India), Pvt. Ltd., Hyderabad, 2006.
- T 2. Jewell, R.A., Soil Reinforcement with Geotextile, CIRIA, London, 1996.
- T 3. Koerner, R.M., Designing with Geosynthetics, Third Edition, Prentice Hall, 1997.

- R 1. Jones, C.J.F.P., Earth Reinforcement and Soil Structures, Earthworks, London, 1982.
- R 2. Ramanatha Ayyar, T.S., Ramachandran Nair, C.G. and Balakrishna Nair, N., Comprehensive Reference Book on Coir Geotextile, Centre for Development for Coir Technology, 2002.
- R 3. Muller, W.W. HDPE Geomembranes in Geotechnics, Springer, New York 2007.

# VERTICALS IV WATER RESOURCE ENGINEERING

Course Code:	Course Ti	Course Title: HYDROLOGY						
Course Category: Major		Course Level: Intermediate						
L:T:P (Hours/Week) 3: 0: 0	Credits:3	Total Contact Hours:45	Max Marks:100					

This course covers key drivers of water resources and hydrological processes in catchments, with an emphasis on modeling surface water problems like runoff and hydrographs. It explores hydrological extremes such as floods and droughts and their management.

Module I 23 Hours

#### PRECIPITATION AND ABSRACTIONS

Hydrological cycle - Meteorological measurements – Requirements, types and forms of precipitation - Rain gauges - Spatial analysis of rainfall data using Thiessen and Isohyetal methods - Interception - Evaporation. Horton's equation, pan evaporation measurements and evaporation - Infiltration-Horton's equation - double ring infiltrometer, infiltration indices.

#### **RUNOFF**

Watershed, catchment and basin - Catchment characteristics - factors affecting runoff - Run off estimation using empirical – Strange's table and SCS methods – Stage discharge relationships flow measurements- Hydrograph – Unit Hydrograph – IUH

22 Hours

#### Module II

#### FLOOD AND DROUGHT

Natural Disasters-Flood Estimation- Frequency analysis- Flood control- Definitions of droughts Meteorological, hydrological and agricultural droughts- IMD method-NDVI analysis- Drought Prone Area Programme (DPAP)

#### **RESERVOIRS**

Classification of reservoirs, General principles of design, site selection, spillways, elevation – area - capacity - storage estimation, sedimentation - life of reservoirs – rule curve

#### **GROUNDWATER MANAGEMENT**

Origin- Classification and types - properties of aquifers- governing equations – steady and unsteady flow - artificial recharge - RWH in rural and urban areas

Course Outcomes	Cognitive
At the end of this course, students will be able to:	Level
<b>CO1:</b> Apply knowledge of key drivers and hydrological processes to analyze their integrated behavior in catchments through hydrological models.	Apply
<b>CO2:</b> Apply management strategies to mitigate hydrological extremes such as floods and droughts.	Apply
<b>CO3:</b> Prepare a report on the development and implementation of rainwater harvesting (RWH) systems for rural and urban areas, integrating spatial rainfall analysis and reservoir design.	Apply

#### **Course Articulation Matrix**

CO	PO1	PO2	PO3	PO4	PO5	PO6	PO7	PO8	PO9	PO1	PO1	PO1	PSO	PSO	
----	-----	-----	-----	-----	-----	-----	-----	-----	-----	-----	-----	-----	-----	-----	--

										0	1	2	1	2
CO1	2	-	•	-	-	-	-	-	-	•	-	-	2	•
CO2	2	-	-	-	-	-	-	-	-	-	-	-	2	-
CO3	2	-	-	-	-	-	-	-	2	2	-	-	2	-

High-3; Medium-2; Low-1

# Text Book(s):

- T1. Subramanya, K., "Engineering Hydrology"- Tata McGraw Hill, 2010
- T2. Jayarami Reddy, P., "Hydrology", Tata McGraw Hill, 2008.

- R1. Garg. S. K., "Hydrology and Water Resources Engineering", Khanna Publishers-Delhi, 2010.
- R2. Ven Te Chow, Maidment, D.R., and Mays, L.W., "Applied Hydrology", McGraw Hill International Book Company, 1998.
- R3. Raghunath. H.M., "Hydrology", Wiley Eastern Ltd., 1998.

Course Code: 23CEE022			Course Title: GROUNDWATER ENGINEERING				
Course Category: M	ajor		Course Level: Intermediate				
L:T:P(Hours/Week) :: 3:0:0 Credits: 3			Total Contact Hours: 45	Max Marks:100			

The course is intended to learn the basics of groundwater hydrology, outline the objectives of groundwater hydraulics, understand the various types of wells, its construction and maintenance, know about the different method of evaluation of aquifer parameters, and to study the concepts involved in modeling and recharge of groundwater.

Module I 23 Hours

#### **GROUNDWATER HYDROLOGY**

Introduction- Water bearing formations- geological formation of water supply-subsurface distribution of water – hydrological cycle – sources of groundwater – types of aquifers – aquifer parameters – groundwater development and potential in India

# **GROUNDWATER HYDRAULICS**

Groundwater flow- Permeability – Transmissibility – Darcy's law and its limitations – Properties of aquifer materials – Radial flow towards a well in a confined and unconfined aquifer – Relation of well size to yield – unsteady flow conditions – determination of aquifer constants – Theis method – Jacob's method – Chow's method – Theis recovery method – Conditions to check for steady state – Well losses and well efficiency

Module II 22 Hours

#### WELLS AND EXPLORATION

Types of wells – water well design – drilling of tubewells – drilling methods – percussion drilling – rotary drilling – auger core drilling and water jet methods – construction of wells – collector wells and infiltration wells – construction of strainer type tube wells- types of strainers – Construction of cavity type tube wells – Construction of gravel packed wells – Construction of open wells - testing yield of tube wells

# **EVALUATION OF AQUIFER PARAMETERS**

Pumping test analysis – Recuperation test – well characteristics – well capacity – confined and unconfined aguifer – groundwater investigation – subsurface geophysical methods

# **GROUNDWATER QUALITY AND CONSERVATION**

Groundwater development – hydrological maps – groundwater quality standards – groundwater contamination – seawater intrusion – control measures – Groundwater recharge methods – Groundwater modelling

Course Outcomes	Cognitive Level		
At the end of this course, students will be able to:			
CO1: Apply the principles of groundwater hydrology to analyze	Apply		
the movement of groundwater in various settings.			
CO2: Classify different types of wells and implement appropriate	Apply		
methods for their construction, maintenance, and management.			
CO3: Prepare a report on the methods for evaluating aquifer	Apply		
parameters, groundwater recharge, and modelling strategies.			

СО	PO1	PO2	PO3	PO4	PO5	PO6	P07	PO8	PO9	PO10	PO11	PO12	PSO1	PSO2
CO1	2	-	-	-	-	-	-	-	-	-	-	-	2	-
CO2	2	-	-	-	-	-	-	-	-	-	-	-	2	-
CO3	2	-	-	-	-	-	-	-	2	2	-	-	2	-

High-3; Medium-2; Low-1

# Text Book(s):

- T1. Todd, D.K., Mays, L.W., "Groundwater Hydrology", John Wiley and Sons, New York, 2005.
- T2. Raghunath, H.M., "Groundwater Hydrology", Wiley Eastern Ltd., Third edition, New Age International, 2007.
- T3. R.N. Saxena, Gupta, D.C., "Elements and Hydrology and groundwater", PHI Learning private limited, 2017.

# Reference Book(s):

- R1. Murthy, V.V.N., "Land and water management engineering", Kalyani publishers, New Delhi, 1985.
- R2. Delleur, J.W., "The Handbook of groundwater engineering", CRC Press, Taylor and Francis Group, 2007.

#### Web References:

- 1. https://nptel.ac.in/courses/105105042
- 2. <a href="https://nptel.ac.in/courses/105101214">https://nptel.ac.in/courses/105101214</a>

Course Code: 23CEE023			Course Title: IRRIGATION MANAGEMENT				
Course Category: Ma	ajor		Course Level: Intermediate				
L:T:P(Hours/Week) ::3:0:0	Credits: 3		Total Contact Hours: 45	Max Marks:100			

This course is intended to expose the students to the irrigation development of India, understand the various systems of irrigation and their performance indicators, learn the various aspects of main system management, inculcate the principles of participatory irrigation management, outline the policies related to irrigation.

Module I 23 Hours

#### IRRIGATION DEVELOPMENT IN INDIA

Importance of Irrigation in Agriculture - Historical evolution of irrigation in India - Irrigation development during pre-colonisation - Colonisation and post-colonization - Different types of Irrigation prevalent in India: Warabandi, Shejpali and South Indian systems - Focus of Irrigation in India - Command area development approach and farmers" participation.

# **IRRIGATION SYSTEMS AND PERFORMANCE INDICATORS**

Systems classification - Institutions for irrigation management—Diagnostic Analysis of Irrigation Systems -Rehabilitation and modernization — Performance indicators — Improving system performance — Conjunctive management — constraints faced.

#### MAIN SYSTEM MANAGEMENT

Main system components – Reservoir allocation rule, Operating rule and optimization methods to improve main system performance - irrigation scheduling – Constraints.

Module II 22 Hours

#### COMMAND AREA DEVELOPMENT AND PARTICIPATORY IRRIGATION MANAGEMENT

Command area development principles – Participatory Irrigation Management and Irrigation management transfer – Case studies – Constraints.

# **IRRIGATION POLICY**

Present status of irrigation policy and institutions – Irrigation related conflicts – Institutional transformation needed – Constraints in effecting institutional transformation – Irrigation financing – Water pricing – Water market – Policy changes.

Course Outcomes	Cognitive Level
At the end of this course, students will be able to:	
CO1: Apply principles of irrigation development in India to analyze	Apply
its impact on agricultural and water management practices.	
CO2: Apply principles of participatory irrigation management to	Apply
resolve conflicts and enhance water use efficiency.	
<b>CO3:</b> Prepare a report for the implementation of policies related to	Apply
irrigation for sustainable water resource management.	_

СО	PO1	PO2	PO3	PO4	PO5	PO6	P07	PO8	PO9	PO10	PO11	PO12	PSO1	PSO2
CO1	2	-	-	-	-	-	-	-	-	-	-	1	2	-
CO4	2	-	-	-	-	-	-	-	-	-	-	-	2	-
CO5	2	-	-	-	-	-	-	-	2	2	-	1	2	-

High-3; Medium-2; Low-1

# Text Book(s):

T1. Rakesh Hooja, "Management of Water for Agriculture: Irrigation, Water sheds and Drainage", Rawat Publications, New Delhi, 2006.

T2. Kijne, J.W., Barker, R and Molden, D,"Water Productivity in Agriculture; Limits and Opportunities for improved", CABI Publishing, Walling ford, U.K, 2003.

# Reference Book(s):

R1. Giodano.M and Villbolth K.G, "The Agricultural Ground Water Revolution -Opportunities and threats to development", CABI Publishing, Walling ford, U.K, 2007.

### Web References:

- 1. <a href="https://nptel.ac.in/courses/105108081">https://nptel.ac.in/courses/105108081</a>
- 2. http://www.irrigationtoolbox.com/NEH/Part652\_NationalIrrigationGuide/ch9.pdf

Course Code: 23CE	E024	Cou	rse Title: IRRIGATION WATER QUALITY				
Course Category: M	ajor		Course Level: Intermediate				
L:T:P(Hours/Week) :: 3:0:0	Credits: 3		Total Contact Hours: 45	Max Marks:100			

The course is intended to understand the physical and chemical characteristics of irrigation water, study the role of salinity in irrigation water, learn the various sources of pollution, understand the recycling and reuse techniques adopted in irrigation, and discuss the water quality standards and models.

Module I 23 Hours

#### WATER QUALITY

Physical and chemical properties of water – Suspended and dissolved solids – EC and pH – major ions –. Water quality investigation – Sampling design - Samplers and automatic samplers - Data collection platforms – Field kits – Water quality data storage, analysis and inference – Software packages

#### SALINITY

Water quality for irrigation – Salinity and permeability problem – Root zone salinity - Irrigation practices for poor quality water – Saline water irrigation – Future strategies

# WATER POLLUTION

Sources and Types of pollution – Organic and inorganic pollutants - BOD – DO relationships – impacts on water resources – NPS pollution and its control – Eutrophication control - Water treatment technologies - Constructed wetland.

Module II 22 Hours

#### RECYCLING AND REUSE OF WATER

Multiple uses of water – Reuse of water in agriculture – Low-cost waste water treatment technologies - Economic and social dimensions - Packaged treatment units – Reverse osmosis and desalination in water reclamation.

#### WATER QUALITY MANAGEMENT

Principles of water quality – Water quality classification – Water quality standards - Water quality indices – TMDL Concepts – Water quality models.

Course Outcomes	Cognitive Level
At the end of this course, students will be able to:	
CO1: Apply knowledge of the physical and chemical characteristics of	Apply
irrigation water to evaluate its quality for agricultural purposes.	
CO2: Identify sources of pollution affecting irrigation water and apply	Apply
appropriate control and treatment methods.	
CO3: Prepare a report on the implementation of recycling and reuse	Apply
techniques in irrigation supported by water quality modelling tools.	

СО	PO1	PO2	PO3	PO4	PO5	PO6	P07	PO8	PO9	PO10	PO11	PO12	PSO1	PSO2
CO1	2	-	-	-	-	-	-	-	-	-	-	Ī	2	-
CO2	2	-	-	-	-	-	-	-	-	-	-	Ī	2	-
CO3	2	-	-	-	-	-	-	-	2	2	-	-	2	-

High-3; Medium-2; Low-1

# Text Book(s):

- T1. George Tchobanoglous, Franklin Louis Burton, Metcalf & Eddy, H. David Stense, "Wastewater Engineering: Treatment and Reuse", McGraw-Hill, 2002.
- T2. Vladimir Novonty, "Water Quality: Diffuse pollution and watershed Management", 2<sup>nd</sup> edition, John Wiley & Sons, 2003 Reference Book(s):
- R1. Mackenzie L Davis, David A Cornwell, "Introduction to Environmental Engineering", McGraw- Hill 2006.
- R2. Stum, M and Morgan, A., "Aquatic Chemistry", Plenum Publishing company, USA, 1985. R3. Lloyd, J.W. and Heathcote, J.A., "Natural inorganic chemistry" in relation to groundwater resources, Oxford University Press, Oxford, 1988.

Course Code: 23CEFU25			rse Title: WATERSHED CONSERVATION AND NAGEMENT				
Course Category: Major			Course Level: Intermediate				
L:T:P(Hours/Week) :: 3:0:0 Credits: 3			Total Contact Hours: 45	Max Marks:100			

The course is intended to learn about the watershed concepts, understand the various soil conservation measures, become aware of the watershed harvesting techniques, develop a watershed management plan, and understand the role of remote sensing and GIS in watershed conservation.

Module I 23 Hours

#### WATERSHED CONCEPTS

Watershed- Need for an integrated approach – Influencing factors; Geology – Soil – Morphological characteristics – Toposheet – Delineation – Codification – Prioritization of watershed

#### **SOIL CONSERVATION MEASURES**

Types of erosion – Water and wind erosion; Causes, factors, effects and control – Soil conservation measure: Agronomical and mechanical – Estimation of soil loss – Sedimentation

# WATER HARVESTING AND CONSERVATION

Water harvesting techniques – Micro catchments – Design of small water harvesting structures – Farm ponds – Percolation Tanks – Yield of a catchment

Module II 22 Hours

#### WATERSHED MANAGEMENT

Watershed development plan – Entry point activities – Estimation – Watershed economics – Agroforestry – Grassland management – Wasteland management – Watershed approach in government programmes – Developing collaborative know how – People's participation – Evaluation of watershed management

#### GIS FOR WATERSHED MANAGEMENT

Applications of Remote Sensing and Geographical Information System – Role of decision support system – Conceptual models and case studies

Course Outcomes	Cognitive Level
At the end of this course, students will be able to:	
CO1: Apply the concepts of watersheds to analyze and manage	Apply
watershed processes and their impact on water resources.	
CO2: Evaluate causes and effects of soil erosion, and implement	Apply
control measures for effective soil conservation.	
CO3: Prepare a management plan for watershed conservation,	Apply
integrating remote sensing and GIS tools.	

СО	PO1	PO2	PO3	PO4	PO5	PO6	PO7	PO8	PO9	PO10	PO11	PO12	PSO1	PSO2
CO1	2	-	-	-	-	-	-	-	-	-	-		2	-
CO2	2	-	-	-	-	-	-	-	-	-	-	-	2	-
CO3	2	-	-	-	-	-	-	-	2	2	-	-	2	-

High-3; Medium-2; Low-1

# Text Book(s):

- T1. Ghanashyam, D., "Hydrology and Soil Conservation engineering", Prentice Hall of India Private Limited, New Delhi, 2000.
- T2. Glenn, O. S., "Soil and Water Conservation Engineering", John Wiley and Sons, 1981. T3. Gurmail, S., "A Manual on Soil and Water Conservation", ICAR Publication, New Delhi,
- T3. Gurmail, S., "A Manual on Soil and Water Conservation", ICAR Publication, New Delhi, 1982.
- T4. Suresh, R., "Soil and Water Conservation Engineering", Standard Publication, New Delhi, 1982.
- T5. Vir Singh, Raj., "Watershed Planning and Management", Yash Publishing House, Bikaner, 2000.

# Reference Book(s):

- R1. Brooks, K. N., P. F. Ffolliott, H. M. Joseph, Magner, A., "Hydrology and the Management of Watersheds", Fourth Edition, 2013.
- R2. Heathcote, I. W., "Integrated Watershed Management: Principles and Practice", John Wiley and Sons, Inc., New York, 1998.
- R3. Lal, Ruttan, "Integrated Watershed Management in the Global Ecosystem", CRC Press, New York, 2000.
- R4. Heathcote, I. W., "Integrated Watershed Management: Principles and Practice", John Wiley and Sons, Inc., New York, 1988.
- R5. Dhruva Narayana, G. Sastry, V. S. Patnaik, "Watershed Management", CSWCTRI, Dehradun, ICAR Publications, 1997.

# Web References:

1. https://nptel.ac.in/courses/105101010

Course Code: 23CEI	E026	Course Title: REMOTE SENSING AND GIS APPLICATIONS IN WATER RESOURCES					
Course Category: M	ajor		Course Level: Advanced				
L:T:P(Hours/Week) 3:0:0 Credits:3		3	Total Contact Hours:45	Max Marks:100			

The course is intended to provide students with a comprehensive understanding of the principles and applications of remote sensing and GIS, and their integration for effective analysis and decision-making in water resources engineering and related fields.

# Module I Fundamentals of Remote Sensing and Image

22 Hours

Introduction to Remote Sensing: Definition and Principle of Remote Sensing - Remote Sensing Systems - Remote Sensing from Space. Remote Sensing Sensors: Resolution, Imaging Sensors, Optical Infrared (OIR) Imagers, Optical Sensors, Thermal Sensors, Microwave Sensors, Active Microwave Sensors - Data Preprocessing - Remote Sensing in India

Introduction to Image Interpretation: Basic Principles and Elements of Image Interpretation
 Techniques of Image Interpretation, Interpretation Keys - Introduction to Digital Image
 Processing: Image Rectification and Registration - Geometric Correction

# Module II GIS, Terrain Analysis, and Applications

23 Hours

**Geographic Information Systems (GIS):** Definitions and Related Technology - GIS Operations, Elements, Concepts, and Practice - Map Projection and Coordinate System. Data Representation: Vector Data Representation: Geometric Objects, Topology. Raster Data Representation: Elements, Types, Satellite Imagery, Digital Elevation Models. Integration of Raster and Vector Data.

**Terrain Mapping and Analysis:** Data for Terrain Mapping and Analysis: DEM, TIN. Terrain Mapping Techniques: Contouring, Vertical Profiling, Hill Shading, Hypsometric Tinting, Perspective View. Terrain Analysis: Slope and Aspect, Surface Curvature, View shed Analysis, Grid versus TIN.

**GIS Applications in Water Resources:** GIS Modelling: Binary Models, Index Models - Integration of Remote Sensing and GIS - Case Studies: Remote Sensing and GIS Applications in Water Resources Engineering

Course Outcomes	Cognitive Level
At the end of this course, students will be able to:	
<b>CO 1:</b> Apply the principles of remote sensing and image interpretation to identify and analyze spatial information using sensors	Apply

<b>CO 2:</b> Utilize Geographic Information Systems (GIS) tools and data representations (vector and raster) to perform terrain mapping and generate thematic maps for slope, aspect, and elevation analysis.	Apply
<b>CO 3:</b> Analyze the integration of remote sensing and GIS techniques to evaluate and model water resource management scenarios, including case studies of terrain and hydrological features.	Analyze

СО	PO1	PO2	PO3	PO4	PO5	PO6	PO7	PO8	PO9	PO10	PO11	PO12	PSO1	PSO2
CO1	3	-	-	-	-	-	-	-	-	-	-	-	2	-
CO2	3	-	-	-	-	-	-	-	-	-	-	-	2	-
CO3	3	3	-	-	3	2	2	-	-	2	-	-	2	-

High-3; Medium-2; Low-1

# Text Book(s):

- T1. Fundamentals of Remote Sensing, George Joseph, C. Jeganathan, 3<sup>rd</sup> Edition, 2018, University Press, New Delhi.
- T2. Introduction to Geographic Information systems Kang tsung chang, 9<sup>th</sup> Edition, 2017, McGraw Hill publications, New Delhi.

# Reference Book(s):

- R1. Remote Sensing of the Environment An earth resource perspective, John R. Jensen, 2<sup>nd</sup> Edition, 2013, Pearson Education, New Delhi.
- R2. Principles of Geographical Information, Burrough Peter A., 2015, Oxford University Press.
- R3. Lo, C.P., and Albert K.W. Young concepts and Technologies of Geographic Information Systems, 2007, Prentice hall of India (Pvt) Ltd, New Delhi.

# Web References:

- 1. http://www.wamis.org/agm/pubs/agm8/Paper-1.pdf
- 2. http://ags.geography.du.ac.in/Study%20Materials\_files/Punyatoya%20Patra\_AM.pdf
- 3. http://hydrologie.org/hsj/410/hysj 41 04 0593.pdf
- 4. http://www.wiley.com/legacy/wileychi/gis/Volume1/BB1v1 ch14.pdf
- 5. http://gis-lab.info/docs/books/aerial-mapping/cr1557 15.pdf

# VERTICALS V CONSTRUCTION ENGINEERING & MANAGEMENT

Course Code: 23CEE027		Course Title: ADVANCED CONSTRUCTION TECHNIQUES				
Course Category: Major		Course Level: Intermediate				
L:T:P(Hours/Week) 3: 0: 0	Credits:3	Total Contact Hours: 45	Max Marks: 100			

The course is intended to study the construction practices, erection and repair techniques followed in substructure and superstructure of various types of buildings such as skyscrapers, bridges, precast and prefabricated structures.

Module I 25 Hours

#### **SUB STRUCTURE**

Box jacking – Pipe jacking – Launching and pushing of box decks - Diaphragm walls and basement – Tunneling techniques – Piling techniques – Caissons – Cofferdam – Cable anchoring and grouting – Shoring for deep cutting – Dewatering for underground open excavation.

#### **SUPER STRUCTURE & SPECIAL STRUCTURES**

Vacuum dewatered flooring – Continuous concreting operations for tall structures – Concrete paving technology – Slipform technique – Suspended formwork – Aerial transporting – Erection of light weight components on tall structures, lattice towers, articulated structures and space decks – Large span structures – launching techniques for heavy decks – Construction sequence in Cooling Towers, Silos, Chimney, Sky Scraper, Domes, Bow string bridges, Cable stayed bridges.

Module II 20 Hours

#### PRECAST AND PREFABRICATION

Pre-casting techniques – handling techniques – transportation, storage and erection of structures – Curing techniques – steam curing, hot air blowing – Pre-cast and pre-fabricating technology for low cost and mass housing schemes – Ferro-cement in housing – quality control – Repairs and economical aspects on prefabrication.

#### REPAIR AND DEMOLITION

Mud Jacking and grouting for foundation – micro piling and underpinning for strengthening floor and shallow profile – Sub grade water proofing – Repair techniques for cracks in concrete – Demolition techniques – sequence of operation – Dismantling – Safety precaution in demolition and dismantling.

Course Outcomes	Cognitive Level
At the end of this course, students will be able to:	
CO1. Summarize the construction and erection techniques followed for sub	
structure and super structure components of tall buildings, large span	Apply
structures and special structures.	
<b>CO2.</b> Suggest Suitable repair techniques for the substructure and superstructure components of various structures.	Apply
CO3. Prepare a report on the various erection and repair techniques adopted for heavy infrastructure buildings in Indian conditions.	Apply

СО	PO1	PO2	PO3	PO4	PO5	PO6	P07	PO8	PO9	PO10	PO11	PO12	PSO1	PSO2
CO1	3	-	-	-	-	1		-	-	-	-	-	-	-
CO2	3	-	-	-	-	-	-	-	-	-	-	-	-	-
CO3	3	-	-	ı	1	ı	ı	-	-	3	ı	-	3	•

High-3; Medium-2;Low-1

# Text Book(s):

- T1. Subir K. Sarkar and Subhajit Saraswati, "Construction Technology", Oxford University Press, New Delhi, 2008.
- T2. R. Chudley, Roger Greeno, "Advanced Construction Technology" Prentice Hall, 2006 **Reference Book(s):**
- R1. Jerry Irvine, "Advanced Construction Techniques" CA Rockers, 1984.
- R2. Peter.H.Emmons, "Concrete repair and maintenance illustrated", Galgotia Publications Pvt. Ltd., 2001.Press, 2008
- R3. Robertwade Brown, "Practical Foundation Engineering Hand Book", McGraw Hill Publications, 1995.

#### Web References:

- 1. http://nptel.ac.in/video.php?subjectId=105102088
- 2. https://sites.google.com/a/venusict.org/actech/lecture-notes

Course Code: 23CEE028		Course Title: BUILDING SERVICES				
Course Category: Major		Course Level: Introductor	у			
L:T:P(Hours/Week) 3: 0: 0	Credits:3	Total Contact Hours: 45	Max Marks: 100			

The course is intended to understand the different types of machineries, electrical systems, plumbing, sanitary fixtures, fire safety installations and their applications in buildings.

Module I 25 Hours

### **MACHINERIES AND REFERIGERATION**

Importance of building services in modern construction - Hot Water Boilers – Lifts and Escalators – Special features for physically handicapped and elderly – DC/AC motors – Generators – Laboratory services – Gas, water, air and electricity – Pressure temperature relationship for liquids – HVAC Systems – Air conditioning and Refrigeration systems - Protection against fire caused by A.C. Systems.

#### **ELECTRICAL SYSTEMS**

Basics of electricity – Single / Three phase supply – Protective devices in electrical installations – Earthing for safety – Types of earthing – ISI specifications – Types of wires, wiring systems – Main and distribution boards – Transformers and switch gears – Theory of light – Classification of lighting – Design concepts of modern lighting – Introduction to building automation - Control systems for HVAC, lighting, and security - Smart building technologies.

Module II 20 Hours

#### PLUMBING AND SANITARY SYSTEMS

Plumbing system components – Water supply and distribution system – plumbing valves – plumbing fixtures – Piping systems – Valves – Sanitary piping systems – Soil piping system – Ventilation system – House drain.

# **FIRE SAFETY INSTALLATION**

Causes of fire in buildings – Safety regulations – NBC – Planning considerations in buildings like non–combustible materials, construction of staircases and lift lobbies, fire escapes and A.C. systems. Special features for physically handicapped and elderly in building types – Heat and smoke detectors – Fire alarm system, snorkel ladder –Dry and wet risers – Automatic sprinklers.

Course Outcomes	Cognitive Level
At the end of this course, students will be able to:	
<b>CO1.</b> Summarize the applications of various types of machineries, electrical systems used in the buildings.	Apply
<b>CO2.</b> Identify and suggest suitable plumbing and sanitary systems for various types of buildings.	Apply
<b>CO3.</b> Prepare a report on the various automation techniques used for the conventional building services in buildings.	Apply

СО	PO1	PO2	PO3	PO4	PO5	PO6	PO7	PO8	PO9	PO10	PO11	PO12	PSO1	PSO2
CO1	3	-	-	-	-	-	-	-	-	-	-	-	-	-
CO2	3	-	-	-	-	-	-	-	-	-	-	-	-	-
CO3	3	-	-	-	-	-	-	-	-	3	-	-	3	-

High-3; Medium-2;Low-1

# Text Book(s):

- T1. Fred Hall and Roger Greeno, "Building Services Handbook", Routledge and CRC Press, 2017.
- T2. Subhash M. Patil, "Building services", Standard publishers, 2014.

#### Reference Book(s):

- R1. Thomas Everitt Coleman, "Sanitary House Drainage: Its Principles and Practice: A Handbook", Wentworth Press publishers, 2019
- R2. William Paul Gerhard, "House–Drainage and Sanitary Plumbing", General Books publishers, 2012
- R3. Udayakumar. R, "A text book on Building Services", Eswar Press, Chennai, 2011

#### Web References:

- 1. https://www.scribd.com/doc/55417572/Building-Services-Notes
- 2. https://lecturenotes.in/download/material/47960-note-of-building-services-by-r-manoj-

Course Code: 23CEE029 Co			urse Title: QUALITY CONTROL AND ASSURANCE				
Course Category: Major			Course Level: Intermediate				
L:T:P(Hours/Week) 3:0:0	Credits: 3		Total Contact Hours: 45	Max Marks: 100			

The course is intended to impart knowledge on construction quality management, focusing on standards, quality systems, Six Sigma, statistical methods, failure analysis and cost optimization, while emphasizing practical application in construction planning, design and execution.

Module I 24 Hours

### **QUALITY MANAGEMENT AND SYSTEM**

Quality - Definitions and objectives - Factor influencing construction quality - Responsibilities and authority - Quality plan - Quality management guidelines - Quality circles - Quality system standard - ISO 9000 family of standards - Requirements - Preparing quality system documents - Quality related training - Implementing a quality system - Third party certification.

#### **QUALITY PLANNING**

Quality policy, Objectives and methods in construction industry - Consumer's satisfaction, Ergonomics - Time of completion - Statistical tolerance - Taguchi's concept of quality - Six Sigma - Codes and standards - Documents - Contract and construction programming - Inspection procedures - Cost implication.

Module II 21 Hours

#### **QUALITY ANALYSIS**

Objectives - Regularity agent, owner, design, contract and construction-oriented objectives, methods - Techniques and needs of QA/QC - Different aspects of quality - Appraisals, factors affecting construction quality management - Critical, major failure aspects and failure mode analysis - Stability methods and tools, optimum design - Reliability testing, reliability coefficient and reliability prediction.

#### QUALITY IMPROVEMENT TECHNIQUES

Selection of new materials - Influence of drawings, detailing, specification, standardization - Bid preparation - Construction activity, environmental safety, social and environmental factors - Natural causes and speed of construction - Life cycle costing - Value engineering and value analysis.

Course Outcomes	Cognitive Level	
At the end of this course, students will be able to:		
<b>CO 1:</b> Apply quality management principles, planning techniques and standards to implement effective quality systems in construction.	Apply	
<b>CO 2:</b> Apply quality analysis techniques and improvement methods to optimize construction processes, materials and costs.	Apply	
<b>CO 3:</b> Prepare a report on the application of quality management concepts in construction projects.	Apply	

СО	PO1	PO2	PO3	PO4	PO5	PO6	P07	PO8	PO9	PO10	PO11	PO12	PSO1	PSO2
CO1	3	-	-	-	-	-	-	-	-	-	-	-	-	2
CO2	3	-	-	-	-	-	-	-	-	-	-	-	-	2
CO3	3	-	-	-	-	-	-	-	3	2	-	-	-	-

High-3; Medium-2;Low-1

# Text Book(s):

- T1. James J.O'Brien, "Construction Inspection Handbook: Quality Assurance and Quality Control", Third Edition, Van Nostrand Reinhold Company, 2012.
- T2. J.L. Ashford, "The Management of Quality in Construction", E & FN SPON, 2003.

# Reference Book(s):

- R1. Ram Babu Sao, "Perfect Quality Assurance & Quality Control", First Edition, Create space Independent Pub, 2016.
- R2. Frank M. Gryna, Richard C.H. Chua and Joseph A. Defeo, "Juran's Quality Planning & Analysis for Enterprise Quality", McGraw–Hill Education, 2017.

# Web References:

- 1. http://nptel.ac.in/courses/116102019/
- 2. http://pmbook.ce.cmu.edu/13\_Quality\_Control\_and\_Safety\_During\_Construction.html

Course Code: 23CEE30	Course Title	e: SAFETY IN CONSTRUCTION				
Course Category: Major		Course Level: Intermediate				
L :T :P (Hours/Week) 3 : 0 :0	Credits: 3	Total Contact Hours: 45	Max Marks:100			

The course is intended to impart knowledge on the causes of construction accidents, its cost, legal implications, concepts of safety programs, safety culture, safety considerations in construction contracts and the responsibility of owner and designer for safety.

Module I 22 Hours

#### CONSTRUCTION ACCIDENTS AND SAFETY MANAGEMENT

Accidents - Types of accidents and their causes - Cost of Constructional Accidents - Direct and Indirect cost – Occupational and safety hazard assessment - Safety Management of Accidents - Human errors and their role in safety management - Legal Implications

#### SAFETY PROGRAMMES

Construction Safety - Benefits – Safety meetings - Elements of effective safety programme - problem areas in construction site - Job-site safety assessment - Safety Incentives - approaches to Improve Safety – OSHA - Indian Standards and Acts.

Module II 23 Hours

# **CONTRACTUAL OBLIGATIONS**

Safety in construction contracts - Obligations and Types - Sub contractual Obligations - Substance abuse - Drug Abuse, Alcohol Abuse, Tobacco Abuse - Safety record keeping-Safety Personnel.

#### **DESIGNING FOR SAFETY**

Safety culture - Safe Workers - Role of Employee, safety officer and management in designing safety - Safety Personnel- Safety Checklist - Project coordination and safety Procedures - Workers compensation - Owner's responsibility for safety - Owner preparedness - Role of Engineer and Designer in ensuring safety - Safety clause in design document.

Course Outcomes	Cognitive Level
At the end of this course, students will be able to:	Level
CO.1 Apply appropriate safety procedures and legal standards to manage and reduce construction site accidents and hazards with adherence to occupational safety guidelines.	Apply
CO.2 Apply safety obligations and design-based strategies to ensure safe working environments and stakeholder compliance in line with construction safety codes and practices.	Apply
CO.3 Prepare a safety report for a construction project using rules, teamwork, laws, ethics, and communication.	Apply

СО	PO1	PO2	PO3	PO4	PO5	PO6	PO7	PO8	PO9	PO10	PO11	PO12	PSO1	PSO2
CO1	3	ı	1	1	1	ı	1	-	ı	-	1	1	1	3
CO2	3	-	-	-	-	-	-	-	-	-	-	-	-	3
CO3	3	-	-	-	-	3	2	3	2	2	-	-	-	3

High-3; Medium-2;Low-1

#### **Text Books:**

- T1. Kumar Neeraj Jha, "Construction Safety Management", Pearson India, 2022
- T2. Jimmy W. Hinze, "Construction Safety", Prentice Hall Inc., 1997.
- T3. Amarjit Singh, Jimmie Hinze, "Implementation of Safety and Health on Construction Sites" Taylor & Francis, 1999.

## **Reference Books:**

- R.1 S.K. Bhattacharjee, "Safety Management in Construction", Khanna Publishers, 2011
- R.2 Tim Howrath, Paul Watson "Construction Safety Management" John Wiley & Sons, 2008.
- R.3 Tamil Nadu Factory Act, Department of Inspectorate of factories, Tamil Nadu.

#### IS Code Books:

- 1. IS 13415:1992
- 2. IS 7293:1974
- 3. IS 13416:1992(Part 1 to 5)
- 4. SP 70: 2001

- 1. http://www.osha.gov/video/
- 2. https://nptel.ac.in/courses/114106017/

Course Code: 23CEE031 Course		Course T	Title: CONSTRUCTION PERSONNEL MANAGEMENT				
Course Category: M	ajor		Course Level: Introductory				
L:T:P(Hours/Week) 3:0:0	Cred	its: 3	Total Contact Hours: 45	Max Marks: 100			

The course is intended to impart knowledge on key aspects of human resource management including manpower planning, recruitment, training, organizational structure, leadership, motivation, job design, conflict management, compensation and career development, equipping students with practical HR management skills for diverse settings.

Module I 21 Hours

#### MANPOWER PLANNING

Manpower planning and forecasting - Recruitment, selection process - Sources - Induction, orientation and training - Manpower Planning process - Organizing, staffing, directing and controlling - Factors influencing supply and demand of human resources - Role of HR manager - Personnel Principles.

# **ORGANISATION**

Elements of an organisation - Organisation structure - Delegation of authority, responsibility and accountability - Staffing Plan - lines and staff organisation. Workforce diversity - International dimensions of organisation - determinants of organizational design.

Module II 24 Hours

#### **HUMAN RELATIONS AND ORGANISATIONAL BEHAVIOUR**

Leadership - Engineer as manager - Aspects of decision making - Significance of human relation and organizational - Individual in organization - Motivation - Personality and creativity - Group dynamics, Team working - Communication and negotiation skills.

#### **WELFARE MEASURES**

Establishing pay plans - Basics of compensation - Factors determining pay rate - Current trends in compensation - Job evaluation - Incentives - Practices in Indian organizations - Statutory benefits - Non-statutory benefits - Insurance benefits - Retirement benefits and other welfare measures to build employee commitment - Laws related to welfare measures.

# MANAGEMENT AND DEVELOPMENT METHODS

Management developments - On the job and off the job - Performance appraisal in practice. Managing careers: Career planning and development - Managing promotions and transfers of operations - Developing policies, practices and establishing process pattern - Competency up gradation and their assessment - New methods of training and development - Performance management.

Course Outcomes	Cognitive Level
At the end of this course, students will be able to:	
<b>CO1:</b> Apply manpower planning, recruitment, organizational principles, conflict resolution, job design and team management to real-world HR and organizational challenges.	Apply
<b>CO2:</b> Apply leadership, decision-making, compensation strategies, career management, performance appraisals and HR development practices to enhance organizational effectiveness and employee engagement.	Apply
<b>CO</b> 3: Prepare a report on manpower planning, effective organisation structure, job evaluation, welfare measures improving employee commitment and effective performance appraisal practices for a construction firm.	Apply

СО	PO1	PO2	PO3	PO4	PO5	PO6	P07	PO8	PO9	PO10	PO11	PO12	PSO1	PSO2
CO1	3	-	-	-	-	-	-	-	-	-	-			-
CO2	3	-	-	-	-	-	-	-	-	-	-	-	-	-
CO3	3	-	-	-	-	-	-	-	3	2	-	-	-	-

High-3; Medium-2;Low-1

# Reference Book(s):

- R1. K. Aswathappa and Sadhna Dash, "Human Resource Management", McGraw Hill Publisher, 9<sup>th</sup> Edition, 2021.
- R2. Dwivedi R.S, Human Relations and Organisational Behaviour, Laxmi Publications, 5<sup>th</sup> Edition, 2008.
- R3. Michael Armstrong, "A handbook of Human Resource Management Practice, Kongan Page Limited, 10<sup>th</sup> Edition, 2006.
- R4. Carleton Counter III and Jill Justice Coulter, "The Complete Standard Hand Book of Construction Personnel Management", Prentice Hall, New Jersey, 1989.

Course Code: 23CEE032 Co			urse Title: ALTERNATIVE BUILDING MATERIALS				
Course Category: Major			Course Level: Intermediate				
L:T:P(Hours/Week) 3:0:0	Credits: 3		Total Contact Hours: 45	Max Marks: 100			

The course is intended to impart knowledge on the properties of alternative construction materials used in construction such as special concretes, metals, composites, water proofing compounds, non-weathering materials and smart materials.

Module I 24 Hours

#### STRUCTURAL AND NON-STRUCTURAL MATERIALS

Wood and wood product - Metals - Types of steels - Manufacturing process of steel - Advantages of new alloy steels - Properties and advantages of aluminum and its products - Types of coatings & coatings to reinforcement - Applications of coatings. Introduction of non-structural materials and criteria for selection - Types and properties of water proofing materials - Types of non-weathering materials and its uses - Types of polymer floor finishes - Paint - Tiles - Acoustic treatment materials - Dry walls - anchors.

#### **COMPOSITES**

Types of Plastics - Polymer - Properties & manufacturing process - Advantages of reinforced polymers - Types of FRP - FRP on different structural elements - Applications of FRP - Bituminous materials - Glass - Closure - Environmental concerns.

Module II 21 Hours SPECIAL CONCRETES

Concretes - Behavior of concretes - Properties and advantages of High Strength and High Performance Concrete - Properties and applications of Fibre Reinforced Concrete, Self-Compacting Concrete, Geo Polymer Concrete - Alternate materials to concrete on High Performance & High Strength Concrete.

# **SMART AND INTELLIGENT MATERIALS**

Types & differences between smart and intelligent materials - Special features - Nano Concrete - Nano technology in construction - Case studies showing the applications of smart & intelligent materials.

Course Outcomes	Cognitive Level
At the end of this course, students will be able to:	
CO 1: Apply knowledge of structural and non-structural materials, including composites, to select and utilize appropriate materials	Apply
for construction.	
<b>CO 2:</b> Apply knowledge of special concretes and smart materials, selecting and utilizing appropriate technologies for advanced construction applications.	Apply
<b>CO 3:</b> To prepare a report on alternative building materials with their source, properties, applications, merits and demerits.	Apply

СО	PO1	PO2	PO3	PO4	PO5	PO6	P07	PO8	PO9	PO10	PO11	PO12	PSO1	PSO2
CO1	3	-	-	-	-	-	-	-	-	-	-	1	2	-
CO2	3	-	-	-	-	-	-	-	-			1	2	-
CO3	3	-	-	-	-	-	-	-	3	3	-	-	,	-

High-3; Medium-2;Low-1

# Reference Book(s):

- R1. N. Subramanian, "Building Materials", Oxford University Press, 1st Edition, 2019.
- R2. C. Ganapathy, "Modern Construction Materials", Eswar Press, 2015.
- R3. M.S. Shetty, "Concrete Technology: Theory and Practice", S.Chand & Company Ltd., 8th Edition, 2019.

- 1.https://archive.nptel.ac.in/courses/105/106/105106053/
- 2.http://www.infocobuild.com/education/audio-video-courses/architectural-and-civilengineering/modern-construction-materials-iit-madras.html

Course Code: 23CE	E033	Course T	itle: ECONOMICS AND FINANCE FOR CIVIL ENGINEERING				
Course Category: M	ajor		Course Level: Introductory				
L:T:P(Hours/Week) 3:0:0	Cred	its: 3	Total Contact Hours: 45	Max Marks: 100			

The course is intended to impart knowledge on economic principles in civil engineering, focusing on industrial development, construction economics, financial management, cost estimation, and financing. Students will apply financial analysis, budgeting, and assess the impact of urbanization and environmental factors on projects.

Module I 25 Hours

#### **BASICS OF ECONOMICS**

Economics - Role of Civil Engineering in industrial development - Support matters of economy as related to engineering - Market demand and supply - Choice of technology, quality control and production - Audit in economic law of returns governing production.

#### **URBAN ECONOMICS**

Land and construction economics - Urban land use and values - Construction development in housing, transport and other infrastructures - Economics of ecology, environment, energy resources, local material selection, form and functional designs - Construction workers - Urban problems - Poverty - Migration - Unemployment - Pollution.

#### FINANCIAL MANAGEMENT

Financing - Need for financial management - Types of financing - Short term and long term borrowing - Leasing - Equity financing - Internal generation of funds - External commercial borrowings - Assistance from government - International financial corporations. Analysis of financial statements - Balance sheet - Profit and loss account - Funds flow statement - Ratio analysis - Investment and financing decision - Financial control - Job control - Centralized management.

Module II 20 Hours

#### **ACCOUNTING**

Accounting method - General - Cash basis of accounting - Accrual basis of accounting - Percentage completion method - Completed contract method - Accounting for tax and financial reporting purposes.

#### **COST ESTIMATION**

Cost estimation of equipment - Depreciation and Interest - Maintenance and repair costs - Degree of utilization - Equivalent annual cost - Operating cost standards - Project benefit cost analysis - least cost - Net Present Value (NPV) - Equivalent annual cost method - Internal Rate of Return method (IRR) - Benefit - Cost ratio.

Course Outcomes	Cognitive Level
At the end of this course, students will be able to:	
<b>CO 1:</b> Apply economic principles and financial management techniques to analyze and make informed decisions in industrial development, urban construction and infrastructure projects.	Apply
<b>CO 2:</b> Apply accounting methods and financial analysis techniques to evaluate project costs, determine investment viability and make informed decisions in civil engineering projects.	Apply
<b>CO 3:</b> Prepare a report for real time projects by applying assessment techniques and suggest suitable solution.	Apply

СО	PO1	PO2	PO3	PO4	PO5	PO6	P07	PO8	PO9	PO10	PO11	PO12	PSO1	PSO2
CO1	3	-	-	-	-	-	-	-	-	-	-	-	-	-
CO2	3	-	-	-	-	-	-	-	-	-	-	-	-	-
CO3	3	-	-	-	-	-	-	-	3	3	-	-	-	-

High-3; Medium-2;Low-1

# Reference Book(s):

- R1. Kiran H.Ghorpade and Shrikant R Kate "Engineering Economics & Financial Management", Tech-Neo Publications, 2021.
- R2. Patel, B M Project management- strategic Financial Planning, Evaluation and Control, Vikas Publishing House Pvt. Ltd. New Delhi, 2000
- R3. Shrivastava, U.K., Construction Planning and Management, 2nd Edn. Galgotia Publications Pvt. Ltd. New Delhi, 2001.

- 1. https://archive.nptel.ac.in/courses/105/103/105103023/
- 2. https://www.coursera.org/learn/construction-finance

# VERTICALS VI TRANSPORTATION AND URBAN PLANNING

Course Code: 23CE	E034	Course Title: RAILWAYS, AIRPORT AND HARBOUR ENGINEERING				
Course Category: M	ajor	Course Level: INTERMEDIATE				
L:T:P(Hours/Week) 3: 0: 0	Credits:3	Total Contact Hours: 45	Max Marks: 100			

The course is intended to provide knowledge on the design, functions and maintenance of the various components of railways, airport and harbour.

Module I 22 Hours

#### **RAILWAY PLANNING AND DESIGN**

Role of Indian Railways in National Development –Factors controlling Alignment – Engineering Surveys for Track Alignment –Elements of permanent way and its functions – Rails, Sleepers, Ballast, rail fixtures and fastenings – Coning of wheels – Creep in rails – Defects in rails – Geometric design of railway tracks – gradient, super elevation, widening of gauge on curves.

## RAILWAY TRACK CONSTRUCTION, OPERATION AND MAINTENANCE

Earthwork – Stabilization of track on poor soil – Tunneling Methods - Working principles of Points and Crossing, Signaling, Interlocking and Track Circuiting –Railway Stations and Yards: Types and Layouts – Calculation of Materials required for track laying – Construction and maintenance of tracks – Track renewals - Passenger amenities - Drainage and ventilation.

Module II 23 Hours

#### AIRPORT PLANNING AND DESIGN

Air Transport classification – Components of Airports – Airport Planning – Site Selection, Airport Obstructions and Zones – Runway Design – Orientation, Cross wind Component, Wind rose Diagram - Runway length corrections for Gradients, elevation and Temperature - Elements of Taxiway Design, Clearance over Highways and Railways.

#### AIRPORT LAYOUTS, VISUAL AIDS, AND AIR TRAFFIC CONTROL

Airport Layouts – Parking and Circulation Pattern–Airport Buildings – Primary functions, Planning Concept, Principles of Passenger Flow, Passenger Facilities – Visual Aids – Runway and Taxiway Markings, Wind Direction Indicators, Runway and Taxiway Lightings – Air traffic control – primary functions, Air traffic control network.

#### HARBOUR AND DOCKS ENGINEERING

Classification of Harbour, Components of Harbour – Classification of Docks – Mooring accessories – Navigational Aids – Coastal Protection Structures - Waves and their actions on Coastal structures – Classifications of Coastal Regulation Zones.

Course Outcomes	Cognitive Level
At the end of this course, students will be able to:	
CO1 Design the geometric elements for railway track and airport runway in different layouts.	Apply
CO2 Establish the functions of harbour components and coastal protection structures.	Apply
CO3 Present a case study on the design and amenities of an Indian airport.	Apply

CO	PO1	PO2	PO3	PO4	PO5	PO6	PO7	PO8	PO9	PO10	PO11	PO12
CO1	2	-	-	-	-	-	-	-	-	-	-	-
CO2	2	-	-	-	-	-	-	-	-	-	-	-
CO3	-	-	1	•	-	-	-	-	3	3	-	-

High-3; Medium-2;Low-1

# Text Book(s):

- T1. Subramaniam K.P., "Railway, Airport and Harbour Engineering", Scitech Publications (India) pvt Ltd. Chennai, 2018.
- T2. Subhash C. Saxena, "Airport engineering Planning and Design", CBS publications, New Delhi, 2020.

# Reference Book(s):

- R1. Saxena, S.C. Arora, S. P. "A text book of Railway Engineering", Dhanpat Rai & Sons, New Delhi, 2015.
- R2. Horonjeff, R. Mckelvey, F. X. "Planning & Design of Airports", McGraw hill, New York, 2010.
- R3. Gautam H. Oza, Hasmukh P. Oza, "Dock & Harbour Engineering", Charotar Publishing House Pvt. Ltd, 2017.

#### Web References:

1. <a href="https://onlinecourses.nptel.ac.in/noc24\_ce81">https://onlinecourses.nptel.ac.in/noc24\_ce81</a>

Course Code: 23CE	E035	Course Title:	Course Title: ARCHITECTURE AND TOWN PLANNING				
Course Category: M	ajor		Course Level: INTERMEDIATE				
L:T:P(Hours/Week) 3:0:0	Credits:3		Total Contact Hours: 45	Max Marks: 100			

The course is intended to impart knowledge on evolution of Western and Indian architecture, principles of design and town planning, focusing on historical, cultural and modern architectural practices, key architects and urban planning concepts.

Module I 25 Hours

#### PRINCIPLES OF ARCHITECTURAL DESIGN

History of Architecture- Western architecture: Egyptian, Greek, Roman architectures, Indian Architecture: Vedic age, Indus valley civilization – Buddhist period: Stambas, Stupa, Roranas, Chaityas, Viharas – Hindu temples: Dravidian and Indo Aryan styles – Temple of Aihole, Madurai, Bhuvaneshwar, Mount Abu.

Principles of designing- Composition of plan – Relationship between plan and elevation – building elements, form, surface texture, mass, line, color, tone – Principles of Composition: Unity, contrast, proportion, scale, balance, circulation, rhythm, character, expression.

#### PRINCIPLES OF PLANNING

Principles of residence planning – Post classic architecture: Introduction, contribution of eminent architects to modern period- Laurie Baker, Charles Correa, B.V.Doshi, Edward Lutyens, Le Corbusier, Frank Lloyd Wright, Walter Gropius

Module II 20 Hours

# HISTORICAL BACKGROUND OF TOWN PLANNING

Town planning in India – Town plans of mythological Manasa – Ancient town plans: Harappa, Mohenjodaro, Pataliputra, Delhi, Acropolis, Jerusalem, Mecca, Rome, London.

#### MODERN TOWN PLANNING

Components of planning – Surveys and maps – Neighbourhood planning – Planning standards – New town planning – National and regional planning – Town planning and legislation – garden cities and satellite towns – skyscrapers.

Course Outcomes	Cognitive
At the end of this course, students will be able to:	Level
<b>CO1:</b> Apply architectural styles, design principles and contributions of key architects in history and modern planning.	Apply
CO2: Apply town planning concepts for historical, modern and regional urban planning and development.	Apply
CO3: Prepare a case study of historical and modern architectural styles, applying design principles to real-time contexts.	Apply

СО	PO1	PO2	PO3	PO4	PO5	PO6	P07	PO8	PO9	PO10	PO11	PO12	PSO1	PSO2
CO1	3	-	-	-	-	-	-	-	-	-	-	-	-	-
CO2	3	-	-	-	-	-	-	-	-	-	-	-	2	-
CO3	3	-	-	-	-	-	-	-	3	3	-	-	2	-

High-3; Medium-2;Low-1

# Text Book(s):

- T1. G. K. Hiraskar, "The Great Ages of World Architecture" (With Introduction to Landscape Architecture) (2018-2019), Session Paperback-1 January 2018
- T2. G. K. Haraskar, "Fundamentals of Town Planning", Dhanpat Rai Publishing Co Pvt Ltd, 2018.

# Reference Book(s):

- R1. Hepler Drafting and Design for Architecture, Cengage Learning, 2012.
- R2. John Patten Guthrie, Architecture's Portable Handbook, Mc Graw Hill International Publications, 2010.
- R3. R. S. Deshpande, Modern Ideal Homes for India, United book corporation digital library India, 2017.

- 1. https://onlinecourses.nptel.ac.in/noc22\_ar13/
- 2. https://nptel.ac.in/courses/124/105/124105001/
- 3. https://nptel.ac.in/courses/124/106/124106009/

Course Code: 23CEE036		Course Title: PAVEMENT ENGINEERING				
Course Category: M	ajor	Course Level: INTERMEDIATE				
L:T:P(Hours/Week) Credits:3		Total Contact Hours: 45	Max Marks: 100			

The course is intended to provide knowledge on design of rigid and flexible pavements using IRC codal provisions and to assess the quality and serviceability conditions of roads.

Module I 25 Hours

#### PAVEMENT MATERIALS AND SUBGRADE ANALYSIS

Pavement as layered structure – Pavement types - Rigid and Flexible-Subgrade analysis-Stress and deflections in pavements- Pavement Materials and Testing- Modified Binders.

#### **DESIGN OF FLEXIBLE PAVEMENTS**

Factors influencing design of flexible pavement – Methods for Flexible Pavement Design: Empirical, Mechanistic empirical and theoretical methods – Design procedure as per IRC guidelines

#### **DESIGN OF RIGID PAVEMENTS**

Factors influencing CC pavements – Modified Westergaard approach – Design procedure as per IRC guidelines.

Module II 20 Hours

#### PAVEMENT CONSTRUCTION, EVALUATION AND MAINTENANCE

Construction Techniques of Flexible and Rigid pavement - Pavement Evaluation - Causes of distress in rigid and flexible pavements - Evaluation based on Surface Appearance, Cracks, Patches and Pot Holes, Undulations, Raveling, Roughness, Skid Resistance - Structural Evaluation by Deflection Measurements - Pavement Serviceability index - Pavement maintenance as per IRC Recommendations

#### STABILISATION OF PAVEMENTS

Stabilisation with special reference to highway pavements - Choice of stabilisers -Testing and field control – Stabilisation for rural roads in India - use of Geosynthetics (geotextiles & geogrids) in roads.

Course Outcomes	Cognitive Level	
At the end of this course, students will be able to:		
CO1 Design flexible pavement as per IRC codes.	Apply	
CO2 Design rigid pavement as per IRC codes.	Apply	
CO3 Present a case study on the existing highway road pavement	Apply	
construction and maintenance routines.	Дрргу	

CO	PO1	PO2	PO3	PO4	PO5	PO6	P07	PO8	PO9	PO10	PO11	PO12
CO1	2	-	-	-	-	-	-	-	-	-	-	-
CO2	2	-	-	-	-	-	-	-	-	-	-	-
CO3	-	-	-	-	-	-	-	-	3	3	-	-

High-3; Medium-2;Low-1

#### Text Book(s):

- T1. Kadiyali, L.R., "Principles and Practice of Highway Engineering", Khanna Publications, New Delhi, 2019.
- T2. Croney, D., Design and Performance of Road Pavements, HMO Stationary Office, 1993.

#### Reference Book(s):

R1. Design and Specification of Rural Roads (Manual), Ministry of rural roads, Government of India, New Delhi, 2001.

#### **List of Code Books:**

- 1. Guidelines for the "Design of Flexible Pavements", IRC:37 2018, The Indian roads Congress, New Delhi.
- 2. Guideline for the "Design of Rigid Pavements for Highways", IRC:58 2015, The Indian Roads Congress, New Delhi.

- 1. https://onlinecourses.nptel.ac.in/noc24\_ce66
- 2. https://nptel.ac.in/courses/105105107

Course Code: 23CE	E037	Course Title: TRAFFIC ENGINEERING AND MANAGEMENT				
Course Category: M	ajor	Course Level: INTERMEDIATE				
L:T:P(Hours/Week) Credits:3		Total Contact Hours: 45	Max Marks: 100			

The course aims to impart knowledge on traffic systems, their challenges, and methods for planning, managing, and controlling transportation.

Module I 22 Hours

#### TRAFFIC SURVEY AND ANALYSIS

Traffic characteristics: Human, vehicular, and Pavement Characteristics - Presentation of traffic volume data, Annual Average Daily Traffic, Average Daily Traffic, Design hourly traffic volume - Spot speed, presentation of spot speed data, Speed and Delay Studies, Methods Of Conducting Spot Speed Studies and Speed and Delay studies - Origin and Destination – Methods of conducting the survey and presentation of data - Parking Surveys, Presentation Of Data And Analyses, Determination of Parking Demand - Accident studies and analyses.

#### TRAFFIC FLOW AND ROADWAY CAPACITY

Traffic Flow Characteristics – Basic traffic manoeuvres, Traffic stream flow characteristics, Relations between Speed, Flow and Density - Passenger Car Units – Mixed traffic flow and related issues – Concept of PCU value, Factors affecting PCU values, Recommended PCU values for different conditions - Capacity and Level of Service – Factors affecting practical capacity – Design Service Volumes guidelines.

Module II 23 Hours

#### **COST – EFFECTIVE TRAFFIC MANAGEMENT TECHNIQUES**

Regulatory Techniques for Traffic System Management: One Way Street, Reversible Street, Reversible Lane, Turning Moment Restrictions, Closing Streets - Traffic Control Devices: Traffic Signs, Road Markings, Traffic Signals, Miscellaneous devices - Traffic Segregation - Bus Priority Techniques – Priority manoeuvres – With-flow bus lane and contra-flow bus lane - Self Enforcing Techniques- Demand Management Techniques (TDM) - Road Pricing, Parking Control, Tolls, Staggering Of Office/Educational Institution Hours.

#### DESIGN OF PARKING AND PEDESTRIAN FACILITIES AND CYCLE TRACKS

Parking: Needs, Classification, ill effects, Standards - Conceptual plans for different types of parking; Pedestrians: Importance, Barriers, Behaviour, Pedestrian facilities – Principles of planning, Level of Service (LoS), Design standards - Cycle Tracks: Principles of design, Design criteria, Standards.

Course Outcomes	Cognitive Level
At the end of this course, students will be able to:	
CO1 Apply engineering principles to conduct traffic surveys, identify and	
address related challenges, and align the results with established	Apply
standards.	
CO2 Implement various traffic management measures to address	
demand, including pricing strategies and Intelligent Transportation	Apply
System (ITS) applications.	
CO3 Prepare and present a poster presentation on existing types of	Apply
control and regulatory measures to meet an efficient traffic network.	

CO	PO1	PO2	PO3	PO4	PO5	PO6	PO7	PO8	PO9	PO10	PO11	PO12
CO1	2	-	-	-	-	-	-	-	-	-	-	-
CO2	2	-	-	-	-	-	-	-	-	-	-	-
CO3	-	-	-	-	-	-	-	-	3	3	-	-

High-3; Medium-2;Low-1

# Text Book(s):

- T1.Kadiyali, L.R., Traffic Engineering & Transport Planning, 9<sup>th</sup> edition, Khanna Publishers, New Delhi, 2021.
- T2.Jotin Khisty, S.C. and Kent Lall B., Transportation Engineering An Introduction, 3<sup>rd</sup> edition, Prentice-Hall, NJ, 2009.
- T3. Saxena S.C., Traffic Planning And Design, Dhanpat Rai Publishers, New Delhi, 2019.

## Reference Book(s):

- R1. Hutchison, B.G., Introduction to Transportation Engineering, & Planning, McGraw Hill Book Co. 2016.
- R2. John W. Dickey, Metropolitan Transportation Planning, Tata McGraw Hill Publishing. Co., 2018.
- R3. Vukan R. Vuchic, Urban Public Transportation System & Technology, Prentice Hall, 2005.

- 1. https://onlinecourses.nptel.ac.in/noc23 ce29
- $2. \quad \underline{https://www.civil.iitb.ac.in/tvm/nptel/ceTseLn}$

Course Code: 23CEE038		Course Title: He	Course Title: HOUSING PLANNING AND MANAGEME				
Course Category: M	ajor		Course Level: INTERMEDIATE				
L:T:P(Hours/Week) 3:0:0	Credits:	3	Total Contact Hours: 45	Max Marks: 100			

The course is intended to impart knowledge on concepts in housing, national policies, sustainable practices, housing programs, project formulation, construction techniques and evaluation methods for effective and affordable housing solutions.

Module I 22 Hours

## INTRODUCTION TO HOUSING AND SLUM HOUSING POLICIES

Introduction to housing - Definition of Basic Terms -House, Home, Household, Apartments, Multi storied Buildings, Special Buildings - Objectives and Strategies of National Housing Policies including Slum Housing Policy, Principle of Sustainable Housing -Integrated approach on arriving holding capacity and density norms - All basic infrastructure consideration -Institutions for Housing at National, State and Local levels.

#### **HOUSING PROGRAMMES**

Basic Concepts, Contents and Standards - Sites and Services, Neighborhoods- Plotted land development programs, Open Development Plots, Apartments, Gated communities, Townships, Rental Housing, Co-operative Housing, - Slum Housing Programmes - Slum improvement, Slum redevelopment and Relocation -Use of GIS and MIS in Slum Housing Projects, Role of Public housing agencies, and Private sector in supply, quality, infrastructure and pricing - Role of Non-Government Organizations in slum housing.

Module II 23 Hours

# PLANNING AND DESIGN OF HOUSING PROJECTS

Formulation of Housing Projects - Land Use and Soil suitability analysis -Building Byelaws and Rules and Development Control Regulations - Site Analysis, Layout Design, Design of Housing Units (Procedure) - Housing Project Formulation.

New Constructions Techniques - Cost Effective Modern Materials and methods of Construction- Green building concept- Building centres - concept, function and performance evaluation.

# **HOUSING FINANCE**

Evaluation of Housing Projects for sustainable principles - Housing Finance, Cost Recovery

- Cash Flow Analysis, Subsidy and Cross Subsidy- Public Private Partnership Projects - Viability Gap Funding - Pricing of housing units.

Course Outcomes	Cognitive
At the end of this course, students will be able to:	Level
<b>CO1:</b> Apply housing concepts, policies and sustainable strategies in real-world projects.	Apply
CO2: Apply housing project formulation, design procedure, construction techniques, sustainability principles and financial analysis.	Apply
<b>CO3:</b> Prepare real-time case studies on housing theories, policies, project formulation and sustainability.	Apply

СО	PO1	PO2	PO3	PO4	PO5	PO6	P07	PO8	PO9	PO10	PO11	PO12	PSO1	PSO2
CO1	3	-	-	-	-	-	-	-	-	-	-	-	-	-
CO2	3	-	-	-	-	-	-	-	-	-	-	-	-	-
CO3	3	-	-	-	-	-	-	-	3	3	-	-	2	-

High-3; Medium-2;Low-1

# Text Book(s):

- T1. Meera Mehta and Dinesh Mehta, "Metropolitan Housing Markets", Sage Publications Pvt. Ltd., New Delhi, 1999.
- T2. Francis Cherunilam and Odeyar D Heggade, "Housing in India", Himalaya Publishing House, Bombay, 1997.

# Reference Book(s):

- R1. Wiley- Blackwell, "Neufert Architects" Data, 4th Edition, Blackwell Publishing Ltd, 2012
- R2. Donald Watson and Michael J.Crosbie, "Time Saver Standards for Architectural Design", 8th Edition, Tata McGraw Hill Edition, 2011
- R3. Walter Martin Hosack, "Land Development Calculations", McGraw Hill 2nd Edition, USA 2010

- 1. https://onlinecourses.nptel.ac.in/noc20\_ar14/
- 2. https://mohua.gov.in/upload/uploadfiles/files/MBBL
- 3. https://www.indiacode.nic.in/bitstream/123456789/1709/1/195696

Course Code: 23CE	E040	Course Title:	Course Title: URBAN PLANNING AND DEVELOPMENT			
Course Category: M	ajor		Course Level: INTERMEDIATE			
L:T:P(Hours/Week) 3:0:0 Credits:3			Total Contact Hours: 45	Max Marks: 100		

The course is intended to impart knowledge on urban planning concepts, theories, methodologies, standards and processes including the impacts of urbanization and to apply them in project formulation, evaluation and urban development planning.

Module I 22 Hours

# INTRODUCTION TO URBAN PLANNING

Definition of Human settlement, Urban area, Town, City, Metropolitan City, Megalopolis, Urbanisation, Urbanism, Suburbanisation, Urban sprawl, Peri-urban areas, Central Business District (CBD), Urban Agglomeration, Census definition of urban settlements, Classification of urban areas –Positive and negative impacts of urbanisation, - Atal Mission for Rejuvenation and Urban Transformation (AMRUT)

# **PLANNING PROCESSES AND THEORIES**

Principles of Planning –Stages in Planning Process – Goals, Objectives, Delineation of Planning Areas, Draft Plans, Evaluation, Final Plan. Planning Theories - Garden City Concept, Geddesian Triad by Patrick Geddes, Modernism Concept by Le-Corbusier, Radbun Concept, Neighbourhoods, Theories of Ekistics, Bid-rent Theory by William Alonso, Green Belt Concept

Module II 23 Hours

#### URBAN PLAN FORMULATION AND EVALUATION

Types of plans – Methodologies for the preparation of the Regional Plan, Master Plan, and Detailed Development Plan – ITS user needs and services and Functional area – Introduction – Advanced Traffic Management Systems (ATMS), Advanced Traveler Information Systems (ATIS), Advanced Vehicle Control Systems (AVCS), Advanced Public Transportation Systems (APTS), Advanced Rural Transportation Systems (ARTS), Autonomous vehicles – Autonomous Intersections.

Planning Standards, Project Formulation and evaluation; Project Report preparation and presentation; Legal, Financial and Institutional constraints – Problems due to multiple laws, rules and institutions; Financing of Urban Development Projects; Urban planning agencies and their functions in the plan formulation and implementation.

# URBAN AND REGIONAL PLANNING LEGISLATIONS AND REGULATIONS

Town and Country Planning, Local Bodies and Land Acquisition Acts, Development and Building Rules, Site analyses, Layouts and Buildings Design.

Course Outcomes							
At the end of this course, students will be able to:							
<b>CO1:</b> Apply urban planning concepts, theories and methodologies to analyze and design sustainable urban development plans.							
CO2: Apply planning methodologies, transportation systems, project formulation and evaluation to develop urban development plans.							
<b>CO3:</b> Prepare a report on case study analysis of comprehensive urban development plans and strategies by applying urban planning theories, methodologies.	Apply						

СО	PO1	PO2	PO3	PO4	PO5	PO6	P07	PO8	PO9	PO10	PO11	PO12	PSO1	PSO2
CO1	3	-	-	-	-	-	-	-	-	-	-	-	-	-
CO2	3	-	-	-	-	-	-	-	-	-	-	-	-	-
CO3	3	-	-	-	-	-	-	-	3	3	-	-	2	-

High-3; Medium-2;Low-1

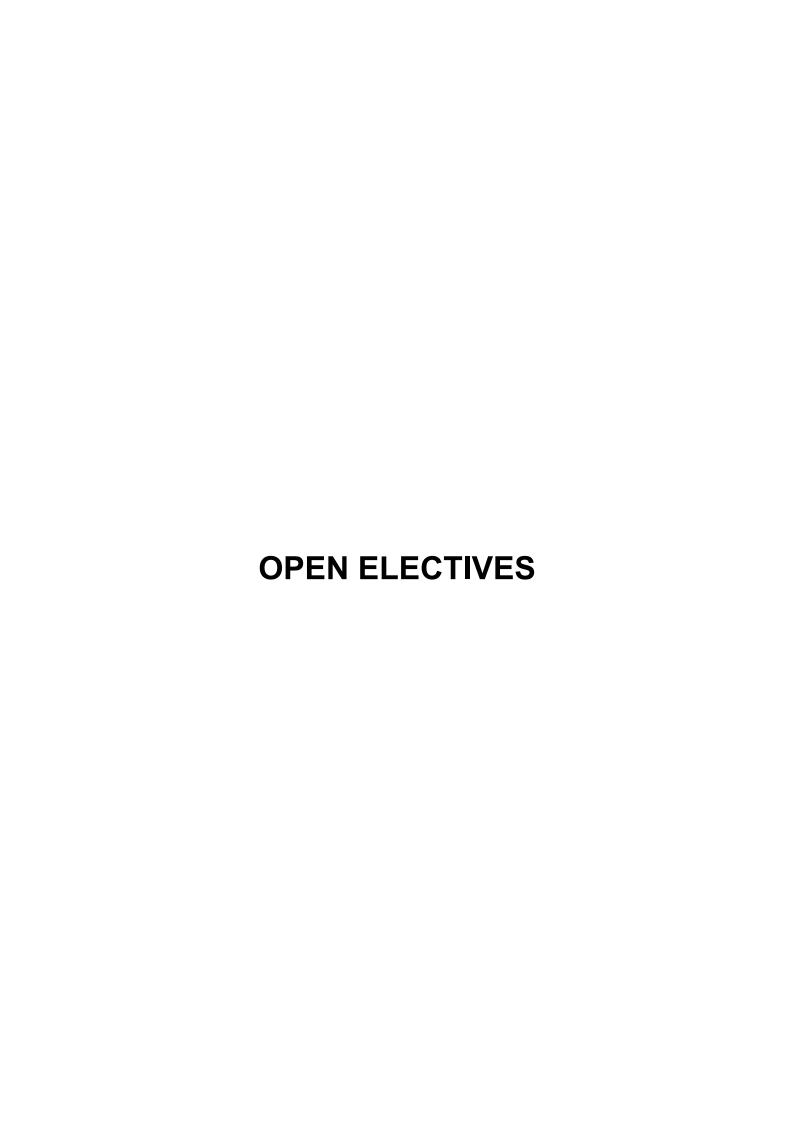
# Text Book(s):

- T1. Goel, S.L Urban Development and Management, Deep and Deep publications, New Delhi 2002
- T2. George Chadwick, A Systems view of planning, Pergamon press, Oxford 1978

# Reference Book(s):

- R1. Tamil Nadu Town and Country Planning Act 1971, and Rules made thereunder, Government of Tamil Nadu, Chennai
- R2. Thooyavan, K.R., Human Settlements A Planning Guide to Beginners, M.A Publications, Chennai, 2005
- R3. Urban & Regional Development Plans Formulation & Implementation(URDPFI) Guidelines, Vol I & II, Jan 2015, Govt of India, Ministry of Urban Development

- 1. https://onlinecourses.nptel.ac.in/noc24\_ar08/
- 2. https://onlinecourses.nptel.ac.in/noc21\_ar12/



Course Code: 23CEO001		Course Title: ENVIRONMENTAL IMPACT ASSESSMENT					
Course Category: Minor		Course Level: Intermediate					
L: T: P (Hours/Week) 3: 0: 0	Credits:3	Total Contact Hours:45	Max Marks:100				

The course is intended to understand the basic concepts involved in the EIA process, apprehend the methods of EIA adopted for various infrastructural projects, know the impacts of infrastructure projects on the environment, and familiarize with environmental impact assessment of infrastructural projects.

MODULE I 22 Hours

#### INTRODUCTION

Impact of development projects under civil engineering on the environment– Environmental impact assessment (EIA) – Environmental impact statement (EIS) – EIA capability and limitations – EIA notifications – EIA consultants

#### **METHODOLOGIES**

Methods of EIA – Strength, weakness and applicability of EIA – Appropriate methodology – Process screening, Baseline studies, Mitigations. Types – Checklists, Matrices, Networks, Cost benefit analysis

# AIR QUALITY, NOISE, ENERGY, WATER QUALITY, VEGETATION AND WILDLIFE IMPACT

Background – typical consideration and factors, Air quality impact of industries, transport systems, human settlements. Effects of noise on people, noise scales and rating methods. Energy impact considerations – Water quality criteria and standards – Impact on flora and fauna – Socio economic impact – Rapid EIA – Environmental audit

MODULE II 23 Hours

#### **ENVIRONMENTAL MANAGEMENT PLAN**

Plan for mitigation of adverse impact on the environment – options for mitigation of impact on water, air and land, flora and fauna – ISO 14001

#### CASE STUDIES

EIA for infrastructural projects – Highways and bridges – stadium – railways – dams – multi– storey buildings – water supply and drainage projects – power plants.

Course Outcomes	Cognitive
At the end of this course, students will be able to:	Level
CO1: Describe the objectives, scope, and limitations of Environmental Impact Assessment.	Apply
<b>CO2:</b> Apply appropriate Environmental Impact Assessment methods and interpret case studies related to infrastructure projects.	Apply
CO3: Assess environmental impacts of infrastructure projects and prepare Environmental Management and Impact Assessment Reports.	Apply

# Textbook(s):

- T1. Peter Morris and Riki Therivel, "Methods of Environmental Impact Assessment", Routledge Publishers, First edition, 1995.
- T2. Y. Anjanayulu, "Environmental impact assessment methodologies", B.S. Publications, Hyderabad, Third edition, 2020.
- T3. S.R. Khandeshwar, N.S. Raman, A.R. Gajbhiye, "Environmental impact assessment", Dreamtech Press, 2019.

# Reference Book(s):

- R1. John G. Rau and David C Hooten (Ed)., "Environmental impact analysis handbook", McGraw–Hill book company, 1990.
- R2. "Environmental assessment source book", Vol. I, II and III. The world bank, Washington, D.C., 1991.
- R3. Judith Petts, "Handbook of environmental impact assessment Vol. I and II", Blackwell science, 1999.

# **Course Articulation Matrix**

СО	PO1	PO2	PO3	PO4	PO5	PO6	P07	PO8	PO9	PO10	PO11	PO12	PSO1	PSO2
CO1	2	-	-	-	-	-	-	-	-	-	-	-	2	-
CO2	2	-	-	-	-	-	-	-	-	-	-	-	2	-
CO3	2	-	-	-	-	-	-	-	2	2	-	-	2	-

High-3; Medium-2; Low-1

Course Code: 23CEO002			Course Title: GEOGRAPHICAL INFORMATION SYSTEM					
Course Category: M	inor		Course Level: Introductory					
L:T:P(Hours/Week) 3:0:0 Credits:3			Total Contact Hours:45	Max Marks:100				

This course aims by introducing spatial data concepts, data models, and data input techniques, students will appreciate spatial analysis tools and explore the integration of GPS and GIS for real-world applications across engineering.

# Module I GIS Concepts, Data Models and Topology

22 Hours

#### Introduction to GIS

GIS definitions – Spatial concepts – Coordinate systems – History and components (Hardware, Software, Data, People, Methods) – Open-source and proprietary software. Types of Data in GIS - Spatial vs. attribute data – Scales and levels of measurement

# **Spatial Data Models**

Database structures – Relational, Object-Oriented – ER diagrams – Conceptual, Logical and Physical models – Raster and Vector models – TIN and GRID

# **Data Input and Topology**

Raster and vector data input – Scanners and digitizers – Georeferencing – Datum, projection and transformation – Topology concepts: adjacency, connectivity, containment – Topological vs. non-topological formats – GPS data formats and integration

# Module II Data Analysis and Applications

23 Hours

## **Data Analysis Tools in GIS**

Vector and raster analysis tools – Network analysis – Digital Elevation Models (DEMs) – 3D data utilization.

## Applications of GIS

Natural resource management – Engineering – Navigation and vehicle tracking – Marketing and business – Real-time case studies

Course Outcomes	Cognitive Level
At the end of this course, students will be able to:	
CO 1: Apply spatial data models and data input techniques for GIS-	Apply
based problem solving	
CO 2: Apply data analysis tools to perform spatial operations and	Apply
interpret GIS applications	
CO 3: Analyze real-world case studies to evaluate GIS applications in	Analyze
various domains	_

СО	PO1	PO2	PO3	PO4	PO5	PO6	PO7	PO8	PO9	PO10	PO11	PO12	PSO1	PSO2
CO1	3	-	-	-	-	-	-	-	-	-	-	-	2	-
CO2	3	-	-	-	-	-	-	-	-	-	-	-	2	-
СОЗ	3	3	-	-	3	2	2	-	-	2		-	2	-

High-3; Medium-2;Low-1

# Text Book(s):

- T1. Ian Heywood, Sarah Cornelius, Steve Carver, Srinivasa Raju, "An Introduction Geographical Information Systems, 4<sup>th</sup> Edition, Pearson Education, 2012
- T2. Introduction to Geographic Information systems Kang tsung chang, 9<sup>th</sup> Edition, 2018, McGraw Hill publications, New Delhi.

# Reference Book(s):

- R1. Lo, C.P., and Albert K.W. Young concepts and Technologies of Geographic Information Systems, 2<sup>nd</sup> Edition, 2017, Prentice hall of India (Pvt) Ltd, New Delhi.
- R2. Principles of Geographical Information, Burrough Peter A., 2015, Oxford University Press.
- R3. Paul Bolstad, GIS Fundamentals: A First Text on Geographic Information Systems, NEW and UPDATED 6<sup>th</sup> Edition, 2019

- 1. https://www.gislounge.com/open-source-gis-applications/
- 2. https://www.arcweb.com/blog/geographic-information-systems-gis-defined
- 3. http://www.fresnostate.edu/csm/ees/documents/facstaff/wang/gis200/lecture-notes/gis/chap11.pdf
- 4. https://geogra.uah.es/patxi/gisweb/GISModule/GIST\_Vector.htm

Course Code: 23CEO003			Course Title: Safety Engineering					
Course Category: M	linor		Course Level: Intermediat	e				
L:T:P(Hours/Week) 3:0:0 Credits:3			Total Contact Hours: 45	Max Marks: 100				

The course is intended to impart knowledge on safety concepts, occupational health and hygiene, fire and explosion control, construction safety standards, and the use of appropriate safety materials in various industrial environments.

Module I 25 Hours

#### INTRODUCTION TO CONCEPTS

Concept of safety - Evolution of modern safety concept— Safety policy - Safety committee - functions for safety - Safety organization: line and staff - budgeting for safety. Techniques - Incident Recall Technique (IRT), disaster control, Job Safety Analysis (JSA), safety survey, safety inspection, safety sampling and safety audit.

#### OCCUPATIONAL HEALTH AND HYGIENE

Physical hazards - Noise, noise exposure regulation, occupational damage, risk factors, and permissible exposure limit - Ionizing radiation, types, effects, monitoring instruments, control programs, control measures - Chemical hazards - Recognition of chemical hazards - dust, fumes, mist, vapour, fog, gases, types, concentration, exposure vs. dose, Methods of control - occupational related diseases, prevention of diseases.

#### **FIRE SAFETY**

Fire chemistry - Dynamics of fire behavior - Toxicity of products of combustion - Building evaluation for fire safety - Structural fire protection in exits and egress - Statutory rules and techniques of firefighting - Indian explosive acts and rules - Techniques of firefighting.

Module II 20 Hours

# **SAFETY IN CONSTRUCTION**

General safety consideration in construction safety - Safety certificate - Safety in erection and closing operation - Safety in typical civil structures: Dams, bridges, water tanks and retaining walls - Critical factors for failure–Regular inspection and monitoring.

# SAFETY IN MATERIAL HANDLING

General safety consideration in material handling - Ropes, Chains, Sling, Hoops, Clamps, Arresting gears - Selection, operation and maintenance of industrial trucks, mobile cranes, and tower crane – Safety checklist for crane operators.

Course Outcomes	Cognitive Level
At the end of this course, students will be able to:	-
<b>CO 1:</b> Apply appropriate safety audit procedures and techniques to identify and manage physical, chemical and fire hazards in industrial operations for ensuring occupational health and hygiene in the workplace.	Apply
<b>CO 2:</b> Apply standard safety practices in the execution of construction activities and in the material handling machineries to ensure a safe working environment.	Apply
<b>CO 3:</b> Prepare a case study report on the safety practices and equipment's used in a local industry.	Apply

СО	PO1	PO2	PO3	PO4	PO5	PO6	PO7	PO8	PO9	PO10	PO11	PO12	PSO1	PSO2
CO1	2													
CO2	2													
CO3									3	3				

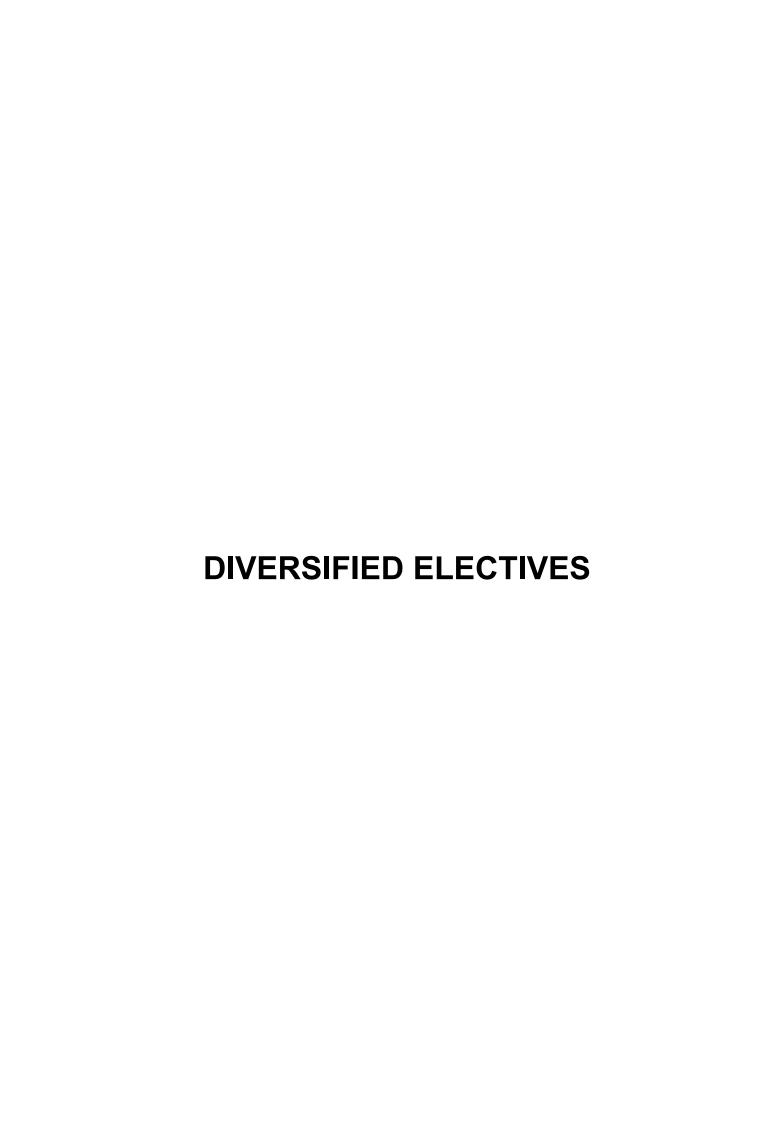
High-3; Medium-2;Low-1

# Text Book(s):

- T1. R.K. Jain, Sunil S. Rao, Industrial Safety, Health and Environment Management Systems, Khanna Publisher, 2022.
- T2. D.S.S.Ganguly, C.S.Changeriya, Safety Engineering, Chetan Publication, 2016

# Reference Book(s):

- R1. Accident Prevention Manual for Industrial Operations (14th Edition), National Safety Council, Chicago, 2015.
- R2. Construction Health and Safety Manual, 2nd Revised Edition, Construction Industry Training Board (CITB), 2024
- R3. S. V. Paul, Safety Management Systems and Documentation Training Programme Handbook, 1st edition, CBS Publishers & Distributors, 2019.



Course Code: 23ME	E007	Course Title: MECHANICAL ENGINEERING DESIGN AND AUTOMATION				
Course Category: M	ajor	Course Level: Higher				
L:T:P(Hours/Week) 2: 0: 2	Credits:3	Total Contact Hours:60	Max Marks:100			

The course is intended to

Apply the need for new product design and development, value engineering principles and techniques, utilize DFx methodologies and develop system models and architecture using MBSE.

#### Module I

# **Product Design Overview and Techniques**

23 Hours

Importance of engineering design - Product life cycle - Design process - Requirement engineering - Conceptual design - Virtual Validation - CAE (FEA & CFD) - Detail Design - Prototyping - Standards - Concurrent Engineering - Technological Forecasting - Market Identification - Systems Engineering - MBD -Human Factors in Design - Industrial Design - Design Techniques: Brainstorming, TRIZ, QFD, Pugh matrix - Creativity and Problem Solving - Industry Case Studies - Hands-on Projects.

# **Material and Manufacturing Process**

Selection of material for mechanical properties- Strength, toughness and fatigue- Material selection for durability, surface wear and Corrosion resistance- Functional relation between materials and processing. Manufacturing Processes - advantages and limitations. Selection of Processes- Process Capabilities - Design Guidelines. Product Design- Manufacturing Perspective - Industry Case Studies - Hands-on Projects.

#### Module II

# Value Engineering and Product Benchmarking

22 Hours

Value Engineering Function- Approach of Function, Evaluation of Function, Determining Function, Classifying Function. Evaluation of costs- Evaluation of Worth, Evaluation of Value, FAST Diagram, Should costing - categories of cost - overhead costs - activity-based costing - methods of developing cost estimates - manufacturing cost -value analysis in costing. Product Benchmarking - Teardown Process- List Design Issues-Form a Bill of Materials - Teardown methods- Measurement - product verification and validation - Industry Case Studies - Hands-on Projects.

#### **Design for Excellence (DFx)**

Importance of DFx - DFx Principles and Methodologies- Design for Manufacturing (DFM) -

Design for Assembly (DFA) - Design for Reliability (DFR) - Design for Safety (DFS) - Design for Sustainability (DFS) - Design for Cost (DFC) - Tools and Techniques - Case Studies and Practical Applications - Hands-on Projects.

# **Introduction of Next Gen Technologies**

Overview of MBSE - SysML - Python - Core Concepts of MBSE: System Models and Architecture, Requirements Engineering, System Design and Analysis, Verification and Validation - General architectural guidelines - Subsystem and component architecture - Parametric Modeling - Generative Design - MBSE Tools - Practical Applications and Case Studies

List of Experiments 15 Hours

- 1. Product dissection experiment on multiple products.
- 2. Develop a coffee machine using MBSE approach.

Course Outcomes	Cognitive
At the end of the course students will able to	Level
CO1:Apply product design techniques, material and manufacturing processes for a system.	Apply
CO2: Apply value engineering, product bench marking and other design for Excellence techniques for a successful product using MBSE approach.	Apply
CO3: Develop and present a seminar on step by step procedure to integrate NPD and MBSE approach on a given product.	Apply

#### Text Book(s):

- T1. Anita Goyal, Karl T Ulrich, Steven D Eppinger, Product Design and Development, 6th Edition, 2019, Tata McGraw-Hill Education.
- T2. Kevin Otto, Kristin Wood, Product Design, Indian Reprint 2018, Pearson Education.
- T3. Bruce Powel Douglass, "Agile Model-Based Systems Engineering Cookbook", Packt Publishing Ltd, UK, 1st edition, 2021.

#### Reference Book(s):.

- R1: Kevin Otto, Kristin Wood, Product Design, Indian Reprint 2018, Pearson Education.
- R2. George E.Dieter, Linda C.Schmidt, Engineering Design, McGraw-Hill International Edition, 4th Edition, 2009.
- R3.John Holt, "Systems Engineering Demystified", Packt Publishing Ltd, UK, 1st edition, 2021.

СО	PO1	PO2	PO3	PO4	PO5	PO6	PO7	PO8	PO9	PO10	PO11	PO12	PSO1	PSO2
CO1	3	-	-	-	-	-	-	-	-	-	-	-	3	-
CO2	3	-	-	-	-	-	-	-	-	-	-	-	3	-
CO3	3	-	-	-	-	-	-	2	2	-	-	-	3	-

High-3; Medium-2; Low-1

Course Code:23MEE0	008	Course Title: PLM for Engineers (Common to all Programmes)					
Course Category: Mir	or	Course Level: Higher					
L:T:P (Hours/Week): 2: 0: 2	Credits: 3	Total Contact Hours: 60 Max Marks:100					

The course is intended to apply Product Lifecycle Management (PLM) fundamentals and principles to develop strategies, manage product lifecycles, optimize engineering processes, configure Bills of Materials, and leverage digital manufacturing environments for practical applications and customer-centric use cases.

Module I 22 Hours

# **Business Strategy in the PLM**

Definition, PLM Lifecycle Model, Threads of PLM, Need for PLM, Opportunities and Benefits of PLM, Components and Phases of PLM, PLM feasibility Study, PLM Visioning, Strategy, Impact of strategy, Implementing a PLM strategy, PLM Initiatives to Support Corporate Objectives, Infrastructure Assessment.

# **Business Processes in the PLM and Product Development Concepts**

Characteristics of PLM, Environment Driving PLM, PLM Elements, Drivers of PLM, Conceptualization, Design, Development, Validation, Production, Support of PLM. Engineering Vaulting, Product Reuse, Smart Parts, Engineering Change Management, Workflow Management.

Bill of Materials (E-BOM, M-BOM, S-BOM) and Process Consistency, Product Structure, Configuring BOM

Module II 23 Hours

# **Digital Mock Up and Validation**

Simulation Process Management, Variant Management, Digital Mock-Up and Prototype Development, Design for Environment, Virtual Testing and Validation, Marketing Collateral

# Digital Manufacturing in the PLM

Digital Manufacturing, Benefits of Digital Manufacturing, Manufacturing the First-One, Ramp Up, Virtual Learning Curve, Manufacturing the Rest, Production Planning.

#### Customer Use Cases of the PLM

Impact and Challenges faced while implementing a successful PLM strategy -Rolls Royce, Nissan Motor, Sunseeker International , Xtrac ,kesslers international and monier and weatherford international.

List of Exercises: 15 Hours

1. Demonstrate the 2-Tier & 4-Tier Architectures and Basic Team center applications like Organization, Project, and Schedule Manager.

- 2. Create CAD and Non-CAD datasets (MS Office, Notepad, etc.) by using explicit and implicit Check-In and Check-Out to create multiple iterations
- 3. Create the access control (Read, Write, and Delete) for the given dataset and block the access rights to other group members belongs to the same department. Also Perform the Impact Analysis (Where Used and Where Referenced) of a given dataset which is used in multiple assemblies.
- 4. Create the Product Structure in Structure Manager with 5 components assembled in first
  - level and 3 components Assembled in second, third and fourth level with the subassemblies and export the assembly in local drive. Also, demonstrate the Variant Management.
- Export the CAD dataset as a JT file and perform the various visualization tasks like Measurements, Sectioning, PMI, and Mark-up using JT2GO application

Course Outcomes	Cognitive
At the end of the course students will able to	Level
CO1: Apply the fundamentals of PLM principles to develop a PLM strategy for a system.	Apply
CO2: Apply PLM principles to manage product lifecycles, optimize engineering processes, and configure Bill of Materials with consistent workflows	Apply
CO3: Apply the Digital Manufacturing environment using PLM for use cases.	Apply
CO4: Develop and present a report individually by applying various modules of PLM software for an engineering project.	Apply

# **Course Articulation Matrix**

СО	PO1	PO2	PO3	PO4	PO5	PO6	PO7	PO8	PO9	PO10	PO11	PO12	PSO1	PSO2
CO1	-	-	3	-	-	-	-	-	-	-	-	-	-	-
CO2	3	-	-	-	-	-	-	-	-	-	1	-	-	-
CO3	3	-	-	-	-	-	-	-	-	-	-	-	-	-
CO4	-	-	3	-	-	-	-		1	1	-	-	-	-

High-3; Medium-2; Low-1

# Text Book(s):

- T1. John Stark, "Product Lifecycle Management: Volume 1: 21st Century Paradigm for Product Realisation", Springer International Publishing Switzerland, 4<sup>th</sup> Edition, 2020.
- T2. Grieves Michael, "Product Lifecycle Management- Driving the Next Generation of Lean Thinking", McGraw-Hill, 2010.
- T3. Wang, Lihui; Nee, Andrew Y.C. (Eds.) Collaborative Design and Planning for Digital Manufacturing, Springer, 2009.

# . Reference(s):

- R1. Elangovan, U., "Product Lifecycle Management (PLM)". Boca Raton, CRC Press, 2020.
- R2. Fabio Giudice, Guido La Rosa, Product Design for the environment-A life cycle approach, Taylor & Francis 2006.
- R3. Antti Saaksvuori, "Product Life Cycle Management" Anselmi Immonen, Springer, 3<sup>rd</sup> Edition, 2008.

Course Code: 23ITE	047	Course Title: Intellectual Property Rights				
Course Code. 2311E	047	(Common to all B.E/B.Tech Programmes)				
Course Category: M	inor	Course Level: Higher				
L:T:P(Hours/Week)	Credits: 3	Total Contact Hours: 45	Max Marks: 100			
3: 0: 0	Credits. 3	Total Contact Hours. 45	Wax Warks. 100			

The course is intended to learn the fundamental concepts of Intellectual Property Law, including patent classifications, trademark strategies, and copyright protections.

Module I 22 Hours

**Intellectual Property: An Introduction**: Intellectual Property Law: Patent Law-Copyright Law-Trademark Law- Trade secret Law-Right of Publicity-Paralegal tasks in Intellectual Property Law-Ethical obligations of the paralegal in Intellectual Property Law-Trade secrets: Protectible as a trade secret-Maintaining trade secrets-Protecting an Idea.

Patents: Rights and Limitations: Sources of patent law-Subject matter of Patents: Utility Patents-Plant Patents-Design Patents-Design Patents and copyright-Design Patents and trademarks-Computer Software, Business methods and Patent Protection-Rights under Patent Law-Patent Requirements-Limitations on Patent Rights-Patent Ownership.

Module II 23 Hours

Patents: Research, Applications, Disputes, and International Considerations:

Patent Search Process-Patent Application Process-Patent Infringement-Patent

Litigation, International Patent laws.

**Principles of Trademark:** Trademarks and Unfair Competition-Acquiring Trademark Rights-Types of Marks, Strong Marks Versus Weak Marks-Selecting and Evaluating a Trademark-International Trademark Laws.

**Principles of Copyrights:** Sources of Copyright Law- The Eight Categories of Works of Authorship-Derivative Works and Compilations- Rights and Limitations: Grant of Exclusive Rights—Copyrights Ownership- International Copyright Laws.

Course Outcomes	Cognitive
At the end of this course, students will be able to:	Level
<b>CO1:</b> Apply the fundamental concepts of Intellectual Property Law to realworld scenarios.	Apply
CO2: Demonstrate an understanding of the Rights and Limitations of various patents through practical examples.	Apply
CO3: Analyze the process of patent searching and application filing to assess its effectiveness in protecting intellectual property.	Analyze
<b>CO4:</b> Examine the principles of trademark and copyright to differentiate their roles and implications in intellectual property law.	Analyze

СО	PO1	PO2	PO3	PO4	PO5	PO6	PO7	PO8	PO9	PO10	PO11	PO12	PSO1	PSO2
CO1	3	-	-	-	-	-	-	-	-	-	-	-	-	2
CO2	-	-	-	2	-	-	-	-	-	-	-	-	-	-
CO3	-	3	-	-	2	-	-	-	-	2	-	-	2	-
CO4	-	2	-	-	3	-	-	3	2	-	-	-	-	-

High-3; Medium-2; Low-1

# Text Book(s):

T1. Richard Stim, "Intellectual Property: Copyrights, Trademark and Patents", Cengage learning, 2<sup>nd</sup> edition 2012.

# Reference Book(s):

- R1. Deborah E. Bouchoux, "Intellectual Property: The Law of Trademarks, Copyrights, Patents and Trade Secrets", Cengage Learning, 3<sup>rd</sup> Edition, 2013.
- R2. Prabuddha Ganguli,"Intellectual Property Rights: Unleashing the Knowledge Economy", McGraw Hill Education, 2017.
- R3. David Llewelyn, Tanya Frances Aplin, "Intellectual Property Patents, Copyrights, Trademarks & Allied Rights", Sweet & Maxwell, 2023.
- R4. William F. Patry ,"Principles of Intellectual Property: Patents, Trademarks, and Copyrights", Wolters Kluwer, 2023.

## Web References:

1. https://ipindia.gov.in/writereaddata/Portal/ev/sectionsindex.html

Course Code: 23AU	E050	Course Title: ENTREPRENEURSHIP DEVELOPMENT					
Course Category: M	linor	Course Level: Higher					
L:T:P(Hours/Week) 3: 0: 0	Credits: 3	Total Contact Hours: 45 Max Marks:100					

The course is intended to develop entrepreneurial mindset and skills by identifying and validating problems through human-centered design, analyzing markets and customers to create value propositions and MVPs, exploring business models with financial and feasibility analysis, and preparing investible pitch decks to attract stakeholders.

Module I 22 Hours

# **Entrepreneurial Mindset**

Introduction to Entrepreneurship: Definition – Types of Entrepreneurs – Emerging Economics – Developing and Understanding an Entrepreneurial Mindset – Importance of Technology Entrepreneurship – Benefits to the Society.

# **Opportunities**

Problems and Opportunities – Ideas and Opportunities – Identifying problems in society – Creation of opportunities – Exploring Market Types – Estimating the Market Size, - Knowing the Customer and Consumer - Customer Segmentation - Identifying niche markets – Customer discovery and validation; Market research techniques, tools for validation of ideas and opportunities

Activity Session: Identify emerging sectors / potential opportunities in existing markets - Customer Interviews: Conduct preliminary interviews with potential customers for Opportunity Validation - Analyse feedback to refine the opportunity.

# **Prototyping & Iteration**

Prototyping – Importance in entrepreneurial process – Types of Prototypes - Different methods – Tools & Techniques. Hands-on sessions on prototyping tools (3D printing, electronics, software), Develop a prototype based on identified opportunities; Receive feedback and iterate on the prototypes.

Module II 23 Hours

# **Business models & pitching**

Business Model and Types - Lean Approach - 9 block Lean Canvas Model - Riskiest assumptions to Business Models - Using Business Model Canvas as a Tool - Pitching Techniques: Importance of pitching - Types of pitches - crafting a compelling pitch - pitch presentation skills - using storytelling to gain investor/customer attention.

Activity Session: Develop a business model canvas for the prototype; present and receive feedback from peers and mentors - Prepare and practice pitching the business ideas-Participate in a Pitching Competition and present to a panel of judges - receive & reflect feedback

# **Entrepreneurial Ecosystem**

Understanding the Entrepreneurial Ecosystem – Components: Angels, Venture Capitalists, Maker Spaces, Incubators, Accelerators, Investors. Financing models – equity, debt, crowdfunding, etc, Support from the government and corporates. Navigating Ecosystem Support: Searching & Identifying the Right Ecosystem Partner – Leveraging the Ecosystem - Building the right stakeholder network

Activity Session: Arrangement of Guest Speaker Sessions by successful entrepreneurs and entrepreneurial ecosystem leaders (incubation managers; angels; etc), Visit one or two

Course Outcomes	Cognitive Level
At the end of this course, students will be able to:	
CO1: Apply entrepreneurial mindset principles to identify societal problems and transform them into viable business opportunities.	Apply
CO2: Develop prototypes using suitable tools and techniques for the validated	Apply
opportunities through iterative processes.	
CO3: Demonstrate a Business Model Canvas using the Lean approach and	Apply
pitch the startup idea effectively using storytelling and presentation skills.	
CO4: Analyze customer segments, market size, and niche markets to validate	Analyze
entrepreneurial opportunities through market research and customer interviews.	
CO5: Evaluate the role and components of the entrepreneurial ecosystem to	Analyze
identify and engage the right ecosystem partners and funding models for startup	
success.	

со	PO1	PO2	PO3	PO4	PO5	PO6	PO7	PO8	PO9	PO10	PO11	PO12	PSO1	PSO2
CO1	3	-	-	-	-	1	-	-	-	-	-	-	-	-
CO2	-	-	3	-	1	-	-	-	-	=	-	-	2	-
CO3	-	-	3	-	-	-	-	-	1	1	-	-	2	-
CO4	-	3	-	-	-	-	-	-	-	-	-	-	-	-
CO5	-	-		2	-	-			=	-	1	1	2	-

High-3; Medium-2; Low-1

# Reference Book(s):

- Robert D. Hisrich, Michael P. Peters, Dean A. Shepherd, Sabyasachi Sinha Entrepreneurship, McGrawHill, 11<sup>th</sup> Edition,2020.
- 2. Ries, E. The Lean Startup: How Today's Entrepreneurs Use Continuous Innovation to Create Radically Successful Businesses. Crown Business, 2011.
- 3. Blank, S. G., & Dorf, B. The Startup Owner's Manual: The Step-by-Step Guide for Building a Great Company. K&S Ranch.2012.
- 4. Roy, R. Indian Entrepreneurship: Theory and Practice. New Delhi: Oxford University Press, 2017.
- 5. Osterwalder, A., & Pigneur, Y. Business Model Generation: A Handbook for Visionaries, Game Changers, and Challengers. John Wiley & Sons, 2010.

Course Code: 23SCE050		Course Title: CYBER SECURITY				
Course Category: Minor		Course Level: Introductory				
L:T:P (Hours/Week) 3: 0: 0	Credits:3	Total Contact Hours:45	Max Marks:100			

**Course Objectives:** To provide foundational knowledge of cyberspace, cyber laws, and digital security practices to identify, prevent, and respond to cyber threats.

Module I 22 Hours

**Introduction to Cyber Security:** Defining Cyberspace - Overview of Computer and Webtechnology - Architecture of cyberspace, Internet, World wide web, Advent of internet, Internet infrastructure for data transfer and governance, Internet society, Regulation of cyberspace, Concept of cyber security, Issues and challenges of cyber security.

**Cyber-crime and Cyber law:** Classification of cyber-crimes - cyber-crime targeting computers and mobiles, cyber-crime against women and children, financial frauds, social engineering attacks, malware and ransomware attacks, zero day and zero click attacks, Cybercriminals modus-operandi , Reporting of cyber-crimes, Remedial and mitigation measures, Legal perspective of cyber-crime, IT Act 2000 and its amendments, Cyber-crime and offences, Organizations dealing with Cyber-crime and Cyber security in India, Case studies

Module II 23 Hours

**Social media and Security:** Introduction to Social networks, Social media – Types, platforms, monitoring, Hashtag, Viral content, marketing, Challenges, opportunities and pitfalls in online social network, Security issues related to social media, Flagging and reporting of inappropriate content, Laws regarding posting of inappropriate content, Best practices for the use of Social media, Case studies.

**E-Commerce and Digital Payments:** E- Commerce - Definition, Components, Security, Threats, Best practices - Digital payments - Components, stake holders, Modes of digital payments - Banking Cards, Unified Payment Interface (UPI), e-Wallets, Unstructured Supplementary Service Data (USSD), Aadhar enabled payments, Digital payments related common frauds and preventive measures. RBI guidelines on digital payments and customer protection in unauthorised banking transactions. Relevant provisions of Payment Settlement Act,2007.

**Digital Devices Security, Tools and Technologies for Cyber Security:** End Point device and Mobile phone security, Password policy, Security patch management, Data backup, Downloading and management of third party software, Device security policy, Cyber Security best practices, Significance of host firewall and Ant-virus, Management of host firewall and Antivirus, Wi-Fi security, Configuration of basic security policy and permissions

# **Case studies and Assignments:**

- 1. Prepare checklist for following scenarios:
- a) Reporting cybercrime at Cybercrime Police Station.
- b) Reporting cybercrime online.
- c) Using popular social media platforms.
- d) Secure net banking.
- 2. Demonstrate the following:
- a) Reporting phishing emails, email phishing attack and preventive measures.
- b) Reporting and redressal mechanism for violations and misuse of Social media platforms.
- 3. Manage the following activities:
- a) Privacy and security settings for popular Social media platforms, Mobile Walletsand UPIs.
- b) Application permissions in mobile phone.
- 4. Perform the following activities:
- a) Setting, configuring and managing three password policy in the computer(BIOS, Administrator and Standard User).
- b) Setting and configuring two factor authentication in the Mobile phone.
- 5. Demonstrate the following:
- a) Security patch management and updates in computer and mobiles.
- b) Wi-Fi security management in computer and mobile.
- 6. Install and configure computer Anti-virus & Computer Host Firewall.

Course Outcomes						
At the end of this course, students will be able to:						
CO1: Design appropriate checklists and procedures for secure cyber practices and effective response to cybercrime incidents across various platforms.	Apply					
CO2: Illustrate the functioning of cyberspace infrastructure and demonstrate how regulatory frameworks address cyber threats.	Apply					
CO3: Analyze privacy and security configurations in social media platforms and digital applications to identify potential risks and propose suitable mitigation strategies.	Analyze					
CO4: Apply evolving cybersecurity tools and device protection practices through continuous learning to address emerging digital security challenges.	Apply					

СО	PO1	PO2	PO3	PO4	PO5	PO6	P07	PO8	PO9	PO10	PO11	PO12
CO1	-	-	3	-	-	2	-	-	2	2	-	-
CO2	3	-	-	-	-	-	-	-	-	-	-	-
CO3	-	2	-	-	2	-	-	1	2	2	-	-
CO4	3	-	-	-	2	-	-	-	-	-	-	2

High-3; Medium-2; Low-1

# Text Book(s):

- 1. Cyber Crime Impact in the New Millennium, R. C Mishra. Auther Press. 2010.
- 2. Cyber Security Understanding Cyber Crimes, Computer Forensics and Legal Perspectives by Sumit Belapure and Nina Godbole, 1<sup>st</sup> Edition, Wiley India Pvt. Ltd, 2011.
- 3. Security in the Digital Age: Social Media Security Threats and Vulnerabilities by Henry A. Oliver, Create Space Independent Publishing Platform, PearsonEducation, 2001.

# Reference Book(s):

- R1. Network Security Bible, Eric Cole, Ronald Krutz, James W. Conley, 2<sup>nd</sup> Edition, Wiley India Pvt. Ltd, 2001
- R2. Security Fundamentals of Network by E. Maiwald, McGraw Hill ,2014
- R3. Cyber Laws: Intellectual Property & E-Commerce Security by Kumar K, Dominant Publishers, 2011.

- 1. https://unacademy.com/content/upsc/study-material/science-and-technology/initiatives-taken-by-indian-government-for-cyber-security/
- 2. https://cybercrime.gov.in/
- 3. https://www.meity.gov.in/cyber-security-division
- 4. https://intellipaat.com/blog/what-is-cyber-security/

Course Code: 23AUE051 Course Title: DESIGN THINKING AND INNOVATION								
Course Category: Major		Course Level: Intermediate						
L:T:P: 3: 0: 0	Credits:3	Total Contact Hours:45	Max Marks:100					

The course is intended to equip learners with practical skills in design thinking, empathy, prototyping, testing, and implementation for user-centered innovation and effective product development.

Module I (17+ 6 hrs)

Introduction- Importance of Design Thinking, Human Centered Design, Six-Step Design Thinking Process-Framework for Innovation-DT-a nonlinear process.

Empathy-importance of empathy in design thinking- empathy vs sympathy- steps of empathize-understanding customer needs-empathy methods and tools-empathy map-5W 1H framework-empathize in UX/UI Design-users Interview

Module II (18+4 hrs)

Prototype: Introduction to Proof of concept-MVP-Prototype and its types-prototype methodology- innovation and its types-Tools for prototyping: concept sketching/CAD/3D Printing.

Testing: Importance of testing in product development-design validation-market analysis: TAM-SAM-SOM-EVG.

Implementation - redesign of solution and iterative process.

#### List of activities

### **Core Stream**

# **Empathy**

- 1. What challenges does the user face daily commuting to work place?
- 2. What are the user's biggest frustrations when interacting with vehicle maintenance engineer?
- 3. Understand the user for building old age home.

## **Define**

- 1. A construction site supervisor needs better real-time communication tools because delayed updates cause safety risks. (Provide the empathy data)
- 2. "Drivers get confused by inconsistent road signs," create: "How might we improve road sign clarity to reduce driver confusion?"
- 3. A daily commuter needs a safer way to cross busy intersections because current pedestrian signals are confusing and slow. (Provide the empathy data)

#### Ideate

- 1. Develop a creativity safer vehicle dashboard design
- 2. Develop an improved road drainage system
- 3. Design an innovative solution to reduce urban flooding caused by heavy rains.
- 4. Design a Hybrid engine designs incorporating solar panels on the car roof.

# **Prototype**

Prototype development (both low fidelity and high fidelity) on any real world problem

## IT and Circuit Stream:

# **Activity 1:**

Students role-play as designers and users- create an empathy map with 4 quadrants: Says, Thinks, Does, Feels

Circuit Stream- Empathy Interview and Persona Creation

Define- development of problem Statement-Elements of a Good Problem Statement-Tools: Point-of-View (POV) Statements-How Might We (HMW) Questions-User Personas.

Ideation in Design Thinking-Importance of Ideation-Metrics of ideation -tools: Brainstorming-Mind Mapping-SWOT.

# **Activity 2:**

IT Stream- SWOT analysis on software project idea.

Circuit Stream -Idea Pitch Canvas using Brainstorming + Mind Mapping Convert ideas into quick prototypes and validate through early testing.

# **Activity 3:**

IT Stream -Build a simple algorithm to test feasibility- TAM-SAM-SOM market analysis chart

Circuit Stream -MVP Canvas and Concept Sketching

# Circuit Stream -Iterative Redesign and Peer Testing Sprint

Course Outcomes							
At the end of this course, students will be able to:							
CO1: Apply design thinking tools like empathy mapping, problem definition, and ideation to create user-centered innovative solutions.							
CO2: Apply prototyping, innovation, testing, and iterative redesign techniques in product development and market analysis	Apply						
CO3: Apply design thinking to develop, prototype, and validate innovative engineering solutions in capstone projects for real-world applications.	Apply						

# **Course Articulation Matrix**

СО	PO1	PO2	PO3	PO4	PO5	PO6	PO7	PO8	PO9	PO10	PO11	PO12	PSO1	PSO2
CO1	2	1	-	-	-	-	-	-	-	-	-	-	-	-
CO2	2	1	-	-	-	-	-	-	-	-	-	-	-	-
CO3	2	-	-	-	2			2	2	2	2	-	-	-

High-3; Medium-2; Low-1

# Text Book(s):

- T1. Sabell Osann, Lena Mayer, Inga Wiele, The Design Thinking Quick Start Guide: A 6-Step Process for Generating and Implementing Creative Solutions, Wiley, 2020.
- T2. Christian Müller-Roterberg, Handbook of Design Thinking, Kindle Direct Publishing, 2018.

# Reference Book(s):

- R1. Teun den Dekker, Design Thinking, Taylor & Francis, International edition, 2020.
- R2. Kaushik Kumar, Divya Zindani, J.Paulo Davim, Design Thinking to Digital Thinking, Springer, 2019.
- R3. S. Balaram, Thinking Design, SAGE Publications, 2011.